




Aparatos sanitarios y complementos



Designed by Christophe Pillet

Aesthetic touches to bathrooms.

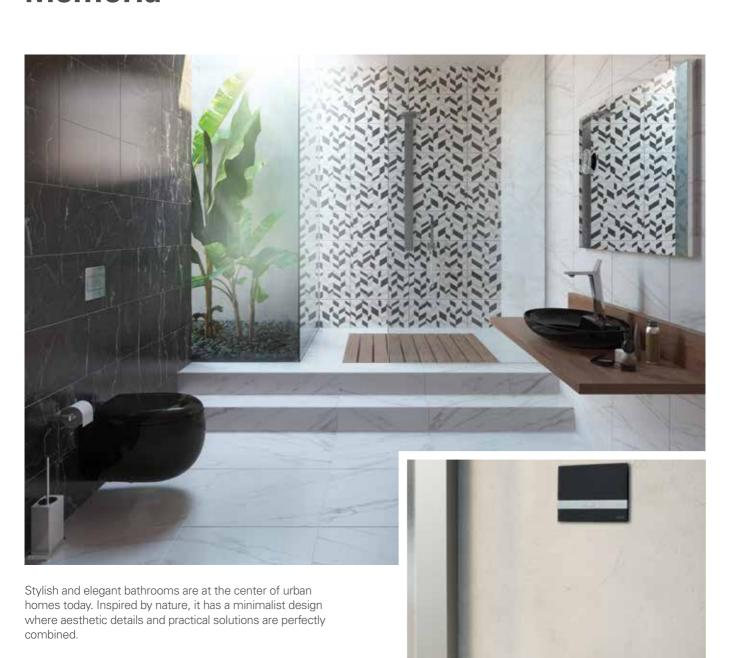
Memoria washbasins introduce a whole new look in the bathroom with their sharply delineated outlines, exquisitely slender forms, and smooth and glossy surfaces.







Rectangular, oval and round washbasins available in four color choices perfectly complete the bathroom furniture.





Available in a variety of different shapes and sizes, the Memoria infinit washbasin adds a timeless design to the bathrooms, bringing together the modesty of modernism and the allure of design.

Stunning washbasin and WC pan designs in a variety of colors available with polished or matte glazing are among the pieces that add distinction to Memoria Black.

- A range of colors available with polished or matte glazing.
- Faucet islands in the basins increasing wet space functionality.
- Comfortably wide and ergonomic washbasins and Rim-ex WC pans.



Round washbasin Matte black, 50 cm



Round washbasin Matte taupe, 50 cm



Round washbasin Matte white, 50 cm



Round washbasin White, 50 cm



Oval washbasin Matte black, 75 cm



Oval washbasin Matte taupe, 75 cm



Oval washbasin Matte white, 75 cm



Oval washbasin White, 75 cm



Rectangular washbasin Matte black, 85 cm



Rectangular washbasin Matte taupe, 85 cm



Rectangular washbasin Matte white, 85 cm



Rectangular washbasin White, 85 cm



Memoria Rim-ex wall-hung WC pan, Matte black



Memoria Rim-ex wall-hung WC pan, Matte taupe



Memoria Rim-ex wall-hung WC pan, Matte white



Memoria Rim-ex wall-hung WC pan, White



Product code	Description
	Round bowl, 50 cm One tap hole, no overflow hole
5880B403-0041	White
5880B401-0041	Matte white
5880B483-0041	Matte black
5880B420-0041	Matte taupe
	Ceramic covered waste set is included. Trap must be ordered seperately.
	Oval bowl, 75 cm One tap hole, no overflow hole
5881B403-0041	White
5881B401-0041	Matte white
5881B483-0041	Matte black
5881B420-0041	Matte taupe
	Ceramic covered waste set is included. Trap must be ordered seperately.
	Rectangular bowl, 82 cm One tap hole, no overflow hole
5882B403-0041	White
5882B401-0041	Matte white
5882B483-0041	Matte black
5882B420-0041	Matte taupe
	Ceramic covered waste set is included. Trap must be ordered seperately.

^{• 10} years warranty is offered only for ceramic sanitary ware products. • For the prices, please see our price book.



Product code	Description
	Vanity basin, 120 cm
5710B003-0016	No tap hole, no overflow hole
5710B003-0294	One tap hole (right), no overflow hole
5710B003-0052	One tap hole (left), no overflow hole
	Ceramic covered waste set is included. Trap must be ordered seperately. Built-in faucet 90 90 90 90 90 90 90 90 90 90 90 90 90
	Vanity basin, 150 cm
5711B003-0016	No tap hole, no overflow hole
5711B003-0294	One tap hole (right), no overflow hole
5711B003-0052	One tap hole (left), no overflow hole
	Ceramic covered waste set is included. Trap must be ordered seperately. Buil-in faucet

^{• 10} years warranty is offered only for ceramic sanitary ware products. • For the prices, please see our price book.



Product code	Description
	Rim-ex wall-hung WC pan, 54 cm
5885B403-0075	White
5885B401-0075	Matte white
5885B483-0075	Matte black
5885B420-0075	Matte taupe
	Additional pipe may be required as to wall thickness.
	WC seat Duroplast, soft-closing, detachable metal hinge, top fixing, quick release option is available
106-003-009	White
106-001-009	Matte white
106-083-009	Matte black
106-020-009	Matte taupe
	409 269 269 59 418

^{• 10} years warranty is offered only for ceramic sanitary ware products. • 2 years warranty is offered for WC seat, bidet/urinal lids. • "R" indicates the quick release system (example code: XX-XXXRXXX). • For the prices, please see our price book.

İstanbul

Designed by Ross Lovegrove

Excellent combination of fluent forms and fine lines.

Ross Lovegrove has created a new bathroom for the Istanbul series with a sophisticated approach inspired by nature. The bathroom's outstanding combination of fluent and sculptural forms with fine lines testifies to VitrA's mastership of production technology as well as Lovegrove's unique approach to technology and materials.






With their innovative forms and alluring lines, the ceramic units and auxiliaries of this new bathroom suite further enhances the fabulous ambiance of the series and creates a whole new user experience.



Elegant pieces achieve an impressive harmony with the fine lines of the Istanbul series. New generation washbasins with metal pedestal and countertop options feature minimalist, yet striking, details. Moreover, the compact form and unique design of the new generation urinal adds pure stylishness to the series, especially with their concealed installation option.

İstanbul







Istanbul by Covegrove

Product code Description 4251B4XX-0016 Washbasin, 60 cm With integrated pedestal Without tap hole, without overflow hole. Ceramic covered waste set and A45118EXP trap is included. 625 ±0.00 ±0.00 4522B4XX-0016 Round bowl, 50 cm Without tap hole, without overflow hole. Ceramic covered waste set and A45118EXP trap is included. 4520B4XX-0016 Square bowl, 54 cm Without tap hole, without overflow hole. Ceramic covered waste set and A45118EXP trap is included. ±0.00 4280B4XX-0016 Countertop basin, 60 cm Without tap hole, without overflow hole. Ceramic covered waste set and A45118EXP trap is included. ±0.00

- "XXX" indicates the color. Sanitary ware products in this page are available in 003 White, 070 Black colors.
 10 years warranty is offered only for ceramic sanitary ware products. For the prices, please see our price book.



Istanbul by Covescove

	-ovegrove.
Product code	Description
4446B4XX-0016	Oval bowl, 85 cm
	Without tap hole, without overflow hole.
	Ceramic covered waste set and A45118EXP trap is included.
	01 9 9 9 9 9 9 9 9 9 9 9 9 9 9 9 9 9 9 9
	Washbasin, 60 cm
4004B4VV 0044	With integrated pedestal
4261B4XX-0041	One tap hole, without overflow hole
4261B4XX-0871	3 tap holes, without overflow hole Ceramic covered waste set and A45118EXP trap is included.
	325 \$\frac{175}{\pi}\$ \\ \frac{175}{\pi}\$ \\ \frac{175}{\pi}\$ \\ \frac{1}{\pi}\$ \\
NEW	Vanity basin, 100 cm
4519B4XX-0016	Without tap hole, without overflow hole
4519B4XX-0052	One tap hole, without overflow hole
4519B4XX-1596	Two tap holes, without overflow hole
4519B4XX-6140	Without tap hole, without overflow hole, with metallic leg
4519B4XX-6141	One tap hole, without overflow hole, with metallic leg
4519B4XX-6142	Two tap holes, without overflow hole, with metallic leg
	Ceramic covered waste set included. Trap must be ordered seperately.
	To be launched on 1st of September, 2017

- "XXX" indicates the color. Sanitary ware products in this page are available in 003 White, 070 Black colors.
 10 years warranty is offered only for ceramic sanitary ware products. For the prices, please see our price book.

Istanbul by Lovegrove.

istalloul by C	
Product code	/ Description
	Countertop basin, 60 cm
4279B4XX-0041	One tap hole, without overflow hole
4279B4XX-0871	3 tap holes, without overflow hole
	Ceramic covered waste set and A45118EXP trap is included.
	Oval bowl, 85 cm
4447B4XX-0041	One tap hole, without overflow hole
4447B403-0871	3 tap holes, without overflow hole Ceramic covered waste set and A45118EXP trap is included.
	\$\frac{\psi}{20}\$ \\ \frac{\psi}{20}\$ \\ \frac
4254B4XX-0075	Wall-hung WC pan, 52 cm
	To be discontinued by the 1st of September, 2017
	230 230 200 200 200 200 200 200
4518B4XX-0075 NEW	Rim-ex wall-hung WC pan, 52 cm
	To be launched on 1st of September, 2017

- "XXX" indicates the color. Sanitary ware products in this page are available in 003 White, 070 Black colors.
 10 years warranty is offered only for ceramic sanitary ware products. 2 years warranty is offered for WC seat, bidet/urinal lids. For the prices, please see our price book.



Istanbul by /

Istanbul by C	-ovegrove.
Product code	/ Description
4256B4XX-0848	Wall-hung bidet, 52 cm Without tap hole, without side holes, with sprinkler holes
	Ceramic covered waste set and trap is included. 424032 or 780-5820 in-wall bidet carrier should be ordered separately. Should be used with bidet lid, 67 bidet lid should be ordered separately. Can only be used with A41818EXP bidet mixer. Hot and cold water is mixed within the bidet mixer body. Water comes out from the spout which is mounted inside the bidet.
	To be discontinued by the 1st of September, 2017
	\$\frac{400}{112}\$ \$\frac{400}{112}\$ \$\frac{250}{15}\$ \$\frac{50}{15}\$ \$50
4516B4XX-1599 NEW	Wall-hung bidet, 52 cm
1	To be launched on 1st of September, 2017
Č	
NEW	Urinal
4517B0XX-5300	Urinal with integrated flushing mechanism, battery operated
4517B0XX-5301	Urinal with integrated flushing mechanism, mains supply
	To be launched on 1st of September, 2017
	500 500 500 500 500 500 500 500
NEW	WC seat
166-0XX-009	Duroplast (available only in 003 White and 070 Black colors) LED lighting feature Soft-closing and detachable hinge, LED on WC seat for interior lighting, activated by movement sensor.
166-0XX-109	Duroplast No LED lighting feature. Soft-closing and detachable hinge, no LED on WC seat
	To be launched on 1st of September, 2017
	400 -240 -240 -240 -240

- "XXX" indicates the color. Sanitary ware products in this page are available in 003 White, 070 Black colors.
 10 years warranty is offered only for ceramic sanitary ware products. 2 years warranty is offered for WC seat, bidet/urinal lids. For the prices, please see our price book.



Istanbul by Covegrove.

Product code	Description
	WC seat
66-0XX-009	Duroplast (available only in 003 White and 070 Black colors) LED lighting feature Soft-closing and detachable hinge, LED on WC seat for interior lighting, activated by movement sensor.
66-0XX-109	Duroplast No LED lighting feature. Soft-closing and detachable hinge, no LED on WC seat
	To be discontinued by the 1st of September, 2017
	414 281 887
	Bidet lid Duroplast (available only in 003 White and 070 Black colors)
67-0XX-009	LED lighting feature Soft-closing and detachable hinge, LED on bidet lid for interior lighting, activated by movement sensor.
67-0XX-009	LED lighting feature Soft-closing and detachable hinge, LED on bidet lid for interior lighting, activated by movement sensor.
	To be discontinued by the 1st of September, 2017
	Adaptor 722-0003 or 722-0013 should be ordered for activating LED lighting of WC seat and/or bidet lid.
722-0003	Chrome
722-0013	Gold plated
	148

[&]quot;XXX" indicates the color.
Sanitary ware products in this page are available in 003 White, 070 Black colors.
10 years warranty is offered only for ceramic sanitary ware products.
2 years warranty is offered for WC seat, bidet/urinal lids.
For the prices, please see our price book.




WC seats and bidet lid colors

		003 White	070 Black
WC seat	66-XXX-X09	•	•
WC seat	166-XXX-X09	•	•
Bidet lid	67-XXX-X09	•	•

Frame

Washbasin units and mirrors with LED lighting create elegant atmosphere in bathrooms. WC Pan with photocell-controlled bidet function provides a touch-free and comfortable hygiene experience.



NEW



Frame

Modern reflection of natural forms.

The innovative and modern design of Frame gives a new look to washbasin collections. Frame countertop washbasins stand out with their geometric form and fine design, and they are available in 5 distinct forms and 4 colors – matte white, white, black and matte black.













Frame Half-Monoblock: Pure, chic and authentic.

VitrA introduces a brand new elegance in this half monoblock basin collection. With its round lines, modern look and easy-to-clean form, Frame Half Monoblock basin adds a clean and vivid ambiance to bathrooms. Frame Half Monoblock basin offers impressive elegance with black and white color options .



The monoblock basin's suspended form gives a stylish freshness and makes bathroom cleaning easier.

Frame



NEW







Product code	Description
	Vanity basin, 60 cm With tap hole, with overflow hole
5707B403-0001	White
5707B420-0001	Matte taupe
	280 019 019 019 019 019 019 019 01
	Vanity basin, 80 cm With tap hole, with overflow hole
5708B403-0001	White
5708B420-0001	Matte taupe
	280 280 280 280 280 280 290 291 291 291 291 291 291 291 291
	Vanity basin, 100 cm With tap hole, with overflow hole
5709B403-0001	White
5709B420-0001	Matte taupe
	280 280 280 280 280 351 351 350 350 350 350 350 350 350 350

^{• 10} years warranty is offered only for ceramic sanitary ware product. • For the prices, please see our price book.



Product code	Description
	Half monoblock basin, with faucet area, 50 cm
	With tap hole, with overflow hole
5798B403-0001	White
5798B470-0001	Black
	424216 waste set and trap is included.
	Half monoblock basin, without faucet area, 45 cm Without tap hole, with overflow hole
5799B403-0012	White
5799B470-0012	Black
	424216 waste set and trap is included.
	Round bowl, 40 cm Without tap hole, without overflow hole
5650B403-0016	White
5650B401-0016	Matte white
5650B483-0016	Matte black
5650B470-0016	Black

^{• 10} years warranty is offered only for ceramic sanitary ware product. • For the prices, please see our price book.

Product code	Description
	Round countertop basin, 40 cm Without tap hole, without overflow hole
5651B403-0016	White
5651B401-0016	Matte white
5651B483-0016	Matte black
5651B470-0016	Black
	<u>\$390</u>
	Oval countertop basin, 56 cm Without tap hole, without overflow hole
5652B403-0016	White
5652B401-0016	Matte white
5652B483-0016	Matte black
5652B470-0016	Black
	98 560 98 1 051 1 051 1 051 1 051
	TV shaped countertop basin, 57 cm Without tap hole, without overflow hole
5653B403-0016	White
5653B401-0016	Matte white
5653B483-0016	Matte black
5653B470-0016	Black
	90 00 00 00 00 00 00 00 00 00 00 00 00 0

^{• 10} years warranty is offered only for ceramic sanitary ware product. • For the prices, please see our price book.



Product code	Description
	Square countertop basin, 41 cm Without tap hole, without overflow hole
5654B403-0016	White
5654B401-0016	Matte white
5654B483-0016	Matte black
5654B470-0016	Black
	410 088 100 100 100 100 100 100 1
	Rim-ex wall-hung WC pan, 54 cm
7743B403-0075	White
7743B401-0075	Matte white
7743B420-0075	Matte beige
7743B470-0075	Black
7743B483-0075	Matte black
	Additional pipe may be required as to wall thickness.
	Rim-ex wall-hung WC pan, 54 cm With bidet function, with photocell controlled integrated stop valve
7743B403-1598*	White
7743B401-1598*	Matte white
7743B420-1598*	Matte beige
7743B470-1598*	Black
7743B483-1598*	Matte black
	Additional pipe may be required as to wall thickness.
	To be launched on 1st of September, 2017

^{• 10} years warranty is offered only for ceramic sanitary ware product. • 2 years warranty is offered for WC seat, bidet/urinal lids. • For the prices, please see our price book.
* This WC pan must be ordered with the concealed cistern and the control panel together. 743-0880, 743-1421, 743-1440, 749-0880, 749-0885, 749-1421, 749-1440 control panels are compatible with the WC pan.



Product code	Description
	Wall-hung bidet, 54 cm Without side holes
4466B403-0288	White
4466B401-0288	Matte white
4466B420-0288	Matte beige
4466B470-0288	Black
4466B483-0288	Matte black
	355
	WC seat, for Rim-ex WC Duroplast
96-003-001	White, detachable metal hinge, top fixing
96-001-001	Matte white, detachable metal hinge, top fixing
96-020-001	Matte beige, detachable metal hinge, top fixing
96-070-001	Black, detachable metal hinge, top fixing
96-083-001	Matte black, detachable metal hinge, top fixing
96-003-009	White, soft-closing, detachable metal hinge, top fixing, quick release option is available
96-001-009	Matte white, soft-closing, detachable metal hinge, top fixing, quick release option is available
96-020-009	Matte beige, soft-closing, detachable metal hinge, top fixing, quick release option is available
96-070-009	Black, soft-closing, detachable metal hinge, top fixing, quick release option is available
96-083-009	Matte black, soft-closing, detachable metal hinge, top fixing, quick release option is available
	Compatible with 7743

- 10 years warranty is offered only for ceramic sanitary ware product. 2 years warranty is offered for WC seat, bidet/urinal lids. "R" indicates the quick release system (example code: XX-XXXRXXX). For the prices, please see our price book.



Product code	Description
	Ceramic cover syphon cap For washbasin
6392L003-0159	White
6392L001-0159	Matte white
6392L020-0159	Matte taupe
6392L070-0159	Black
6392L083-0159	Matte black

^{• 10} years warranty is offered only for ceramic sanitary ware product. • For the prices, please see our price book.

A touch of classics in your bathroom.

Let classic winds blow in your bathrooms. Blending comfort and elegance for lovers of classic, Aria is set to change the atmosphere of your bathroom.



Aria WC pan can be use with wooden or duroplast WC seats.



High level and low level cisterns are available to complement different bathroom settings.



Product code	Description
	Vanity basin, 100 cm
6209B003-0001	1 tap hole, with overflow hole
6209B003-0033	3 tap holes (8"), with overflow hole
6210B003-0156	Console leg Should be ordered by two, the price is given for one piece.
111	720 280 4 4 4 5 5 7 7 7 7 7 7 7 7 7 7 7 7 7 7 7
	Washbasin, 57 cm
6155B003-0001	1 tap hole, with overflow hole
6155B003-0033	3 tap holes (8"), with overflow hole
4371B003-0156	Pedestal
* dx	200 200 200 200 200 200 200 200
	Washbasin, 72 cm
6055B003-0001	1 tap hole, with overflow hole
6055B003-0033	3 tap holes (8"), with overflow hole
4371B003-0156	Pedestal
TA	200 285 285 285 285 285 285 285 285
5800B003-0012	Undercounter basin, 54 cm Without tap hole, with overflow hole
	200 200 200 200 200 200 201 201

[•] Aria Collection is offered in X03 White color only. • 10 years warranty is offered only for ceramic sanitary ware product. • For the prices, please see our price book.



Product code	Description
5801BX03-0012	Countertop basin, 54 cm Without tap hole, with overflow hole
	200 00 00 00 00 00 00 00 00 00
6275BX03-0075	Close-coupled WC pan, open-back, 70 cm Vertical outlet
	Cistern
6455BX03-5344	Top push button (3/6 L) (Cistern mechanism 330-2010 is included)
6455BX03-5086	Front lever right (6 L) (Cistern mechanism 330-1231 is included)
6455BX03-0107	Bottom inlet
6455BX03-0519	Front lever right
	510 • • 000 • • 000 • • 000 • • 102
6285BX03-0075	Close-coupled WC pan, open-back, 70 cm Horizontal outlet
	Cistern
6455BX03-5344	Top push button (3/6 L) (Cistern mechanism 330-2010 is included)
6455BX03-5086	Front lever right (6 L) (Cistern mechanism 330-1231 is included)
6455BX03-0107	Bottom inlet
6455BX03-0519	Front lever right
	510 0 00 0

- Aria Collection is offered in X03 White color only.
 10 years warranty is offered only for ceramic sanitary ware product.
 2 years warranty is offered for WC seat, bidet/urinal lids.
 For the prices, please see our price book.



Alla	
Product code	Description
4270BX03-0075	Single WC pan, open-back, 67 cm Vertical outlet
	Low level cistern
6455BX03-1432	Cistern without mechanism
6455BX03-5528	Front lever right (6 L), chrome (424086- cistern mechanism and 424074 pipe set is included under set code 330-5210)
6455BX03-5538	Front lever right (6 L), with gold colored pipe set (424186 cistern mechanism and 424214 gold colored pipe set is included under set code 330-5260)
	High level cistern
6961BX03-0125	Cistern without mechanism
6961BX03-5083	Side lever right (6 L), chrome (424076 cistern mechanism, 424073 pipe set is included under set code 330-5211)
6961BX03-5511	Side lever right (6 L), with gold colored pipe set (424076 cistern mechanism and 424213 gold colored pipe set is included in 330-5261)
	510 500 500 500 500 500 500 500

- Aria Collection is offered in X03 White color only.
 10 years warranty is offered only for ceramic sanitary ware product.
 2 years warranty is offered for WC seat, bidet/urinal lids.
 For the prices, please see our price book.



Aria

Alla	
Product code	Description
6233BX03-0075	Single WC pan, open-back, 67 cm Horizontal outlet
	Low level cistern
6455BX03-1432	Cistern without mechanism
6455BX03-5528	Front lever right (6 L), chrome (424086- cistern mechanism and 424074-pipe set is included under set code 330-5210)
6455BX03-5538	Front lever right (6 L), with gold colored pipe set (424186 cistern mechanism and 424214 gold colored pipe set is included under set code 330-5260)
	High level cistern
6961BX03-0125	Cistern without mechanism
6961BX03-5083	Side lever right (6 L), chrome (424076 cistern mechanism, 424073 pipe set is included under set code 330-5211)
6961BX03-5511	Side lever right (6 L), with gold colored pipe set (424076 cistern mechanism and 424213 gold colored pipe set is included in 330-5261)
	510 500 500 500 500 500 500 500

- Aria Collection is offered in X03 White color only.
 10 years warranty is offered only for ceramic sanitary ware product.
 2 years warranty is offered for WC seat, bidet/urinal lids.
 For the prices, please see our price book.



Aria

Product code	Description
5802BX03-0075	Wall-hung WC pan, 54 cm
	Additional pipe may be required as to wall thickness.
5803BX03-0288	Wall-hung bidet, 54 cm One tap hole, without side holes
	295
	Wooden WC seat Metal hinge, top fixing
37-013-301	Chestnut
37-013-311	Chestnut, gold colored hinge
	360 220 28 28 28
115-003-003	WC seat Duroplast, metal hinge, top fixing
	356 236 366 236 366


<sup>Aria Collection is offered in X03 White color only.
10 years warranty is offered only for ceramic sanitary ware product.
2 years warranty is offered for WC seat, bidet/urinal lids.
For the prices, please see our price book.</sup>

Designed by NOA



Determines today, sets the vision for future.

Minimalist designs add modern touches to living spaces. Metropole provides extensive storage space and stands out for smart functionality in tastefully restrained forms. These modules are designed primarily for your comfort. You will be able to shape them according to your needs.



Washbasins for every need.

Washbasins, standing out with their geometric design, can be placed under the counters or used as counter-tops.







Wall-Mounted

Semi Pedestal/Trap Cover





Integra Hidden Siphon System

Asymmetric





Onder-Count

Small touches add aesthetics to design. The ceramic washbasins of Metropole possess ceramic siphon covers, while Infinit washbasins possess siphon covers made of Infinit material.




































Product code	Description
	Compact basin, 40 cm
5660BX03-0001	One tap hole, with overflow hole
5660BX03-0041	One tap hole, without overflow hole
5660BX03-0973	One tap hole, with overflow hole, for countertop use
5660BX03-0937	One tap hole, without overflow hole, for countertop use
	09 150 00 150 00 150 00 00 150 00 00 150 00 00 150 00 00 00 150 00 00 00 00 00 00 00 00 00 00 00 00 0
	Washbasin, 50 cm
5661BX03-0001	One tap hole, with overflow hole
5661BX03-0041	One tap hole, without overflow hole
5661BX03-0973	One tap hole, with overflow hole, for countertop use
5661BX03-0937	One tap hole, without overflow hole, for countertop use
4456B003-0156	Trap cover
4457B003-0156	Pedestal
	180 180 180 180 180 180 180 180
	Washbasin, 60 cm
5662BX03-0001	One tap hole, with overflow hole
5662BX03-0041	One tap hole, without overflow hole
5662BX03-0973	One tap hole, with overflow hole, for countertop use
5662BX03-0937	One tap hole, without overflow hole, for countertop use
4456B003-0156	Trap cover
4457B003-0156	Pedestal
	280 280 280 280 280 280 280 280

[•] Metropole Collection is offered in X03 White color only. • 10 years warranty is offered only for ceramic sanitary ware product. • For the prices, please see our price book.



Product code	Description
	Washbasin, 80 cm
5663BX03-0001	One tap hole, with overflow hole
5663BX03-0041	One tap hole, without overflow hole
5663BX03-0973	One tap hole, with overflow hole, for countertop use
5663BX03-0937	One tap hole, without overflow hole, for countertop use
4456B003-0156	Trap cover
4457B003-0156	Pedestal
	280 280 280 280 280 280 280 280
	Washbasin, 100 cm
5664BX03-0001	One tap hole, with overflow hole
5664BX03-0041	One tap hole, without overflow hole
5664BX03-0973	One tap hole, with overflow hole, for countertop use
5664BX03-0937	One tap hole, without overflow hole, for countertop use
4456B003-0156	Trap cover
4457B003-0156	Pedestal
	280 280 280 280 280 280 280 280
5679BX03-0001	Semi-recessed basin, 60 cm One tap hole, with overflow hole
	000 min35

Metropole Collection is offered in X03 White color only. • 10 years warranty is offered only for ceramic sanitary ware product. • For the prices, please see our price book.

Product code	Description
	Compact basin, 50x38 cm
5665BX03-0029	One tap hole on right, with overflow hole
5665BX03-0294	One tap hole on right, without overflow hole
	25. (a) (b) (c) (c) (c) (c) (c) (c) (c) (c) (c) (c
	Round bowl, 45 cm
5940BX03-0012	Without tap hole, with overflow hole
5940BX03-0016	Without tap hole, without overflow hole
	Round undercounter basin, 42 cm
5940BX03-1082	Without tap hole, with overflow hole
5940BX03-1083	Without tap hole, without overflow hole
	200 200 200 200 200 200 201 201
	Round bowl, 45 cm
5941BX03-0001	With tap hole, with overflow hole
5941BX03-0041	With tap hole, without overflow hole

[•] Metropole Collection is offered in X03 White color only. • 10 years warranty is offered only for ceramic sanitary ware product. • For the prices, please see our price book.



Product code	Description
	Oval bowl, 60 cm
5942BX03-0012	Without tap hole, with overflow hole
5942BX03-0016	Without tap hole, without overflow hole
50.40DV00.4000	Oval undercounter basin, 57 cm
5942BX03-1082	Without tap hole, with overflow hole
5942BX03-1083	Without tap hole, without overflow hole
	200 200 200 200 200 200 200 200
	Oval bowl, 60 cm
5943BX03-0001	With tap hole, with overflow hole
5943BX03-0041	With tap hole, without overflow hole
	5555 595
	Square bowl, 40 cm
5666BX03-0012	Without tap hole, with overflow hole
5666BX03-0016	Without tap hole, without overflow hole
	395 880 100 100 100 100 100 100 100

Metropole Collection is offered in X03 White color only. • 10 years warranty is offered only for ceramic sanitary ware product. • For the prices, please see our price book.



Product code	Description
	Rectangular bowl, 50 cm
5667BX03-0012	Without tap hole, with overflow hole
5667BX03-0016	Without tap hole, without overflow hole
	000 000 000 000 000 000 000 000 000 00
	Rectangular bowl, 60 cm
5668BX03-0012	Without tap hole, with overflow hole
5668BX03-0016	Without tap hole, without overflow hole
	Rectangular bowl, 80 cm
5669BX03-0012	Without tap hole, with overflow hole
5669BX03-0016	Without tap hole, without overflow hole
	900 150 150 150 150 150 150 150 1
	Square undercounter basin, 37 cm
5666BX03-1082	Without tap hole, with overflow hole
5666BX03-1083	Without tap hole, without overflow hole
	200

• Metropole Collection is offered in X03 White color only. • 10 years warranty is offered only for ceramic sanitary ware product. • For the prices, please see our price book.



Product code	Description
	Rectangular undercounter basin, 47 cm
5667BX03-1082	Without tap hole, with overflow hole
5667BX03-1083	Without tap hole, without overflow hole
	200 000 000 000 000 000 000 000
	Rectangular undercounter basin, 57 cm
5668BX03-1082	Without tap hole, with overflow hole
5668BX03-1083	Without tap hole, without overflow hole
	200 000 000 000 000 000 000 000
	Rectangular undercounter basin, 77 cm
5669BX03-1082	Without tap hole, with overflow hole
5669BX03-1083	Without tap hole, without overflow hole
	200 05 0 0 0 0 0 0 0 0 0 0 0 0 0 0 0 0 0 0
NEW	Autoclean washbasin
7011BX03-5300	Without tap hole, with overflow hole, with photocell controlled integrated electronic flusher
7011BX03-5301	Without tap hole, with overflow hole, with manuel pressured controlled integrated electronic flusher
7011BX03-5302	Without tap hole, without overflow hole, with photocell controlled integrated electronic flusher, clou syphon included
7011BX03-5303	Without tap hole, without overflow hole, with manuel pressured controlled integrated electronic flusher, clou syphon included
	To be launched on 1st of September, 2017

[•] Metropole Collection is offered in X03 White color only. • 10 years warranty is offered only for ceramic sanitary ware product. • For the prices, please see our price book.



Product code	Description
M58000018001	Infinit vanity basin, 80 cm
	Infinit waste cover and clou syphon is included. Extension should be ordered seperately for clou syphon usage.
M58000018002	Infinit vanity basin, 100 cm
	Infinit waste cover and clou syphon is included. Extension should be ordered seperately for clou syphon usage.
M58000018003	Infinit vanity basin, 120 cm
	Infinit waste cover and clou syphon is included. Extension should be ordered seperately for clou syphon usage.
	Close-coupled WC pan, back-to-wall, 65 cm Universal outlet
5677BX03-0096	Water connection from side
5677BX03-0585	Concealed water connection
4471BX03-5294	Cistern Bottom inlet, dual flush cistern mechanism is included
	355 360 360 360 360 360 360 360 360

- Metropole Collection is offered in X03 White color only.
 10 years warranty is offered only for ceramic sanitary ware product.
 2 years warranty is offered for WC seat, bidet/urinal lids.
 For the prices, please see our price book.



Product code	Description
5678BX03-0075	Single WC pan, back-to-wall, 54 cm Horizontal outlet
E674DV02 6102	V-Care intelligent WC, 60 cm Basic
5674BX03-6103	Rear and front washing options, adjustable bidet nozzle, water temperature control, WC seat with temperature control, removable-stainless steel-hygienic bidet nozzle, no-odor filter, soft close seat
5674BX03-6104	Comfort Rear and front washing options, adjustable bidet nozzle, water temperature control, WC seat with temperature control, removable-stainless steel-hygienic bidet nozzle, no-odor filter, soft close seat, automatic open-close, oscilating and pulsating washing options, adjustable drying function
	Additional pipe may be required as to wall thickness.
5671BX03-0075	Wall-hung WC pan, compact, 48 cm
(2,5/4 L)	360 180 25 180 2

- Metropole Collection is offered in X03 White color only.
 10 years warranty is offered only for ceramic sanitary ware product.
 2 years warranty is offered for WC seat, bidet/urinal lids.
 For the prices, please see our price book.



Product code	Description
7672BX03-0075	Rim-ex wall-hung WC pan, 56 cm
	Additional pipe may be required as to wall thickness.
	Rim-ex wall-hung WC pan, 56 cm
7672BX03-1084	With bidet function, with standard cartridge integrated stop valve (on left)
7672BX03-1087	With bidet function, with standard cartridge integrated stop valve (on left), with VitrAfresh liquid cleaner tank
	Standart cartridge integrated stop valve, (mixes hot and cold water for bidet function). For best user experience temprature of the water should be arranged via valve handle. To prevent dangerous surges of heat due to instant hot water, it is highly advised to process water while handle is in middle (mix) position. If you have heating system that work with gas (combi boiler, flash heater etc.), low flow rate of bidet water might prevent the system to heat and result in late arrival of hot water. It is advised to use thermostatic cartridge integrated stop valve if you have central or electrical heating system.
7672BX03-1584	With bidet function, with thermostatic cartridge integrated stop valve (on left)
7672BX03-1587	With bidet function, with thermostatic cartridge integrated stop valve (on left), with VitrAfresh liquid cleaner tank
	Thermostatic cartridge integrated stop valve (mixes hot and cold water for bidet function) For best user experience temprature of the water fixes at maximum 38 degrees. If you have heating system that work with gas (combi boiler, flash heater etc.), low flow rate of bidet water might prevent the system to heat and result in late arrival of hot water. It is advised to use thermostatic cartridge integrated stop valve if you have central or electrical heating system.
7672BX03-1086	With VitrAfresh liquid cleaner tank
	Concealed water inlet (3/8") 7672BX03-1084, 7672BX03-1584 Concealed connection Concealed water inlet (3/8") Concealed connection Concealed connection Concealed connection Concealed connection Additional pipe may be required as to wall thickness.

- Metropole Collection is offered in X03 White color only.
 10 years warranty is offered only for ceramic sanitary ware product.
 2 years warranty is offered for WC seat, bidet/urinal lids.
 For the prices, please see our price book.



Product code	Description
5676BX03-0075	Wall-hung WC pan, 56 cm
(2,5/4 L)	Additional pipe may be required as to wall thickness.
	Wall-hung WC pan, 56 cm
5676BX03-1084	With bidet function, with standard cartridge integrated stop valve (on left)
5676BX03-1087	With bidet function, with standard cartridge integrated stop valve (on left), with VitrAfresh liquid cleaner tank
	Standart cartridge integrated stop valve, (mixes hot and cold water for bidet function). For best user experience temprature of the water should be arranged via valve handle. To prevent dangerous surges of heat due to instant hot water, it is highly advised to process water while handle is in middle (mix) position. If you have heating system that work with gas (combi boiler, flash heater etc.), low flow rate of bidet water might prevent the system to heat and result in late arrival of hot water. It is advised to use thermostatic cartridge integrated stop valve if you have central or electrical heating system.
5676BX03-1584	With bidet function, with thermostatic cartridge integrated stop valve (on left)
5676BX03-1587	With bidet function, with thermostatic cartridge integrated stop valve (on left), with VitrAfresh liquid cleaner tank
	Thermostatic cartridge integrated stop valve (mixes hot and cold water for bidet function) For best user experience temprature of the water fixes at maximum 38 degrees. If you have heating system that work with gas (combi boiler, flash heater etc.), low flow rate of bidet water might prevent the system to heat and result in late arrival of hot water. It is advised to use thermostatic cartridge integrated stop valve if you have central or electrical heating system.
5676BX03-1086	With VitrAfresh liquid cleaner tank
	Concealed water inlet (3/8") Concealed water inlet (3/8") 5676BX03-1084, 5676BX03-1584 Concealed water inlet (3/8")
	360 40 40 Concealed connection 5676BX03-1087, 5676BX03-1587
(2,5/4 L)	Additional pipe may be required as 5676BX03-1086 to wall thickness.

- Metropole Collection is offered in X03 White color only.
 10 years warranty is offered only for ceramic sanitary ware product.
 2 years warranty is offered for WC seat, bidet/urinal lids.
 For the prices, please see our price book.



Product code	Description
5675BX03-0288	Wall-hung bidet, 56 cm One tap hole, without side holes
	424032 inwall bidet carrier should be ordered seperately for brick and concrete walls. 780-5820 inwall bidet carrier should be ordered seperately for gypsumplate walls.
	360 360 360 360 360 360 360 360 360 360
5659BX03-0288 NEW	Floor standing bidet
	360
	WC seat Duroplast
90-003-001	Top fixing, detachable metal hinge
90-003-009	Soft-closing, detachable metal hinge, top fixing, quick release option is available
	220 06 07 07 07 07 07 07 07 07 07
102-003-009	Slim WC seat Duroplast, soft-closing, metal hinge, top fixing
	2220 9 9 9 9 9 9 9 9 9 9 9 9 9 9 9 9 9 9 9
A45152EXP	Integra Space saving syphon
	Compatible with 5660, 5661, 5662, 5664 washbasins. Not compatible with pedestal or trap cover.

- Metropole Collection is offered in X03 White color only. 10 years warranty is offered only for ceramic sanitary ware product.
 2 years warranty is offered for WC seat, bidet/urinal lids. "R" indicates the quick release system (example code: XX-XXXRXXX). For the prices, please see our price book.



Product code	Description
6397L003-0159	Ceramic cover syphon cap For washbasin
-	
6396L003-0159	Ceramic cover syphon cap For bidet

Nest Trendy / Nest

Designed by Pentagon Design

Refined and restful.

Nest represents high-quality design which is available to everyone in their bathroom regardless of bathroom size. With a wide range of functional products designed along new generation modularity, Nest serves the needs of every member of the family. Ergonomic features transform a bathroom to a pleasurable space. Nest yields practical solutions that offer family sized comfort. Lines are pure and soothing, solutions "considerate" and "attentive" to real needs.







Nest Trendy / Nest





A compact solution set for smaller bathrooms: Plain mirror with shelf and lighting over a pedestal or semi-pedestal washbasin. The towel bar that can be fitted on the 60 cm washbasin adds flair to the set.



WC pan design that complements the Nest series. Water-saving WC pan is ideal for large families. At the same time WC pan hidden mounting system and hanged feature provide conceptual integrity and ease of cleaning. Built in interval tap offers the possibility to mix hot and cold water for bidet. The Softly-closing WC pan Lid in particular the assurance of a safe and quiet operation for families with children.

Nest Trendy / Nest



Furnitured washbasins in 60x35 cm sizes specially designed for narrow counters integrates perfectly ... Due to the special form that prevents splashing water makes the use of a dry countre space.



Concealed fixing installation of the WC pan provides visual integrity and ease of cleaning. The water saving WC pan is ideal for large families, and parents will love the soft closing WC seat for its safe and silent operation.



With Vitrafresh feature, the liquid cleaner tank on top of the Nest WC pan adds detergent to the flushing water, maximizing hygiene and freshening the air with every flush. Thermostatic stop valve integrated to the WC pan allows users to mix hot and cold water coming from the bidet nozzle and fixes the water at maximum 38 degrees.



Nest Trendy

Product code	Description
5689BX03-0029	Compact basin, 60x35 cm One tap hole on right, with overflow hole
7	For countertop use only.
	Vanity basin, 60 cm
5685BX03-0001	One tap hole, with overflow hole
5685BX03-0033	3 tap holes, with overflow hole
5685BX03-1072	One tap hole, with overflow hole, LED light
5685BX03-1090	3 tap holes, with overflow hole, LED light
	For countertop use only. Service of the countertop use only. LED light
	Vanity basin, 80 cm
5686BX03-0001	One tap hole, with overflow hole
5686BX03-0033	3 tap holes, with overflow hole
5686BX03-1072	One tap hole, with overflow hole, LED light
5686BX03-1090	3 tap holes, with overflow hole, LED light
	For countertop use only.

^{• 10} years warranty is offered only for ceramic sanitary ware products. • Nest Trendy Collection is offered in X03 White color only. • For the prices, please see our price book.



Nest Trendy

Product code	Description
	Vanity basin, 100 cm
5687BX03-0001	One tap hole, with overflow hole
5687BX03-0033	3 tap holes, with overflow hole
5687BX03-1072	One tap hole, with overflow hole, LED light
5687BX03-1090	3 tap holes, with overflow hole, LED light
	For countertop use only.

[•] Nest Trendy Collection is offered in X03 White color only. • 10 years warranty is offered only for ceramic sanitary ware products. • For the prices, please see our price book.

Product code	Description
5680BX03-0001	Compact basin, 45 cm One tap hole, with overflow hole
N. Contraction of the contractio	90 180 09 150 150 150 150 150 150 150 150 150 150
	Washbasin, 60 cm
5681BX03-0001	One tap hole, with overflow hole
5681BX03-0033	3 tap holes, with overflow hole
5691BX03-0156	Trap cover
5690BX03-0156	Pedestal
	88 00 00 00 00 00 00 00 00 00 00 00 00 0
	Washbasin, 80 cm
5682BX03-0001	One tap hole, with overflow hole
5682BX03-0033	3 tap holes, with overflow hole
5691BX03-0156	Trap cover
5690BX03-0156	Pedestal
	\$6000 \$1000

[•] Nest Collection is offered in X03 White color only. • 10 years warranty is offered only for ceramic sanitary ware products. • For the prices, please see our price book.



Product code	Description
	Washbasin, 100 cm
5683BX03-0001	One tap hole, with overflow hole
5683BX03-0033	3 tap holes, with overflow hole
5691BX03-0156	Trap cover
5690BX03-0156	Pedestal
	1000 ±0.00 ±
5966B003-0001 NEW	Asymmetrical washbasin, 80 cm With tap hole, with overflow hole
	280 09 00 00 00 00 00 00 00 00 00 00 00 00
5966B003-7200 NEW	Asymmetrical washbasin, 80 cm With two tap holes, with overflow hole, A47156EXP thermostatic faucet set is included.
N - N	280 280 90 90 90 90 90 90 90 90 90 9
5684BX03-0001	Asymmetrical washbasin, 100 cm One tap hole, with overflow hole
	375 280 90 1000 1000
5138BX03-0075	Single WC pan, back-to-wall, 57 cm Horizontal outlet

- Nest Collection is offered in X03 White color only.
 10 years warranty is offered only for ceramic sanitary ware products.
 2 years warranty is offered for WC seat, bidet/urinal lids.
 For the prices, please see our price book.



Product code	Description
5176BX03-0075	Rim-ex wall-hung WC pan, 57 cm
	Additional pipe may be required as to wall thickness.
	Rim-ex wall-hung WC pan, 56 cm
5176BX03-1084	With bidet function, with standard cartridge integrated stop valve (on left)
5176BX03-1087	With bidet function, with standard cartridge integrated stop valve (on left), with VitrAfresh liquid cleaner tank
	Standart cartridge integrated stop valve, (mixes hot and cold water for bidet function). For best user experience temprature of the water should be arranged via valve handle. To prevent dangerous surges of heat due to instant hot water, it is highly advised to process water while handle is in middle (mix) position. If you have heating system that work with gas (combi boiler, flash heater etc.), low flow rate of bidet water might prevent the system to heat and result in late arrival of hot water. It is advised to use thermostatic cartridge integrated stop valve if you have central or electrical heating system.
5176BX03-1584	With bidet function, with thermostatic cartridge integrated stop valve (on left)
5176BX03-1587	With bidet function, with thermostatic cartridge integrated stop valve (on left), with VitrAfresh liquid cleaner tank
	Thermostatic cartridge integrated stop valve (mixes hot and cold water for bidet function) For best user experience temprature of the water fixes at maximum 38 degrees. If you have heating system that work with gas (combi boiler, flash heater etc.), low flow rate of bidet water might prevent the system to heat and result in late arrival of hot water. It is advised to use thermostatic cartridge integrated stop valve if you have central or electrical heating system.
5176BX03-1086	With VitrAfresh liquid cleaner tank
	Additional pipe may be required as concealed connection to wall thickness. 5176BX03-1084, 5176BX03-1584 Additional pipe may be required as concealed connection to to will thickness. 5176BX03-1087, 5176BX03-1587

- Nest Collection is offered in X03 White color only.
 10 years warranty is offered only for ceramic sanitary ware products.
 2 years warranty is offered for WC seat, bidet/urinal lids.
 For the prices, please see our price book.



Product code	Description
5173BX03-0075	Wall-hung WC pan, 57 cm
(2,5/4 L)	Additional pipe may be required as to wall thickness.
	Wall-hung WC pan, 57 cm
5173BX03-1084	With bidet function, with standard cartridge integrated stop valve (on left)
5173BX03-1087	With bidet function, with standard cartridge integrated stop valve (on left), with VitrAfresh liquid cleaner tank
	Standart cartridge integrated stop valve, (mixes hot and cold water for bidet function). For best user experience temprature of the water should be arranged via valve handle. To prevent dangerous surges of heat due to instant hot water, it is highly advised to process water while handle is in middle (mix) position. If you have heating system that work with gas (combi boiler, flash heater etc.), low flow rate of bidet water might prevent the system to heat and result in late arrival of hot water. It is advised to use thermostatic cartridge integrated stop valve if you have central or electrical heating system.
5173BX03-1584	With bidet function, with thermostatic cartridge integrated stop valve (on left)
5173BX03-1587	With bidet function, with thermostatic cartridge integrated stop valve (on left), with VitrAfresh liquid cleaner tank
	Thermostatic cartridge integrated stop valve (mixes hot and cold water for bidet function) For best user experience temprature of the water fixes at maximum 38 degrees. If you have heating system that work with gas (combi boiler, flash heater etc.), low flow rate of bidet water might prevent the system to heat and result in late arrival of hot water. It is advised to use thermostatic cartridge integrated stop valve if you have central or electrical heating system.
5173BX03-1086	With VitrAfresh liquid cleaner tank
	Concealed water inlet (3/8") 5173BX03-1084, 5173BX03-1587 Concealed connection Concealed water inlet (3/8") Concealed water inlet (3/8") Concealed connection 5173BX03-1087, 5173BX03-1587
(2,5/4 L)	Additional pipe may be required as to wall thickness. 5173BX03-1086

- Nest Collection is offered in X03 White color only.
 10 years warranty is offered only for ceramic sanitary ware products.
 2 years warranty is offered for WC seat, bidet/urinal lids.
 For the prices, please see our price book.



Product code	Description
	Floor standing bidet, back-to-wall, 57 cm One tap hole
5143BX03-0290	With side holes
5143BX03-0288	Without side holes
5174BX03-0288	Wall-hung bidet, 57 cm One tap hole, without side holes
	424032 or 780-5820 in-wall bidet carrier should be ordered separately.
340-1560	Towel bar
	Compatible with 5681 washbasin.

[•] Nest Collection is offered in X03 White color only. • 10 years warranty is offered only for ceramic sanitary ware products. • For the prices, please see our price book.



Product code	Description
	WC seat Duroplast
89-003-001	Metal hinge, top fixing
89-003-009	Soft-closing, detachable metal hinge, top fixing, quick release option is available
A	220 360 345
30-003-001	WC seat Duroplast, top fixing, metal hinge
	340 215 0 7 8 8 9 9 9 9 9 9 9 9 9 9 9 9 9 9 9 9 9

<sup>Nest Collection is offered in X03 White color only.
10 years warranty is offered only for ceramic sanitary ware products.
2 years warranty is offered for WC seat, bidet/urinal lids.
"R" indicates the quick release system (example code: XX-XXXRXXX).
For the prices, please see our price book.</sup>


Sento

Inspiring combinations from VitrA.

Sento with a Nordic clarity offers all the modules needed in a bathroom with functional and warm details. The series includes different solutions for storing cleaning materials. Sento has a multipurpose unit to house a washing machine and laundry basket. Fine and rounded corners ensure safety and enable easy cleaning in small bathroom spaces.







Sento



Large and deep vanity basins prevent water splash and ensure comfortable use.



In addition to their modern designs, Sento washbasins offer a functional washbasin experience with deep bowls, a large vanity area and back rim features.



Washbasins in different sizes provide ideal solutions for both large and small bathrooms.











Sento







Product code	Description
	Compact washbasin, 50 cm
5945BX03-0027	With side tap hole, with overflow hole
5945BX03-0921	With side tap hole, with overflow hole, for countertop use
	250 145 335 500 98 90 98 90 90 90 90 90 90 90 90 90 90
5946BX03-0001	Washbasin, 65 cm One tap hole, with overflow hole
5281L003-7201	Trap cover
	630 630 630 630 630 630 630 630
5947BX03-0001	Washbasin, 80 cm One tap hole, with overflow hole
5281L003-7201	Trap cover
	58 508 508 508 508 508 508 508 508 508 5
5948BX03-0001	Washbasin, 100 cm One tap hole, with overflow hole
5281L003-7201	Trap cover
	280 980 150 150 150 150 150 150 150 15

^{• 10} years warranty is offered only for ceramic sanitary ware products. • For the prices, please see our price book.

Product code	Description
5637BX03-0001	Semi-recessed washbasin, 55 cm One tap hole, with overflow hole
	Sy 280 4000
5949BX03-0001	Washbasin with two bowls, 130 cm With tap holes, with overflow hole
5281LX03-7201	Trap cover
	715 280 280 280 280 280 280 280 280
	Rim-ex close-coupled WC pan, back-to-wall, 65 cm
5987BX03-0096	Water connection from side
5987BX03-0585	Concealed water connection
	Cistern
5639B003-0108	Bottom inlet
5639B003-1253	Side-back inlet
5639B003-5344	Bottom inlet, dual flush cistern mechanism is included
5639B003-5519	Side inlet, dual flush cistern mechanism is included
	385 365 365 365 365 365 365 365 36

^{• 10} years warranty is offered only for ceramic sanitary ware products. • 2 years warranty is offered for WC seat, bidet/urinal lids. • For the prices, please see our price book.



Product code	Description
5988BX03-0075	Rim-ex close-coupled WC pan, open-back, 65 cm Universal outlet
	Cistern
5639B003-0108	Bottom inlet
5639B003-1253	Side-back inlet
5639B003-5344	Bottom inlet, dual flush cistern mechanism is included
5639B003-5519	Side inlet, dual flush cistern mechanism is included
	385
5985BX03-0075	Single WC pan, back-to-wall, 54 cm Horizontal outlet
	365 0 0 0 1 10 10 10 10 10 10 10
7748BX03-0075	Rim-ex wall-hung WC pan, 54 cm
	Additional pipe may be required as to wall thickness.
4448BX03-0075	Wall-hung WC pan, 54 cm
(2,5/4 L)	365

^{• 10} years warranty is offered only for ceramic sanitary ware products. • 2 years warranty is offered for WC seat, bidet/urinal lids. • For the prices, please see our price book.

Product code	Description
7747BX03-0075	Rim-ex wall-hung WC pan, compact, 50 cm
4337BX03-0075	Wall-hung WC pan, compact, 50 cm
5986BX03-0288	Floor standing bidet, back-to-wall, 54 cm One tap hole, without side hole
(4) (2,5/4 L)	365 \$\frac{1}{4} \frac{1}{4}
4338BX03-0288	Wall-hung bidet, 54 cm
	or ceramic sanitary ware products. • 2 years warranty is offered for WC seat, bidet/urinal lids. • For the prices, please see our price book.

^{• 10} years warranty is offered only for ceramic sanitary ware products. • 2 years warranty is offered for WC seat, bidet/urinal lids. • For the prices, please see our price book.




Product code	Description
100-003-009	Sento-Bella WC seat Duroplast, soft-closing, metal hinge, top fixing
	245 365
	Sento-Bella WC seat Duroplast
86-003-001	Detachable metal hinge, top fixing
86-003-009	Soft-closing, detachable metal hinge, top fixing, quick release option is available
3	245 00 00 00 00 00 00 00 00 00 0
6397L003-0159	Ceramic cover syphon cap For washbasin
→ T	

^{• 10} years warranty is offered only for ceramic sanitary ware products. • 2 years warranty is offered for WC seat, bidet/urinal lids. • "R" indicates the quick release system (example code: XX-XXXRXXX). • For the prices, please see our price book.

Designed by NOA

Freedom of choice.

NOA Design Group designed the ceramic bathroom products, furniture and bathtubs in the collection. The faucets, on the other hand, bear the signature of INDEED Design Office.









Shift Rim-ex WC pan is easy to clean with its channel-free internal bowl design.

Shift provides users the opportunity to design bathrooms with complete freedom. Your imagination will be set in motion as Shift's modular furniture forms and adaptability surpass stereotypes. A large selection of modular furniture is available that can be used freestanding or combined with washbasins.



Product code	Description
4380BX03-0001	Compact basin, 45 cm
	180 150 089 150 089 150 089 150 089 150 089 150 089 150 089 150 089 150 089 150 089 150 089 150 089 150 150 150 150 150 150 150 150
	Washbasin, 55 cm
4381BX03-0001	One tap hole, with overflow hole
4381BX03-0973	One tap hole, with overflow hole, for countertop use
4381BX03-0981	Two tap holes, with overflow hole
4381BX03-0924	Two tap holes, with overflow hole, for countertop use
4385BX03-0156	Trap cover
4386BX03-0156	Pedestal
	280 280 280 280 280 280 280 280
	Washbasin, 60 cm
4382BX03-0001	One tap hole, with overflow hole
4382BX03-0973	One tap hole, with overflow hole, for countertop use
4382BX03-0981	Two tap holes, with overflow hole
4382BX03-0924	Two tap holes, with overflow hole, for countertop use
4385BX03-0156	Trap cover
4386BX03-0156	Pedestal
	280 09 00 00 00 00 00 00 00 00 0

[•] Shift Collection is offered in X03 White color only. • 10 years warranty is offered only for ceramic sanitary ware products. • For the prices, please see our price book.



Product code	Description
	Washbasin, 65 cm
4383BX03-0001	One tap hole, with overflow hole
4383BX03-0973	One tap hole, with overflow hole, for countertop use
4383BX03-0981	Two tap holes, with overflow hole
4383BX03-0924	Two tap holes, with overflow hole, for countertop use
4385BX03-0156	Trap cover
4386BX03-0156	Pedestal
	280 4 4 7 80 650 280 280 280 280 280 280 280 2
	Washbasin, 80 cm
4384BX03-0001	One tap hole, with overflow hole
4384BX03-0973	One tap hole, with overflow hole, for countertop use
4384BX03-0981	Two tap holes, with overflow hole
4384BX03-0924	Two tap holes, with overflow hole, for countertop use
4385BX03-0156	Trap cover
4386BX03-0156	Pedestal
	280 280 280 280 280 280 280 280

[•] Shift Collection is offered in X03 White color only. • 10 years warranty is offered only for ceramic sanitary ware products. • For the prices, please see our price book.



Product code	Description
	Assymetrical basin , 75x45 cm
4391BX03-0001	One tap hole, with overflow hole
4391BX03-0973	One tap hole, with overflow hole, for countertop use
4391BX03-0981	Two tap holes, with overflow hole
4391BX03-0924	Two tap holes, with overflow hole, for countertop use
	740 180 155 280 125 180 180 180 155 280 125 180 180 180 180 180 180 180 180
	Compact basin, 50x25 cm
4387BX03-0997	One tap hole on right, with overflow hole
4387BX03-0921	One tap hole on right, with overflow hole, for countertop use
	295 100 295 100 296
	Compact basin, 60x35 cm
4388BX03-0997	One tap hole on right, with overflow hole
4388BX03-0921	One tap hole on right, with overflow hole, for countertop use
	395 100 195 00 00 00 00 00 00 00 00 00 00 00 00 00
	Compact basin, 80x35 cm
4389BX03-0996	One tap hole on left, with overflow hole
4389BX03-0922	One tap hole on left, with overflow hole, for countertop use
	05 295 560 560 560 68 80 96 96 96 96 96 96 96 96 96 96 96 96 96

[•] Shift Collection is offered in X03 White color only. • 10 years warranty is offered only for ceramic sanitary ware products. • For the prices, please see our price book.



Product code	Description
	Compact basin, 80x35 cm
4389BX03-0997	One tap hole on right, with overflow hole
4389BX03-0921	One tap hole on right, with overflow hole, for countertop use
	295 560 560 560 60 60 60 60 60 60 60 60 60 60 60 60 6
4390BX03-0001	Semi recessed basin, 55 cm One tap hole, with overflow hole
	Min:35 Min:35 Min:35 Min:35 Min:35 Min:35 Min:35 Min:35 Min:35
4399BX03-0016	Rectangular bowl, 55x38 cm Without tap hole, without overflow hole
	961 961 961 961 961 962 963 963 964 965 965 965 965 965 965 965 965
7742BX03-0075	Rim-ex wall-hung WC pan, 54 cm
	Additional pipe may be required as to wall thickness.
4392BX03-1295	Wall-hung WC pan, 54 cm
(2,5/4 L)	Additional pipe may be required as to wall thickness.

[•] Shift Collection is offered in X03 White color only. • 10 years warranty is offered only for ceramic sanitary ware products. • For the prices, please see our price book.



Product code	Description
4379BX03-0075	Wall-hung WC pan, compact, 48 cm
(2,5/4 L)	
	Floor standing bidet, back-to-wall, 54 cm One tap hole
4398BX03-0290	With side holes
4398BX03-0288	Without side holes
	360 4398BX03-0290 4398BX03-0288
	Wall-hung bidet, 54 cm One tap hole
4394BX03-1458	With side holes
4394BX03-1455	Without side holes
	200 180 180 180 180 180 180 180 180 180 1
	WC seat Duroplast
91-003-001	Detachable metal hinge, top fixing
91-003-009	Soft-closing, detachable metal hinge, top fixing, quick release option is available
	350 365
	hite color only • 10 years warranty is offered only for caramic sanitary ware products • 2 years warranty is offered for WC seat, hide/urinal lide

[•] Shift Collection is offered in X03 White color only. • 10 years warranty is offered only for ceramic sanitary ware products. • 2 years warranty is offered for WC seat, bidet/urinal lids. • "R" indicates the quick release system (example code: XX-XXXRXXX). • For the prices, please see our price book.

Serenada

Traditional style.

Traditional country style with a contemporary crossover, the interesting angles and edges of this range really catch the eye. Its timeless elegance incorporates all the elements expected of modern ceramics, creating the best of both worlds.





Serenada

4170BX03-0002	Semi-recessed basin, 56 cm With tap hole, with overflow hole
	98 99 ±0.00 ±0.00
	Vanity basin, 60 cm
4167BX03-0001	With tap hole, with overflow hole
4167BX03-0033	3 tap holes, with overflow hole
4168BX03-0156	Pedestal
	280 280 280 280 280 280 280 280
4160BX03-0075	Close-coupled WC pan, open-back, 70 cm Universal outlet
	Cistern
4161B003-0107	Bottom inlet
4161B003-0112	Side inlet
	410 410 410 410 410 410 410 410
4164BX03-0075	Single WC pan, back-to-wall, 56 cm Horizontal outlet

^{• 10} years warranty is offered only for ceramic sanitary ware products. • 2 years warranty is offered for WC seat, bidet/urinal lids. • For the prices, please see our price book.



Serenada

Product code	Description
	WC seat Duroplast
95-003-001	Detachable metal hinge, top fixing
95-003-009	Soft-closing, detachable metal hinge, top fixing, quick release option is available
	350 220 220 365
92-013-001	Wooden WC seat Chestnut, metal hinge, top fixing
	352 222 7 7 7 7 7 7 7 7 7 7 7 7 7 7 7 7 7

^{• 10} years warranty is offered only for ceramic sanitary ware products. • 2 years warranty is offered for WC seat, bidet/urinal lids. • "R" indicates the quick release system (example code: XX-XXXRXXX). • For the prices, please see our price book.

Smart solutions in the bathroom.

Created by VitrA in-house design team, D-light offers you smart solutions for your bathroom with good design and functionality. Provides the using Rim-ex and VitrA Fresh for all WC Pans.





















Compact basin, 50x30 cm With side tap hole, with overflow hole Vanity basin, 60 cm 5918BX03-0001 With tap hole, with overflow hole 5918BX03-6106 With tap hole, with overflow hole, with towel holder 4358BX03-0156 Trap cover 6936L003-7035 Pedestal	
Vanity basin, 60 cm 5918BX03-0001 With tap hole, with overflow hole 5918BX03-6106 With tap hole, with overflow hole, with towel holder 4358BX03-0156 Trap cover 6936L003-7035 Pedestal	
5918BX03-0001 With tap hole, with overflow hole 5918BX03-6106 With tap hole, with overflow hole, with towel holder 4358BX03-0156 Trap cover 6936L003-7035 Pedestal	
4358BX03-0156 Trap cover 6936L003-7035 Pedestal	
6936L003-7035 Pedestal	
280 280 280 280 280 280 280 280	
88 2000 600 600 600 600 600 600 600 600 60	
	280
5919BX03-0001 Vanity basin, 70 cm With tap hole, with overflow hole	
4358BX03-0156 Trap cover	
6936L003-7035 Pedestal	
280 280 280 280 280 280 280 280	280 150 150 150 150 150 150 150 15
5920BX03-0001 Vanity basin, 90 cm With tap hole, with overflow hole	
4358BX03-0156 Trap cover	
6936L003-7035 Pedestal	
280 280 280 280 280 280 280 280	280 (5) (5) (5) (6) (7) (8) (8) (9) (9) (9) (9) (9) (10) (

[•] D-Light Collection is offered in X03 White color only. • 10 years warranty is offered only for ceramic sanitary ware products. • For the prices, please see our price book.



Product code	Description
5921BX03-0001	Vanity basin, 110 cm With tap hole, with overflow hole
4358BX03-0156	Trap cover
6936L003-7035	Pedestal
Day .	280 280 280 280 280 280 280 280
340-1460	Towel holder
	Compatible with 5918 vanity basin.
	Rim-ex close-coupled WC pan, back-to-wall, 70 cm Universal outlet
5913BX03-0096	Water connection from side
5913BX03-0585	Concealed water connection
	Cistern
5916BX03-0108	Bottom inlet
5916B003-5344	Bottom inlet, dual flush cistern mechanishm is included
	390 + • • • • • • • • • • • • • • • • • • •

- D-Light Collection is offered in X03 White color only.
 10 years warranty is offered only for ceramic sanitary ware products.
 2 years warranty is offered for WC seat, bidet/urinal lids.
 For the prices, please see our price book.

Product code	Description
	Close-coupled WC pan, back-to-wall, 70 cm Universal outlet
5912BX03-0096	Water connection from side
5912BX03-0585	Concealed water connection
	Cistern
5916BX03-0108	Bottom inlet
5916B003-5450	Bottom inlet, dual flush cistern mechanishm is included
(2.5/4 L)	390 • • • • • • • • • • • • • • • • • • •
5915BX03-0075	Rim-ex close-coupled WC pan, open-back, 65 cm Universal outlet
	Cistern
5916BX03-0108	Bottom inlet
5916B003-5344	Bottom inlet, dual flush cistern mechanishm is included
	390
5914BX03-0075	Close-coupled WC pan, open-back, 65 cm Universal outlet
	Cistern
5916BX03-0108	Bottom inlet
5916B003-5450	Bottom inlet, dual flush cistern mechanishm is included
(2,5/4 L)	390

- D-Light Collection is offered in X03 White color only.
 10 years warranty is offered only for ceramic sanitary ware products.
 2 years warranty is offered for WC seat, bidet/urinal lids.
 For the prices, please see our price book.



Product code	Description
5911BX03-0075	Rim-ex wall-hung WC pan, 57 cm
	365 365 365 365 365 365 Additional pipe may be required as to wall thickness.
5911BX03-1086	Rim-ex wall-hung WC pan, with VitrAfresh liquid cleaner tank, 57 cm
	365
5910BX03-0075	Wall-hung WC pan, 57 cm
(2,5/4 L)	365 365 365 345 Additional pipe may be required as to wall thickness.
5910BX03-1086	Wall-hung WC pan, with VitrAfresh liquid cleaner tank, 57 cm
(2,5/4 L)	365
103-003-009	WC seat Duroplast, soft-closing, detachable metal hinge, top fixing
	226 226 236 24 349
	WC seat Duroplast
104-003-001	Detachable metal hinge, top fixing
104-003-009	Soft-closing, detachable metal hinge, top fixing, quick release option is available
	226 236 351 366

- D-Light Collection is offered in X03 White color only. 10 years warranty is offered only for ceramic sanitary ware products.
 2 years warranty is offered for WC seat, bidet/urinal lids. "R" indicates the quick release system (example code: XX-XXXRXXXX). For the prices, please see our price book.

Designed by NOA

Optimum solutions for bathroom.

Small or large - does not matter! You can find the highest quality, long lasting products suitable for your bathroom in the S50 Series.















Product code	Description
5407BXXX-0001	Vanity basin, 60 cm With tap hole, with overflow hole
	50 000 000 000 000 000 000 000
5408BXXX-0001	Vanity basin, 80 cm With tap hole, with overflow hole
	280 280 280 280 280 280 280 280
5479BXXX-0001	Vanity basin, 100 cm With tap hole, with overflow hole
	1000 1000 1000 1000 1000 1000 1000 100
5480BXXX-0001	Vanity basin, 120 cm With tap hole, with overflow hole
	280 99 1200 1200 150 1200 100 100 100 100 100 100 1
5300LXXX-0001	Compact basin, 45 cm With tap hole, with overflow hole
5315LXXX-0156 6936LXXX-7035	Trap cover, small Pedestal
	955 450 965 180 180 180 180 180 150 150 150 150 150 150 150 15

^{• &}quot;XXX" indicates the color. For the colors offered for each suit, see page 310. • 10 years warranty is offered only for ceramic sanitary ware products. • For the prices, please see our price book.



Product code	Description
5313LXXX-0001	Washbasin, 50 cm With tap hole, with overflow hole
5315LXXX-0156	Trap cover, small
6936LXXX-7035	Pedestal
	180 180 180 180 180 180 180 180
5301LXXX-0001	Washbasin, 55 cm With tap hole, with overflow hole
5316LXXX-0156	Trap cover
6936LXXX-7035	Pedestal
	280 280 280 280 280 280 280 280
5302LXXX-0001	Washbasin, 60 cm With tap hole, with overflow hole
5316LXXX-0156	Trap cover
6936LXXX-7035	Pedestal
	280 600 80 150 150 150 150 150 150 150 15
5303LXXX-0001	Washbasin, 65 cm With tap hole, with overflow hole
5316LXXX-0156	Trap cover
6936LXXX-7035	Pedestal
	280 067 079 088 088 089 089 089 089 089 08

^{• &}quot;XXX" indicates the color. For the colors offered for each suit, see page 310. • 10 years warranty is offered only for ceramic sanitary ware products. • For the prices, please see our price book.

Product code	Description
5598BXXX-0001	Semi recessed basin, 55 cm One tap hole, with overflow hole
	\$88 \$202 \$102 \$102 \$102 \$102 \$102 \$102 \$102
5307BXXX-0001	Semi recessed basin, 55 cm With tap hole, with overflow hole
	98 90 0 0 0 0 0 0 0 0 0 0 0 0 0 0 0 0 0
5308LXXX-0001	Compact basin, 45 cm With tap hole, with overflow hole
5315LXXX-0156	Trap cover, small
6936LXXX-7035	Pedestal
	180 180 180 180 180 180 150 150 150 150 150 150 150 15
5460LXXX-0001	Washbasin, 50 cm With tap hole, with overflow hole
5315LXXX-0156	Trap cover, small
6936LXXX-7035	Pedestal
	180 000 100 100 100 100 100 100 100 100

^{• &}quot;XXX" indicates the color. For the colors offered for each suit, see page 310. • 10 years warranty is offered only for ceramic sanitary ware products. • For the prices, please see our price book.



Product code	Description
5309LXXX-0001	Washbasin, 55 cm With tap hole, with overflow hole
5316LXXX-0156	Trap cover
6936LXXX-7035	Pedestal
	525 528 528 528 528 528 528 528
5310LXXX-0001	Washbasin, 60 cm With tap hole, with overflow hole
5316LXXX-0156	Trap cover
6936LXXX-7035	Pedestal
	280 600 80 80 80 80 80 80 80 80 80
5311LXXX-0001	Washbasin, 65 cm With tap hole, with overflow hole
5316LXXX-0156	Trap cover
6936LXXX-7035	Pedestal
	280 280 352 352 352 352 352 352 352 352
5310BXXX-0861	Countertop washbasin, 60 cm With tap hole, with overflow hole
A STATE OF THE PARTY OF THE PAR	99 (SO) (SO) (SO) (SO) (SO) (SO) (SO) (SO)

^{• &}quot;XXX" indicates the color. For the colors offered for each suit, see page 310. • 10 years warranty is offered only for ceramic sanitary ware products. • For the prices, please see our price book.



Product code	Description
5310BXXX-0973	Rectangular bowl, 60 cm With tap hole, with overflow hole
	280
5339BXXX-0012	Undercounter basin, 48 cm Without tap hole, with overflow hole
A	2000 480 530 530 530 530 530 530 530 53
5745BXXX-0075	Rim-ex close-coupled WC pan, open-back, 65 cm Universal outlet
5422BXXX-0107	Cistern Bottom inlet
	390
5321LXXX-0075	Close-coupled WC pan, open-back, 65 cm Universal outlet
	Cistern
5422BXXX-0107	Bottom inlet
5422BXXX-5450	Bottom inlet, dual flush cistern mechanism is included
5422BXXX-0312	Side-back inlet
5422BXXX-5451	Side-back inlet, dual flush cistern mechanism is included
(A) (A) (A) (A) (A) (A) (A) (A) (A) (A)	390 • • • • • • • • • • • • • • • • • • •

^{• &}quot;XXX" indicates the color. For the colors offered for each suit, see page 310. • 10 years warranty is offered only for ceramic sanitary ware products. • For the prices, please see our price book.



Product code	Description
5421BXXX-0075	Close-coupled WC pan, open-back, 65 cm, high Universal outlet
	Cistern
5422BXXX-0107	Bottom inlet
5422BXXX-5450	Bottom inlet, dual flush cistern mechanism is included
5422BXXX-0312	Side-back inlet
5422BXXX-5451	Side-back inlet, dual flush cistern mechanism is included
(2,5/4 L)	385 • • • • • • • • • • • • • • • • • • •
5746BXXX-0585	Rim-ex close-coupled WC pan, back-to-wall, 65 cm Universal outlet
5422BXXX-0107	Cistern Bottom inlet
	390
5332LXXX-0096	Close-coupled WC pan, back-to-wall, 65 cm Universal outlet
	Cistern
5422BXXX-0107	Bottom inlet
5422BXXX-5450	Bottom inlet, dual flush cistern mechanism is included
(2.5/4 L)	390

^{• &}quot;XXX" indicates the color. For the colors offered for each suit, see page 310. • 10 years warranty is offered only for ceramic sanitary ware products. • For the prices, please see our price book.

Product code	Description
5332LXXX-0585	Close-coupled WC pan, back-to-wall, 65 cm Universal outlet
	Cistern
5422BXXX-0312	Side-back inlet
5422B003-5451	Side-back inlet, dual flush cistern mechanism is included
(2,5/4 L)	390
5323LXXX-0075	Single WC pan, back-to-wall, 54 cm Horizontal outlet
(2,5/4 L)	
5369LXXX-0075	Single WC pan, back-to-wall, 54 cm, high Horizontal outlet
	9 105 ±0.00
5956BX03-0075 NEW	Rim-ex wall-hung WC pan, 54 cm Without side holes
	Additional pipe may be required as to wall thickness.

- "XXX" indicates the color. For the colors offered for each suit, see page 310. 10 years warranty is offered only for ceramic sanitary ware products. 2 years warranty is offered for WC seat, bidet/urinal lids. For the prices, please see our price book.



Product code	Description
7740BX03-0075	Rim-ex wall-hung WC pan, 52 cm
5955BXXX-0075 NEW	Wall-hung WC pan, 54 cm Without side holes
	Additional pipe may be required as to wall thickness.
5318LXXX-0075	Wall-hung WC pan, 52 cm
	360
5319LXXX-0075	Wall-hung WC pan, 52 cm Wash-out
	Floor standing bidet, back-to-wall, 54 cm One tap hole
5325LXXX-0290	With side holes
5325LXXX-0288	Without side holes
	With side holes Without side holes

^{• &}quot;XXX" indicates the color. For the colors offered for each suit, see page 310. • 10 years warranty is offered only for ceramic sanitary ware products. • 2 years warranty is offered for WC seat, bidet/urinal lids. • For the prices, please see our price book.



Product code	Description
	Floor standing bidet, open-back, 52 cm
5305LXXX-0068	One tap hole
5305LXXX-0064	3 tap holes
	355 355 17 2 10 10 10 10 10 10 10 10 10 10 10 10 10
	Wall-hung bidet, 52 cm One tap hole
5324LXXX-0290	With side holes
5324LXXX-0288	Without side holes
	424032 or 780-5820 in-wall bidet carrier should be ordered separately.
	355 5324LXXX-0298 5324LXXX-0290
48-0XX-001	WC seat Duroplast, metal hinge, top fixing
	355 230 90 90 90 90 90 90 90 90 90 90 90 90 90
	WC seat Duroplast
72-0XX-311	With basic hinge system
72-0XX-301	Detachable metal hinge, top fixing
72-0XX-309	Soft-closing, detachable metal hinge, top fixing, quick release opton is available
	345 225 50 8 4 4 4 4 4 4 4 4 4 4 4 4 4 4 4 4 4 4

- "XXX" indicates the color. For the colors offered for each suit, see page 310. 10 years warranty is offered only for ceramic sanitary ware products.
 2 years warranty is offered for WC seat, bidet/urinal lids. "R" indicates the quick release system (example code: XX-XXXRXXX). For the prices, please see our price book.



Product code	Description
110-003-019	Universal Slim WC seat Model 2-Round form Duroplast, soft-closing, detachable metal hinge, top fixing, quick release option is available.
	364 230 159
116-003-009 NEW	Eco-friendly Slim WC seat Model 2-Round form Detachable metal hinge, soft-closing, top fixing, renewable material
	350 230 365 08 4

 [&]quot;XXX" indicates the color. For the colors offered for each suit, see page 310. • 10 years warranty is offered only for ceramic sanitary ware products.
 • 2 years warranty is offered for WC seat, bidet/urinal lids. • "R" indicates the quick release system (example code: XX-XXXRXXX). • For the prices, please see our price book.



Product code	Description
5306LXXX-0999	Corner basin, 40 cm With tap hole, with overflow hole
6936LXXX-7035	Pedestal
	400 Wisper Colonia / Edwar 1997 1998 1998 1998 1998 1998 1998 1998
	Compact basin, 55x37 cm
5341LXXX-0001	With tap hole, with overflow hole
5341LXXX-0012	Without tap hole, with overflow hole
5315LXXX-0156	Trap cover, small
6936LXXX-7035	Pedestal
	280 280 280 280 280 280 280 280
	Compact basin, 40x28 cm
5343LXXX-0012	Without tap hole, with overflow hole
5343LXXX-0029	With right tap hole, with overflow hole
97	165 82 400 150 900 150 900 150 900 150 900 150 900 150 900 150 900 150 150 150 150 150 150 150 1
	Compact basin, 50x28 cm
5344LXXX-0012	Without tap hole, with overflow hole
5344LXXX-0028	With left tap hole, with overflow hole
5344LXXX-0029	With right tap hole, with overflow hole
	350

^{• &}quot;XXX" indicates the color. For the colors offered for each suit, see page 310. • 10 years warranty is offered only for ceramic sanitary ware products. • For the prices, please see our price book.



Product code	Description
5345BXXX-0001	Compact basin, 45x28 cm With right tap hole, with overflow hole
7	195 455 260 150 150 150 150 150 150 150 15
5346BXXX-0001	Compact basin, 50x37 cm With right tap hole, with overflow hole
1	220 500 500 500 500 500 500 500
5340BXXX-0029	Compact semi-recessed basin, 55x37 cm With right tap hole, with overflow hole
	240 (S) (S) (S) (S) (S) (S) (S) (S) (S) (S)
	Compact semi-recessed basin, 55x36 cm
5597BXXX-0028	With left tap hole, with overflow hole
5597BXXX-0029	With right tap hole, with overflow hole Solution S

^{• &}quot;XXX" indicates the color. For the colors offered for each suit, see page 310. • 10 years warranty is offered only for ceramic sanitary ware products. • For the prices, please see our price book.

Product code	Description
5424LXXX-0075	Close-coupled WC pan, back-to-wall, 60 cm Universal outlet
	Cistern
5428LXXX-0107	Bottom inlet
5428BXXX-5450	Bottom inlet, dual flush cistern mechanism is included
5428LXXX-0312	Side-back inlet
5428BXXX-5451	Side-back inlet, dual flush cistern mechanism is included
(2,5/4 L)	380 355 355 355 355 355 360 370 300 300 300 300 300 300 30
5427LXXX-0096	Close-coupled WC pan, back-to-wall, 60 cm Universal outlet
	Cistern
5428LXXX-0107	Bottom inlet
5428BXXX-5450	Bottom inlet, dual flush cistern mechanism is included
(2.5/4 L)	380 • • • • • • • • • • • • • • • • • • •

^{• &}quot;XXX" indicates the color. For the colors offered for each suit, see page 310. • 10 years warranty is offered only for ceramic sanitary ware products. • For the prices, please see our price book.



Product code	Description
5427LXXX-0585	Close-coupled WC pan, back-to-wall, 60 cm Universal outlet
	Cistern
5428LXXX-0312	Side-back inlet
5428BXXX-5451	Side-back inlet, dual flush cistern mechanism is included
(2,5/4 L)	380 9 150 170–210 Side inlet Back inlet
5320LXXX-0075	Wall-hung WC pan, 48 cm, compact
	98 360 360 360 360 360 360 360 360
	Wall-hung bidet, compact, 48 cm One tap hole One tap hole
5420LXXX-0290	With Side holes
5420LXXX-0288	Without side holes
	360 5420LXXX-0290 5420LXXX-0288
	WC seat Duroplast
72-0XX-311	With basic hinge system
72-0XX-301	Detachable metal hinge, top fixing
72-0XX-309	Soft-closing, detachable metal hinge, top fixing, quick release option is available
	345

- "XXX" indicates the color. For the colors offered for each suit, see page 310. 10 years warranty is offered only for ceramic sanitary ware products.
 2 years warranty is offered for WC seat, bidet/urinal lids. "R" indicates the quick release system (example code: XX-XXXRXXX). For the prices, please see our price book.




Product code	Description
110-003-009	WC seat Duroplast, metal hinge, top fixing
	364 230 53 68 25 25 25 25
116-003-009 NEW	Eco-friendly Slim WC seat Model 2-Round form Detachable metal hinge, soft-closing, top fixing, renewable material
	350 230 365 08 4 P
5326B003-0156	Shelf, 50 cm
	505
5327B003-0156	Shelf, 60 cm
	605

^{• &}quot;XXX" indicates the color. For the colors offered for each suit, see page 310. • 10 years warranty is offered only for ceramic sanitary ware products.
• 2 years warranty is offered for WC seat, bidet/urinal lids. • "R" indicates the quick release system (example code: XX-XXXRXXX). • For the prices, please see our price book.

Functional and aesthetic in every aspect.

Confusion-free living with functional designs. Zentrum solutions combine practicality and functionality in roduct design. And with its reasonable price alternatives, it will perfectly fit both your budget and your bathroom.





Product code	Description
5631LX03-0001*	Washbasin, 45 cm With tap hole, with overflow hole
5280LX03-7201	Trap cover
	180 180 150 150 150 150 150 150 150 15
5632LX03-0001*	Washbasin, 55 cm With tap hole, with overflow hole
5281LX03-7201	Trap cover
6408L003-0156	Pedestal
K.	280 280 280 300 300 300 300 300 300 300 3
5633LX03-0001*	Washbasin, 60 cm With tap hole, with overflow hole
5281LX03-7201	Trap cover
6408L003-0156	Pedestal
	600 280 280 008 008 008 008 008 009 009 009 009 0
5634LX03-0001*	Washbasin, 65 cm With tap hole, with overflow hole
5281LX03-7201	Trap cover
6408L003-0156	Pedestal
	280 650 650 650 650 650 650 650 65

[•] Zentrum Collection is offered in X03 White color only. • 10 years warranty is offered only for ceramic sanitary ware products. • For the prices, please see our price book. * Not to be sold in Germany, France, Italy, Austria, Belgium, Czech Republic, Gibraltar, Hungary, Luxembourg, Monaco, Netherlands, Poland, Portugal, Spain and Switzerland.



Product code	Description
5635LX03-0001*	Semi-recessed basin, 50 cm With tap hole, with overflow hole
	\$200 030 ±0.00
	Close-coupled WC pan, back-to-wall, 60 cm Universal outlet
5780LX03-0096	Water connection from side
5780LX03-0585	Concealed water connection
	Cistern
5783L003-0107	Bottom inlet
5783L003-5450	Bottom inlet, 2,5/4 L dual flush cistern mechanism is included
(A) (A) (A) (A) (A) (A) (A) (A) (A) (A)	380 • • • • • • • • • • • • • • • • • • •
5789BX03-0075	Rim-ex close-coupled WC pan, open-back, 60 cm
	Cistern
5783L003-0107	Bottom inlet
	380

- Zentrum Collection is offered in X03 White color only. 10 years warranty is offered only for ceramic sanitary ware products.
 2 years warranty is offered for WC seat, bidet/urinal lids. For the prices, please see our price book.
 Not to be sold in Germany, France, Italy, Austria, Belgium, Czech Republic, Gibraltar, Hungary, Luxembourg, Monaco, Netherlands, Poland, Portugal, Spain and Switzerland.

Product code	Description
5781L003-0075	Close-coupled WC pan, open-back, 60 cm Universal outlet
	Cistern
5783L003-0107	Bottom inlet
5783L003-5712	Bottom inlet, 2,5/4 L dual flush cistern mechanism is included
(2,5/4 L)	380 0 0 0 0 1 105 250
5795LX03-0075	Rim-ex wall-hung WC pan, 50 cm
	355 355 20 20 20 20 20 20 20 20 20 20 20 20 20
5785LX03-0075	Wall-hung WC pan, 50 cm
(±) (2,5/4 L)	

- Zentrum Collection is offered in X03 White color only.
 10 years warranty is offered only for ceramic sanitary ware products.
 2 years warranty is offered for WC seat, bidet/urinal lids.
 For the prices, please see our price book.



Product code	Description
5788LX03-0075	Single WC pan, back-to-wall, 52 cm Horizontal outlet
(2.5/4 L)	
5796LX03-0288	Floor standing bidet, back-to-wall, 52 cm One tap hole Without side holes
	360
	WC seat Duroplast
94-003-001	Detachable metal hinge, top fixing
94-003-009	Soft-closing, detachable metal hinge, top fixing, quick release option is available
	225 0 0 0 0 0 0 0 0 0 0 0 0 0 0 0 0 0 0 0

Zentrum Collection is offered in X03 White color only. • 10 years warranty is offered only for ceramic sanitary ware products.
 2 years warranty is offered for WC seat, bidet/urinal lids. • "R" indicates the quick release system (example code: XX-XXXRXXX). • For the prices, please see our price book.

Designed by NOA

Total harmony for your bathrooms.

This range provides contemporary style, durability and excellent value across a wide range of products in a variety of sizes. S20 is also easy to fit, and offers a choice of one or two tap hole options for extra flexibility.




























Product code	Description
5500LXXX-0001	Compact basin, 45 cm With tap hole, with overflow hole
5280LXXX-7201	Trap cover
5529LXXX-0156	Pedestal
	180 180 180 180 180 180 180 180
5501LXXX-0001	Washbasin, 50 cm With tap hole, with overflow hole
5281LXXX-7201	Trap cover
5529LXXX-0156	Pedestal
	280 280 280 280 280 280 280 280
5502LXXX-0001	Washbasin, 55 cm With tap hole, with overflow hole
5281LXXX-7201	Trap cover
5529LXXX-0156	Pedestal
	280 280 280 280 280 280 280 280
5503LXXX-0001	Washbasin, 60 cm With tap hole, with overflow hole
5281LXXX-7201	Trap cover
5529LXXX-0156	Pedestal
	280 600 600 600 600 600 600 600 6

^{• &}quot;XXX" indicates the color. For the colors offered for each suit, see page 310. • 10 years warranty is offered only for ceramic sanitary ware products. • For the prices, please see our price book.



Product code	Description
5504LXXX-0001	Washbasin, 65 cm
	With tap hole, with overflow hole
5281LXXX-7201	Trap cover
5529LXXX-0156	Pedestal
	280 280 280 280 280 280 280 280
	Special needs washbasin, 60 cm
5289BXXX-0001	With tap hole, with overflow hole
5289BXXX-0012	Without tap hole, with overflow hole
5289BXXX-0016	Without tap hole, without overflow hole
5289BXXX-0041	With tap hole, without overflow hole
	600 ±0.00 00 00 00 00 00 00 00 00 00 00 00 00
	Special needs washbasin, 65 cm
5291BXXX-0001	With tap hole, with overflow hole
5291BXXX-0012	Without tap hole, with overflow hole
5291BXXX-0016	Without tap hole, without overflow hole
5291BXXX-0041	With tap hole, without overflow hole
	09 00 00 00 00 00 00 00 00 00 00 00 00 0

^{• &}quot;XXX" indicates the color. For the colors offered for each suit, see page 310. • 10 years warranty is offered only for ceramic sanitary ware products. • For the prices, please see our price book.

Product code	Description
5524BXXX-0001	Semi-recessed washbasin, 55 cm With tap hole, with overflow hole
	97
5522BXXX-0001	Vanity basin, 65 cm With tap hole, with overflow hole
	034 058 058 0650 067 067 067 067 067
5523BXXX-0001	Vanity basin, 85 cm With tap hole, with overflow hole
	850 850 850 850 850 850 850 850
5473BXXX-0618	Undercounter basin, 38 cm Without tap hole, with overflow hole
	200 001 001 001 001 001 001 001
5474BXXX-0618	Undercounter basin, 43 cm Without tap hole, with overflow hole
	200 159 150 150 150 150 150 150 150 150

^{• &}quot;XXX" indicates the color. For the colors offered for each suit, see page 310. • 10 years warranty is offered only for ceramic sanitary ware products. • For the prices, please see our price book.



Product code	Description
5475BXXX-0618	Undercounter basin, 48 cm Without tap hole, with overflow hole
	200 000 000 000 000 000 000 000
6039BXXX-0012	Undercounter basin, 42 cm Without tap hole, with overflow hole
	200 061 07 07 08 08 09 09 09 09 09 09 09 09 09 09
6069BXXX-0012	Undercounter basin, 52 cm Without tap hole, with overflow hole
	200 001 001 008 008 009 009 009 009 009 009
5466BXXX-0001	Countertop basin, 43 cm With tap hole, with overflow hole
	425 425 425 425 425 425

^{• &}quot;XXX" indicates the color. For the colors offered for each suit, see page 310. • 10 years warranty is offered only for ceramic sanitary ware products. • For the prices, please see our price book.

Product code	Description
5467BXXX-0001	Countertop basin, 48 cm With tap hole, with overflow hole
	min.35 min.35 min.35 min.35 475
5468BXXX-0001	Countertop basin, 53 cm With tap hole, with overflow hole
	525 525 525 525 525 525 525 525 525 525
5473BXXX-0642	Countertop basin, 45 cm Without tap hole, with overflow hole
	000 min.35 000 min.35 000 min.35 000 min.35 000 min.35
5474BXXX-0642	Countertop basin, 50 cm Without tap hole, with overflow hole
5475BXXX-0642	Countertop basin, 55 cm Without tap hole, with overflow hole
	000 150 150 150 150 150 150 150 150 150

^{• &}quot;XXX" indicates the color. For the colors offered for each suit, see page 310. • 10 years warranty is offered only for ceramic sanitary ware products. • For the prices, please see our price book.



Product code	Description
5463BXXX-0001	Countertop basin, 45 cm With tap hole, with overflow hole
	0 0 0 0 0 0 0 0 0 0 0 0 0 0 0 0 0 0 0
5464BXXX-0001	Countertop basin, 50 cm With tap hole, with overflow hole
	05 00 00 00 00 00 00 00 00 00 00 00 00 0
5465BXXX-0001	Countertop basin, 55 cm With tap hole, with overflow hole
	99 min.35 150 0 0 0 0 0 0 0 0 0 0 0 0 0 0 0 0 0 0
5512LXXX-0096	Close-coupled WC pan, back-to-wall, water connection from side, 62 cm Universal outlet
	Cistern
5514LXXX-0107	Bottom inlet
5514BXXX-5450	Bottom inlet, dual flush cistern mechanism is included
(2,5/4 L)	400 0 97 360 165 180-225

- "XXX" indicates the color. For the colors offered for each suit, see page 310. 10 years warranty is offered only for ceramic sanitary ware products. 2 years warranty is offered for WC seat, bidet/urinal lids. For the prices, please see our price book.

Product code	Description
5512LXXX-7200	Close-coupled WC pan, back-to-wall, 62 cm Universal outlet
	Cistern
5514LXXX-0312	Side-back inlet
5514BXXX-5451	Side-back inlet, dual flush cistern mechanism is included
(2,5/4 L)	400 9 165 180-225 Side inlet Back inlet
5510LXXX-0075	Close-coupled WC pan, open-back, 64 cm Vertical outlet
	Cistern
5514LXXX-0107	Bottom inlet
5514BXXX-5450	Bottom inlet, dual flush cistern mechanism is included
5514LXXX-0312	Side-back inlet
5514BXXX-5451	Side-back inlet, dual flush cistern mechanism is included
(2.5/4 L)	350 360 360 Side inlet Bottom inlet

- "XXX" indicates the color. For the colors offered for each suit, see page 310. 10 years warranty is offered only for ceramic sanitary ware products. 2 years warranty is offered for WC seat, bidet/urinal lids. For the prices, please see our price book.



Product code	Description
5511LXXX-0075	Close-coupled WC pan, open-back, 64 cm Horizontal outlet
	Cistern
5514LXXX-0107	Bottom inlet
5514BXXX-5450	Bottom inlet, dual flush cistern mechanism is included
5514LXXX-0312	Side-back inlet
5514BXXX-5451	Side-back inlet, dual flush cistern mechanism is included
5513LXXX-0075	Close-coupled WC pan, open-back, 62 cm Universal outlet
	Cistern
5514LXXX-0107	Bottom inlet
5514BXXX-5450	Bottom inlet, dual flush cistern mechanism is included
5514LXXX-0312	Side-back inlet
5514BXXX-5451	Side-back inlet, dual flush cistern mechanism is included
(2,5/4 L)	400 0 0 0 0 0 0 0 0 0 0 0 0 0 0 0 0 0 0

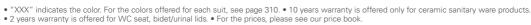


Product code		Description
5520LXXX-0075	Single WC pan, back-to-wall, 54 cm Horizontal outlet	
(A) (2.5/4 L)	360	340
7741BXXX-0075	Rim-ex wall-hung WC pan, 52 cm	
	355	180 100 100 100 100 100 100 100
7749BXXX-0075 NEW	Rim-ex wall-hung WC pan, 48 cm, com	npact
	305	1
5507LXXX-0101	Wall-hung WC pan, 52 cm	
(2,5/4 L)	360	

- "XXX" indicates the color. For the colors offered for each suit, see page 310. 10 years warranty is offered only for ceramic sanitary ware products. 2 years warranty is offered for WC seat, bidet/urinal lids. For the prices, please see our price book.



Product code	Description
5505LXXX-0101	Wall-hung WC pan, 48 cm
(2,5/4 L)	360 360 180 180 180 180 180 180 180 180 180 18
5506LXXX-0101	Wall-hung WC pan, 52 cm Wash-out
	360 360 15
	Floor standing bidet, back-to-wall, 54 cm One tap hole
5509LXXX-0290	With side holes
5509LXXX-0288	Without side holes
	360 360 360 360 5509LXXX-0290 5509LXXX-0290
5519LXXX-0288	Floor standing bidet, open-back, 52 cm One tap hole, without side holes
	30 30 30 30 30 30 30 30 30 30
	Wall-hung bidet, 52 cm One tap hole
5508LXXX-1047	With side holes
5508LXXX-1046	Without side holes
	360 360 360 360 360 360 360 360





Product code	Description
	Urinal
5461BXXX-0199	Back water inlet
5461BXXX-0200	Back water inlet, with urinal lid holes 83-003-009 urinal lid should be ordered seperately
5461BXXX-5330	Urinal with integrated flushing mechanism, battery operated
5461BXXX-5331	Urinal with integrated flushing mechanism, mains supply
	For 1 L flushing 311-28XX urinal flusher should be ordered separately. For 1 L flushing min. 3 bar water pressure is required. Only for 5461BXXX-0199.
5462BXXX-0309	Urinal Back water inlet
	For 1 L flushing 311-28XX urinal flusher should be ordered separately. For 1 L flushing min. 3 bar water pressure is required.
5462BXXX-1069	Urinal Top water inlet
	For 1 L flushing 311-2521 urinal flusher should be ordered separately. For 1 L flushing min. 3 bar water pressure is required.
	310 310 310 310 310 310 310 310
84-0XX-019	WC seat Duroplast Metal hinge, top fixing, quick release option is available
3	355

- "XXX" indicates the color. For the colors offered for each suit, see page 310. 10 years warranty is offered only for ceramic sanitary ware products.
 2 years warranty is offered for WC seat, bidet/urinal lids. "R" indicates the quick release system (example code: XX-XXXRXXX). For the prices, please see our price book.



S20

Product code	Description
87-0XX-001	WC seat Duroplast Metal hinge, top fixing
	230
	WC seat Duroplast
77-0XX-001	Detachable metal hinge, top fixing
77-0XX-009	Soft-closing, detachable metal hinge, top fixing, quick release option is available
	9 360 230 0 4
83-0XX-009	Urinal lid Duroplast, soft-closing, metal hinge
	Compatible with 5461.

 [&]quot;XXX" indicates the color. For the colors offered for each suit, see page 310. • 10 years warranty is offered only for ceramic sanitary ware products.
 • 2 years warranty is offered for WC seat, bidet/urinal lids. • "R" indicates the quick release system (example code: XX-XXXRXXX). • For the prices, please see our price book.

Functional integrity.

Arkitekt washbasins options offer size options for different needs.





Product code	Description
6604LXXX-1252	Compact basin, 60x38 cm With tap hole, with overflow hole
5876LXXX-0156	Pedestal
	\$\frac{150}{150} \frac{150}{150} \frac{150}{15
4047BXXX-0001	Vanity basin, 66 cm With tap hole, with overflow hole
	280 980 980 980 980 980 980 980 9
4044BXXX-0001	Vanity basin, 86 cm With tap hole, with overflow hole
	280 99 99 90 90 90 90 90 90 90 9
4045BXXX-0001	Vanity basin, 106 cm With tap hole, with overflow hole
	280 000 1010 1060 1060

^{• &}quot;XXX" indicates the color. For the colors offered for each suit, see page 310. • 10 years warranty is offered only for ceramic sanitary ware products. • For the prices, please see our price book.



Product code	Description
	Compact basin, 38 cm
6018LXXX-1549	Without tap hole, with overflow hole
6018LXXX-1551	With tap hole on the right side
6018LXXX-1550	With tap hole on the left side
	120 215 380 0,00 0,00 0,00 0,00 0,00 0,00 0,00 0
	Compact basin, 53 cm
6024LXXX-1549	Without tap hole, with overflow hole
6024LXXX-1551	With tap hole on the right side
6024LXXX-1550	With tap hole on the left side
	330 92 530 93 150 100 100 100 100 100 100 100
	Compact basin, 40 cm
6049LXXX-0016	Without tap hole, without overflow hole
6049LXXX-0294	With tap hole on the right side, without overlow hole
3	150 150 150 080 080 150 080 150 080 150 080
6093LXXX-1252	Corner basin, compact, 40 cm With tap hole, with overflow hole
	400 565 100 100 100 100 100 100 100 10

^{• &}quot;XXX" indicates the color. For the colors offered for each suit, see page 310. • 10 years warranty is offered only for ceramic sanitary ware products. • For the prices, please see our price book.



Product code	Description
	Countertop basin, 60 cm
6030BXXX-0001	With tap hole, with overflow hole
6030BXXX-0033	3 tap holes (8"), with overflow hole
	9 000 000 000 000 000 000 000 000 000 0
6623LXXX-0838	Close-coupled WC pan, open-back, 67 cm Horizontal outlet
	Cistern
4221LXXX-0112	Side inlet
4221LXXX-0107	Bottom inlet
4232BXXX-5389	Corner cistern Bottom inlet, dual flush cistern mechanism is included
	375 4 521 360 375 290 290 360 360
	375
	375 Q Q Q Q Q Q Q Q Q Q Q Q Q

- "XXX" indicates the color. For the colors offered for each suit, see page 310. 10 years warranty is offered only for ceramic sanitary ware products. 2 years warranty is offered for WC seat, bidet/urinal lids. For the prices, please see our price book.



Product code	Description
5575BX03-0088 NEW	Close coupled WC pan, open-back, 67 cm Vetrical outlet
4221LX03-0107	Cistern Bottom inlet
	380
5820L003-0075	Close-coupled WC pan, open-back, Mix & Match Horizontal outlet
	Cistern, Mix & Match
5932L003-0112 NEW	Side inlet
5932L003-0108 NEW	Bottom inlet
	380 380 355 355 355 355 355 355 355 35
5821L003-0075	Close-coupled WC pan, open-back, Mix & Match Vertical outlet
	Cistern, Mix & Match
5932L003-0112 NEW	Side inlet
5932L003-0107 NEW	Bottom inlet
	380 355 355 355 350 350 300 300 30
	5932L003-0112 5932L003-0107

- "XXX" indicates the color. For the colors offered for each suit, see page 310. 10 years warranty is offered only for ceramic sanitary ware products. 2 years warranty is offered for WC seat, bidet/urinal lids. For the prices, please see our price book.



Product code	Description
5930L003-0075	Close-coupled WC pan, back-to-wall, Mix & Match Universal outlet
	Cistern, Mix & Match
5932L003-0112 NEW	Side inlet
5932L003-0107 NEW	Bottom inlet
	380 380 350 350 350 350 350 350 350 35
6875LXXX-0075	Single WC pan, back-to-wall, 48 cm Horizontal outlet
6553LXXX-0101	Single WC pan, open-back, 48 cm Horizontal outlet
6107LXXX-0075	Wall-hung WC pan, 52 cm
	355 150 150 150 150 150 150 150 150 150 1
5959LXXX-0075 NEW	Wall-hung WC pan, 54 cm
	305

- "XXX" indicates the color. For the colors offered for each suit, see page 310. 10 years warranty is offered only for ceramic sanitary ware products. 2 years warranty is offered for WC seat, bidet/urinal lids. For the prices, please see our price book.



Product code	Description
6105LXXX-0075	Wall-hung WC pan, compact, 48 cm
	Wall-hung bidet, 52 cm
6231LXXX-0290	With side holes
6231LXXX-0288	Without side holes
	424032 or 780-5820 in-wall bidet carrier should be ordered separately.
3	6231LXXX-0290 6231LXXX-0290 6231LXXX-0288
84-0XX-019	Universal WC seat Model 1-Oval form Duroplast, soft-closing, detachable metal hinge, top fixing, quick release option is available
3	355 235 235 9 9 9
85-0XX-019	Universal WC seat Model 2-Round form Duroplast, soft-closing, detachable metal hinge, top fixing, quick release option is available
3	350 230 365

^{• &}quot;XXX" indicates the color. For the colors offered for each suit, see page 310. • 10 years warranty is offered only for ceramic sanitary ware products. • 2 years warranty is offered for WC seat, bidet/urinal lids. • For the prices, please see our price book.



Product code	Description
	WC seat Duroplast
115-003-001	Metal hinge, bottom fixing
115-003-003	Metal hinge, top fixing
6	356 236 366
25-0XX-001	WC seat Duroplast, metal hinge, top fixing
8	360 232 350
98-003-009	Universal WC seat Model 1-Oval form Thermoplastic, soft-closing, plastic hinge, top fixing
	355 235 235 360
101-003-009	Universal WC seat Model 2-Round form Thermoplastic, soft-closing, plastic hinge, top fixing
	350
	WC seat Thermoplastic
23-003-001	Metal hinge, bottom fixing
23-003-002	Plastic hinge, bottom fixing
	370 231 88 87

^{• &}quot;XXX" indicates the color. For the colors offered for each suit, see page 310. • 10 years warranty is offered only for ceramic sanitary ware products. • 2 years warranty is offered for WC seat, bidet/urinal lids. • For the prices, please see our price book.

Product code	Description
	Squatting pan, 60x50 cm
5951LX03-0054	Back water inlet
5951LX03-0053	Top water inlet
	5951L003-0053 5951L003-0054
6814LX03-0054	Squatting pan, 60x60 cm Back water inlet
	315 00 00 00 00 00 00 00 00 00 00 00 00 00
5950LX03-0054	Squatting pan, 60x50 cm Back water inlet
	500 300 001 001 001 001 001 001 0

^{• &}quot;XXX" indicates the color. • For the colors offered for each suit, see page 310. • 10 years warranty is offered only for ceramic sanitary ware products. • For the prices, please see our price book.

Ideal solutions for desired bathrooms.

Aesthetic and functional designs for compact bathrooms are available in the series. All Normus products are in best fit with your budget.





Product code	Description
5078LX03-0001	Compact basin, 45 cm With tap hole, with overflow hole
6948LX03-0162	Trap cover
	165 165 165 165 165 165 165 165
5079LX03-0001	Washbasin, 50 cm With tap hole, with overflow hole
6948LX03-0162	Trap cover
	205 01 01 01 01 01 02 03 03 03 03 03 04 05 05 05 05 05 05 05 05 05 05
5087LX03-0001	Washbasin, 55 cm With tap hole, with overflow hole
6948LX03-0162	Trap cover
6915LX03-0156	Pedestal
	280 280 280 280 280 280 280 280
5088LX03-0001	Washbasin, 60 cm With tap hole, with overflow hole
6948LX03-0162	Trap cover
6915LX03-0156	Pedestal
	\$280 \$000

^{• &}quot;XXX" indicates the color. For the colors offered for each suit, see page 310. • 10 years warranty is offered only for ceramic sanitary ware products. • For the prices, please see our price book.



Product code	Description
5089LX03-0001	Washbasin, 65 cm With tap hole, with overflow hole
6948LX03-0162	Trap cover
6915LX03-0156	Pedestal
*	06F 05D 05D 05D 05D 05D 05D 05D 05D
5110LX03-0075	Close-coupled WC pan, open-back, Mix & Match Vertical outlet
	Cistern, Mix & Match
6656LX03-0112	Side inlet
6656LX03-0107	Bottom inlet
	380
5111LX03-0075	Close-coupled WC pan, open-back, Mix & Match Horizontal outlet
	Cistern, Mix & Match
6656LX03-0112	Side inlet
6656LX03-0108	Bottom inlet
	380 4 200 360 360 360 360 360 360 360 3

^{• &}quot;XXX" indicates the color. For the colors offered for each suit, see page 310. • 10 years warranty is offered only for ceramic sanitary ware products. • 2 years warranty is offered for WC seat, bidet/urinal lids. • For the prices, please see our price book.



Product code	Description
6858LX03-0101	Single WC pan, open-back, 46 cm Horizontal outlet
6888LX03-0075	Single WC pan, open-back, 46 cm Horizontal outlet, wash out
6859LX03-0075	Single WC pan, open-back, 54 cm Vertical outlet
	360 ±0.00 ±0.00 ±0.00 ±0.00
6860LX03-0075	Single WC pan, open-back, 48 cm Vertical outlet, wash out
	360 9102 145
6855LX03-0101	Wall-hung WC pan, 54 cm
	360 360 15

- "XXX" indicates the color. For the colors offered for each suit, see page 310. 10 years warranty is offered only for ceramic sanitary ware products. 2 years warranty is offered for WC seat, bidet/urinal lids. For the prices, please see our price book.



Product code	Description
5091LX03-0075	Wall-hung WC pan, 52 cm Wash out
	355 355
6578LX03-0068	Floor standing bidet, open-back, 54 cm One tap hole, without side holes
	365 ±0.00 ±0
	WC seat Duroplast
115-003-001	Metal hinge, bottom fixing
115-003-003	Metal hinge, top fixing
	356 236 236 366
	WC seat Thermoplastic
18-003-001	Metal hinge, top fixing
18-003-002	Plastic hinge, top fixing
	74 20 365 24 20 4 367
	WC seat Thermoplastic
23-003-001	Metal hinge, bottom fixing
23-003-002	Plastic hinge, bottom fixing
	370 231 231 4

^{• &}quot;XXX" indicates the color. For the colors offered for each suit, see page 310. • 10 years warranty is offered only for ceramic sanitary ware products. • 2 years warranty is offered for WC seat, bidet/urinal lids. • For the prices, please see our price book.

Single items

Single Washbasins	
Outline	183-185
Water Jewels	186-193
Infinit Washbasins	194-200
T4	201-204
Family	205-206
Nuo	207-209
Geo	210-212
Nuovella	213-214
Matrix	215-216
Options	217-218
Kitchen sinks	219-221
Single WC Pans and Bidets	
Mondo	224
Bella	224-225
Nuova	225
Sunrise	226
Form 300	226-227
Eura	227-228
Retro	228
Mix & Match	229-235
Urinals & Seperators	236-246
Ceramic Shower Trays	247-253
Children Products	254-255
Special Need's Products	256-270

Single washbasins

Suitable for all bathrooms.

VitrA offers washbasins options in different forms and sizes. The ideal solution to create the bathroom you want!



Outline



Distinctive design and durable material.

The Outline series is characterized by distinctive design and Cerafine material that gives a new look to bathrooms. Stronger, finer, more modern and more aesthetic.











Modern, authentic and charming, Outline washbasins come in 5 different forms –TV, oval, square, pebble and round, and in 5 colors – matte black, matte mink, matte taupe, matte white, and white.

Sanitary Ware and Complementary Products



Outline **NEW**

Product code	Description
	Pebble bowl, Cerafine, 56 cm Without faucet hole, without overflow hole, ceramic waste cover included
5991B403-0016	White
5991B401-0016	Matte white
5991B420-0016	Matte taupe
5991B483-0016	Matte black
5991B450-0016	Matte mink
	000 560 000 000 000 000 000 000 000 000
	Round bowl, Cerafine, 40 cm Without faucet hole, without overflow hole, ceramic waste cover included
5992B403-0016	White
5992B401-0016	Matte white
5992B420-0016	Matte taupe
5992B483-0016	Matte black
5992B450-0016	Matte mink
	Ø400
	TV bowl, Cerafine, 63 cm Without faucet hole, without overflow hole, ceramic waste cover included
5993B403-0016	White
5993B401-0016	Matte white
5993B420-0016	Matte taupe
5993B483-0016	Matte black
5993B450-0016	Matte mink

^{• 10} years warranty is offered only for ceramic sanitary ware products. • For the prices, please see our price book.



Outline **NEW**

Product code	Description
	Square bowl, Cerafine, 48 cm Without faucet hole, without overflow hole, ceramic waste cover included
5994B403-0016	White
5994B401-0016	Matte white
5994B420-0016	Matte taupe
5994B483-0016	Matte black
5994B450-0016	Matte mink
	017 017 018 008 000 000 000 000 000 000 000 000
	Oval bowl, Cerafine, 60 cm Without faucet hole, without overflow hole, ceramic waste cover included
5995B403-0016	White
5995B401-0016	Matte white
5995B420-0016	Matte taupe
5995B483-0016	Matte black
5995B450-0016	Matte mink
	590 SS SS SS SS SS SS SS SS SS SS SS SS SS

^{• 10} years warranty is offered only for ceramic sanitary ware products. • For the prices, please see our price book.

Designed by Matteo Thun

Singular sophisticated design.

The soft yet elegant lines of Water Jewels Washbasins and their exclusive color options add originality and sophistication to bathrooms of every style.








Water Jewels washbasins are available with platinum, gold and copper colored rims.








The Water Jewels Series washbasins give you the opportunity to choose freely. The round and square washbasins of the series have a width of 40 cm, while the rectangular washbasins have a width of 60 cm.









Product code	Description
4334B003-1361	Bowl, 40 cm
	White For undercounter application 310278 bowl undercounter fixing kit should be ordered separately.
4334B070-0016	Bowl, 40 cm
	Black For undercounter application 310278 bowl undercounter fixing kit should be ordered separately.
4334B043-0016	Bowl, 40 cm
	Terracota-Blue Hand-made There is no VitrAclean or VitrAhygiene option. For undercounter application 310278 bowl undercounter fixing kit should be ordered separately.
4334B049-0016	Bowl, 40 cm
	Terracota-Turquise Hand-made There is no VitrAclean or VitrAhygiene option. For undercounter application 310278 bowl undercounter fixing kit should be ordered separately.
	BOWL COUNTERTOP UNDERCOUNTER
	00 00 00 00 00 00 00 00 00 00
	Built-in faucet

^{• 10} years warranty is offered only for ceramic sanitary ware products. • 2 years warranty is offered for Platinum, Gold, Copper colored products. • For the prices, please see our price book.



vvater Jevve	
Product code	Description
4334B071-0016	Bowl, 40 cm
	Platinum A45148EXP waste set should be ordered separately. A45123EXP trap is recommended. There is no VitrAclean or VitrAhygiene option. For undercounter application 310278 bowl undercounter fixing kit should be ordered separately.
4334B072-0016	Bowl, 40 cm
	Gold A4514823EXP gold colored waste set should be ordered separately. A4512323EXP trap is recommended. There is no VitrAclean or VitrAhygiene option. For undercounter application 310278 bowl undercounter fixing kit should be ordered separately.
4334B073-0016	Bowl, 40 cm
	Copper A4514826EXP copper colored waste set should be ordered separately. A4512326EXP trap is recommended. There is no VitrAclean or VitrAhygiene option. For undercounter application 310278 bowl undercounter fixing kit should be ordered separately.
4334B071-2300 NEW	Bowl, 40 cm
	Platinum lined A45148EXP waste set should be ordered separately. A45123EXP trap is recommended. There is no VitrAclean or VitrAhygiene option. For undercounter application 310278 bowl undercounter fixing kit should be ordered separately.
4334B072-2300 NEW	Bowl, 40 cm
	Gold lined A4514823EXP gold colored waste set should be ordered separately. A4512323EXP trap is recommended. There is no VitrAclean or VitrAhygiene option. For undercounter application 310278 bowl undercounter fixing kit should be ordered separately.
4334B073-2300 NEW	Bowl, 40 cm
	Copper lined A4514826EXP copper colored waste set should be ordered separately. A4512326EXP trap is recommended. There is no VitrAclean or VitrAhygiene option. For undercounter application 310278 bowl undercounter fixing kit should be ordered separately.
	BOWL COUNTERTOP UNDERCOUNTER See Suitt-in faucet

^{• 10} years warranty is offered only for ceramic sanitary ware products. • 2 years warranty is offered for Platinum, Gold, Copper colored products. • For the prices, please see our price book.



Product code	Description
4441B003-1361	Square bowl, 40 cm
	White A45148EXP waste set should be ordered separately. A45123EXP trap is recommended. For undercounter application 310278 bowl undercounter fixing kit should be ordered separately.
4441B071-0016	Square bowl, 40 cm
	Platinum A45148EXP waste set should be ordered separately. A45123EXP trap is recommended. There is no VitrAclean or VitrAhygiene option. For undercounter application 310278 bowl undercounter fixing kit should be ordered separately.
4441B072-0016	Square bowl, 40 cm
	Gold A4514823EXP gold colored waste set should be ordered separately. A4512323EXP trap is recommended. There is no VitrAclean or VitrAhygiene option. For undercounter application 310278 bowl undercounter fixing kit should be ordered separately.
4441B073-0016	Square bowl, 40 cm
	Copper A4514826EXP copper colored waste set should be ordered separately. A4512326EXP trap is recommended. There is no VitrAclean or VitrAhygiene option. For undercounter application 310278 bowl undercounter fixing kit should be ordered separately.
	BOWL COUNTERTOP UNDERCOUNTER 200 988 Built-in faucet 988 988 Built-in faucet 988 988 100 100 100 100 100 100

^{• 10} years warranty is offered only for ceramic sanitary ware products. • 2 years warranty is offered for Platinum, Gold, Copper colored products. • For the prices, please see our price book.



Product code	Description		
4442B003-1361	Rectangular bowl, 60 cm		
	White A45148EXP waste set should be ordered separately. A45123EXP trap is recommended. For undercounter application 310278 bowl undercounter fixing kit should be ordered separately.		
4442B071-0016	Rectangular bowl, 60 cm		
	Platinum A45148EXP waste set should be ordered separately. A45123EXP trap is recommended. There is no VitrAclean or VitrAhygiene option. For undercounter application 310278 bowl undercounter fixing kit should be ordered separately.		
4442B072-0016	Rectangular bowl, 60 cm		
	Gold A4514823EXP gold colored waste set should be ordered separately. A4512323EXP trap is recommended. There is no VitrAclean or VitrAhygiene option. For undercounter application 310278 bowl undercounter fixing kit should be ordered separately.		
4442B073-0016	Rectangular bowl, 60 cm		
	Copper A4514826EXP copper colored waste set should be ordered separately. A4512326EXP trap is recommended. There is no VitrAclean or VitrAhygiene option. For undercounter application 310278 bowl undercounter fixing kit should be ordered separately.		
	BOWL COUNTERTOP UNTERCOUNTER Description	310278	Undercounter installation kit for bowls
0 0 0			

^{• 10} years warranty is offered only for ceramic sanitary ware products. • 2 years warranty is offered for Platinum, Gold, Copper colored products. • For the prices, please see our price book.


Unlimited form tecnology.

Set apart by their slim outline and sharper edges, Infinit washbasins introduce a new style in the bathroom. Perfectly smooth surfaces of Infinit bowls without overflow hole ensure superior hygiene.





















Product code	Description
M58000004000	Memoria square bowl, 40 cm
0	Infinit White siphon cover is included. Trap must be ordered seperately. Built-in faucet
M5800005000	Memoria round bowl, 40 cm
	Infinit White siphon cover is included. Trap must be ordered seperately. Built-in faucet
M5800003000	Memoria TV bowl, 63 cm
	Infinit White siphon cover is included. Trap must be ordered seperately. Built-in faucet Built-in faucet Graph
M58000002000	Memoria oval bowl, 80 cm
	Infinit White siphon cover is included. Trap must be ordered seperately. Built-in faucet

^{• 5} years warranty is offered for infinit products. • VitrAclean and VitrAhygiene are not offered for infinit products. • For the prices, please see our price book



Product code	Description
M5800001000	Memoria rectangular bowl, 80 cm
	Infinit White siphon cover is included. Trap must be ordered seperately.
0	Built-in faucet
M58000012000	Vanity basin, 100 cm
R	Infinit Waste valve is included. Trap should be ordered seperately.
M58000010000	Vanity basin, 120 cm
	Infinit Waste valve is included. Trap should be ordered seperately.
M58000021000	System Infinit vanity basin, 51 cm
	Infinit White syphon cover is included. Trap must be ordered seperately.
M58000022000	System Infinit vanity basin, 71 cm
	Infinit White syphon cover is included. Trap must be ordered seperately.


^{• 5} years warranty is offered for infinit products. • VitrAclean and VitrAhygiene are not offered for infinit products. • For the prices, please see our price book.

Designed by NOA

Both simple and elegant bathroom series.

T4 meet all your expectations in every detail flawlessly and has been designed to offer you the best solutions.







Product code	Description
	Washbasin, 60 cm
4451BX03-0001	One tap hole, with overflow hole
4451BX03-0973	One tap hole, with overflow hole For countertop use
4456BX03-0156	Trap cover
4457BX03-0156	Pedestal
	00
	Washbasin, 70 cm
4452BX03-0001	One tap hole, with overflow hole
4452BX03-0973	One tap hole, with overflow hole For countertop use
4456BX03-0156	Trap cover
4457BX03-0156	Pedestal
	280 024 700 280 01 150 150 150 150 150 150 150
	Washbasin, 90 cm
4454BX03-0001	One tap hole, with overflow hole
4454BX03-0973	One tap hole, with overflow hole For countertop use
4456BX03-0156	Trap cover
4457BX03-0156	Pedestal
	900 280 280 280 280 280 280 280 280 280 2

[•] Sanitary ware products in this page are available in X03 White color only. • 10 years warranty is offered only for ceramic sanitary ware products. • For the prices, please see our price book.



Product code	Description	
	Compact basin, 50x30 cm	
4458BX03-0041	One tap hole, without overflow hole	
4458BX03-0937	One tap hole, without overflow hole For countertop use	
	185 145 08	
4461BX03-0016	Bowl, 60 cm Without tap hole, without overflow hole	
	98 98 98 98 98 98 98 98 98 98	

[•] Sanitary ware products in this page are available in X03 White color only. • 10 years warranty is offered only for ceramic sanitary ware products. • For the prices, please see our price book.

Family

Fashionable function in the bathroom.

The Family Basin is a double sink that is indeed easy to use for the whole family – adults, kids and those with physical limitations hampering their daily cleansing routine.





Family

Product code	Description	
	Multi-functional basin Covered acrylic washbasin plastic syphon	
4445BX03-0001	Ceramic With tap hole, overflow hole A45149EXP waste set should be ordered seperately A45123EXP syphon recommended	
6000001000	Covered acrylic washbasin plastic syphon Clou syphon included	
340-1520	Shelf	
	Waste set and trap cover is included.	

Turkish bath basin

Product code		Description
6503L003-0155	Turkish bath basin	
	405 900 900 900 900 900 900 900 9	30 00 00 00 00 00 00 00 00 00 00 00 00 0
		10 years warranty is offered only for ceramic sanitary ware products. For the prices please see our price book

• Sanitary ware products in this page are available in X03 White color only. • 10 years warranty is offered only for ceramic sanitary ware products. • For the prices, please see our price book.

Nuo

Series of innovative solutions.

Nuo has elegant, functional and minimalist line. It is suitable for use of wall-mounting, as well as counter and furniture tops.







Nuo

Product code	Description
	Washbasin, 50 cm
4431BX03-0001	One tap hole, with overflow hole
4431BX03-0041	One tap hole, without overflow hole
	44 600 100 100 100 100 100 100 100
	Bowl, 50 cm Back side glazed, for countertop use
4431BX03-0631	One tap hole, with overflow hole
4431BX03-0661	One tap hole, without overflow hole
	Countertop use
	Washbasin, 60 cm
4432BX03-0001	One tap hole, with overflow hole
4432BX03-0041	One tap hole, without overflow hole
	000 ±0.00 ±0
	Bowl, 60 cm Back side glazed, for countertop use
4432BX03-0631	One tap hole, with overflow hole
4432BX03-0661	One tap hole, without overflow hole
	Countertop use

[•] Sanitary ware products in this page are available in X03 White color only. • 10 years warranty is offered only for ceramic sanitary ware products. • For the prices, please see our price book.



Nuo

Product code	Description
	Washbasin with two bowls, 130 cm
4433BX03-0001	Two tap holes, with overflow hole
4433BX03-0041	Two tap holes, without overflow hole
	700
	Washbasin with two bowls, 130 cm Back side glazed, for countertop use
4433BX03-0631	Two tap holes, with overflow hole
4433BX03-0661	Two tap holes, without overflow hole
A	700
	Bowl, 50 cm
4436BX03-0012	Without tap hole, with overflow hole
4436BX03-0016	Without tap hole, without overflow hole
	088 500 988 150 150 150 150 150 150 150 150
	Bowl, 60 cm
4434BX03-0012	Without tap hole, with overflow hole
4434BX03-0016	Without tap hole, without overflow hole
	060 061 061 061 061 061 061 061

[•] Sanitary ware products in this page are available in X03 White color only. • 10 years warranty is offered only for ceramic sanitary ware products. • For the prices, please see our price book.

Geo

Different styles in harmony.

Geo washbasins appeals to classic lovers as will as those who want to bring together different styles in harmony. Round, oval and rectangular forms come to life again with Geo washbasins.





Geo

Product code	Description
4421BX03-0016	Round bowl, 38 cm Without tap hole, without overflow hole
	A45148EXP waste set should be ordered separately. A45123EXP syphon is recommended. If requested can be produced with overflow hole.
	380 SS SS SS SS SS SS SS SS SS SS SS SS SS
4423BX03-0016	Oval bowl, 60 cm Without tap hole, without overflow hole
	A45148EXP waste set should be ordered separately. A45123EXP syphon is recommended. If requested can be produced with overflow hole.
	860 (800) (800
4425BX03-0016	Rectangular bowl, 60 cm Without tap hole, without overflow hole
	A45148EXP waste set should be ordered separately. A45123EXP syphon is recommended. If requested can be produced with overflow hole.
	# requested can be produced with overnow hole.
	Oval washbasin, 60 cm
4424BX03-0001	With tap hole, with overflow hole
4424BX03-0041	With tap hole, without overflow hole
	600 88 907 150 150 150 150 150 150 150 150 150 150

[•] Sanitary ware products in this page are available in X03 White color only. • 10 years warranty is offered only for ceramic sanitary ware products. • For the prices, please see our price book.



Geo

Product code	Description	
	Rectangular washbasin, 60 cm	
4426BX03-0001	With tap hole, with overflow hole	
4426BX03-0041	With tap hole, without overflow hole	
	600	

Nuovella

Sharp outlines and cubic forms.

Nuovella basins carry over the same angular theme. Glass countertop and wood or lacquered furniture units with colour options are adaptable to bathrooms of all sizes. The metal towel bar mounted under the basins underline the integrated design concept of Nuovella.



Nuovella

Product code	Description	
4034BX03-0001	Semi-recessed basin, 40 cm One tap hole, with overflow hole	
	min.35 min.35 370 400 150 150 150 150 150 150 150 1	
	Washbasin, 50 cm	
4077BX03-0001	With tap hole, with overflow hole	
4077BX03-0012	Without tap hole, with overflow hole	
4077BX03-X033	3 tap holes (8"), with overflow hole	
340-1210	Towel bar	
	200 200 200 200 200 200 495 480 90 200 495 480 90 480 90 480 90 480 90 480 90 480 90 480 90 480 90 90 90 90 90 90 90 90 90 9	
	Washbasin, 60 cm	
4078BX03-0001	With tap hole, with overflow hole	
4078BX03-0012	Without tap hole, with overflow hole	
4078BX03-X033	3 tap holes (8"), with overflow hole	
340-1220	Towel bar	
	280 280 280 280 280 280 280 280	

Matrix

A perfect fit of the balance.

Matrix offers washbasin options in oval form for narrow bathrooms. The ideal solution to create the bathroom you want!



Matrix

Product code	Description	
5146BX03-0001	Semi recessed basin, 45 cm One tap hole, with overflow hole	
	min.35 min.35 min.35 min.35 280 450 450 450 450 450 450 450 4	

Options

Aesthetic corner formed.

Options offers different basin options, softened corners, a modern touch and brilliantly selected details.







Options

Product code	Description
4324BX03-0012	Bowl, 43 cm Without tap hole, with overflow hole
	For countertop use only
6166BX03-0001	Options bowl, 45 cm With tap hole, with overflow hole
	For countertop use only

[•] Sanitary ware products in this page are available in X03 White color only. • 10 years warranty is offered only for ceramic sanitary ware products. • For the prices, please see our price book.

Kitchen sinks

For stylish kitchens...

Applying its innovative approach to sinks, VitrA brings the hygiene, elegance and simplicity of ceramic into the kitchen with ceramic sinks of different sizes, color and forms.



Under counter one and half compartment sink / White and mink



Under counter single compartment sink / White and mink





White

Matte mink



Kitchen sinks

Product code	Description
5770B003-0755	Sink, 100 cm
	1 bowl, back and front tap holes are semi-punched. With overflow hole. Waste set and trap should be ordered seperately.
	555 284 25 1000 25 470 475 66 66 67 68 68 68 68 68 68 68 68 68 68
5771B003-1408	Sink, 100 cm
	1,5 bowl, back and front tap holes are semi-punched. With overflow hole. Waste set and trap should be ordered seperately
	515 290 340 610 1000
NEW	Undercounter sink, 55 cm 1 bowl, without tap hole, with overflow hole
5935B003-0012	White
5935B050-0012	Matte mink
	545
NEW	Undercounter sink, 55 cm 1.5 bowl, without tap hole, with overflow hole
5936B003-0012	White
5936B050-0012	Matte mink
	385 160

[•] The products on this page are only available in 003 white color. • 10 years warranty is offered only for ceramic sanitary ware products. • For the prices, please see our price book.



Kitchen sinks

Product code	Description
4107B003-0755	Sink, 100 cm
	1 bowl, back and front tap holes are semi-punched. With overflow hole. 424754 sink syphon should be ordered separately.
4081B003-0379	Sink, 100 cm
	1.5 bowl, back and front tap holes are semi-punched. With overflow hole. 311349 sink syphon should be ordered separately.
6109B003-0012	Heavy duty sink, 45 cm
	Without tap hole, with overflow hole
424520	Grid
- TA	Grid must be ordered seperately

[•] The products on this page are only available in 003 white color. • 10 years warranty is offered only for ceramic sanitary ware products. • For the prices, please see our price book.

VitrA makes a difference with hygienic glazing technology in its wall-hung, back-to-wall, close coupled and single WC pan models.









Product code	Description
5693BX03-0075	Mondo wall-hung WC pan
(2,5/4 L)	Additional pipe may be required as to wall thickness.
	Mondo WC seat Duroplast
89-003-001	Detachable metal hinge, top fixing
89-003-009	Soft-closing, detachable metal hinge, top fixing
	220 345 345 360
4449BX03-0075	Bella wall-hung WC pan, 54 cm
(A) (A) (A) (A) (A) (A) (A) (A) (A) (A)	365 90 180 180 180 180 180 180 180 18
100-003-009	Sento-Bella WC seat Duroplast
	Soft-closing, metal hinge, top fixing

- Sanitary ware products in this page are available in X03 White color only. 10 years warranty is offered only for ceramic sanitary ware products. 2 years warranty is offered for WC seat, bidet/urinal lids. For the prices, please see our price book.



Product code	Description
	Sento-Bella WC seat Duroplast
86-003-001	Detachable metal hinge, top fixing
86-003-009	Soft-closing, detachable metal hinge, top fixing, quick release option is available
6	355
5032BX03-0585	Nuova close-coupled WC pan, back-to-wall, 71 cm Universal outlet
5033BX03-0436	Nuova cistern Side inlet
5032BX03-0096	Nuova close-coupled WC pan, back-to-wall, 71 cm Universal outlet
5033BX03-0445	Nuova cistern Bottom inlet
	370 360 360 360 360 360 360 360 36
	Nuova WC seat Duroplast
95-003-001	Detachable metal hinge, top fixing
95-003-009	Soft-closing, detachable metal hinge, top fixing, quick release option is available
	350 220 8

- Sanitary ware products in this page are available in X03 White color only. 10 years warranty is offered only for ceramic sanitary ware products.
 2 years warranty is offered for WC seat, bidet/urinal lids. "R" indicates the quick release system (example code: XX-XXXRXXXX). For the prices, please see our price book.



Product code	Description
5384BX03-0075	Sunrise wall-hung WC pan, 56 cm
(2,5/4 L)	Additional pipe may be required as to wall thickness.
	Sunrise WC seat Duroplast
75-003-001	Detachabe metal hinge, top fixing
75-003-009	Soft-closing, detachabe metal hinge, top fixing, quick release option is available
	352 381 98
7755BX03-0075	Form 300 Rim-ex wall-hung WC pan, 54 cm
5247LX03-0075	Form 300 wall-hung WC pan, 54 cm

- Sanitary ware products in this page are available in X03 White color only. 10 years warranty is offered only for ceramic sanitary ware products.
 2 years warranty is offered for WC seat, bidet/urinal lids. "R" indicates the quick release system (example code: XX-XXXRXXX). For the prices, please see our price book.



Product code	Description
5248LX03-0075	Form 300 wall-hung WC pan, 54 cm Wash-out
	355 00 00 180 180 180 180 180 180 180 180 1
48-003-001	WC seat Duroplast Metal hinge, top fixing
	358 232 375
72-003-309	WC seat Duroplast Soft-closing, detachable metal hinge, top fixing, quick release option is available
	345 223 360
6270LX03-0075	Eura wall-hung WC pan, 56 cm
85-003-019	WC seat Duroplast, soft-closing, detachable metal hinge, top fixing, quick release option is available
3	350 230 09 99

- Sanitary ware products in this page are available in X03 White color only. 10 years warranty is offered only for ceramic sanitary ware products.
 2 years warranty is offered for WC seat, bidet/urinal lids. "R" indicates the quick release system (example code: XX-XXXRXXXX). For the prices, please see our price book.



Product code	Description
08-003-001	WC seat Duroplast, metal hinge, top fixing
	355 217 0 0 0 0 0 0 0 0 0 0 0 0 0 0 0 0 0 0 0
7744BX03-0075	Retro Rim-ex wall-hung WC pan, 52 cm
	Additional pipe may be required as to wall thickness.
5160BX03-0075	Retro wall-hung WC pan, 52 cm
(2,5/4 L)	360
	Retro WC seat Duroplast
74-003-001	Detachable metal hinge, top fixing
74-003-009	Soft closing, detachable metal hinge, top fixing, quick release option is available
	353

- Sanitary ware products in this page are available in X03 White color only. 10 years warranty is offered only for ceramic sanitary ware products.
 2 years warranty is offered for WC seat, bidet/urinal lids. "R" indicates the quick release system (example code: XX-XXXRXXX). For the prices, please see our price book.



Product code	Description
5110LX03-0075	Close-coupled WC pan, open-back, Mix & Match Vertical outlet
	Cistern, Mix & Match
4221LXXX-0112	Side inlet
4221LXXX-0107	Bottom inlet
	Cistern, Mix & Match
6656LX03-0112	Side inlet
6656LX03-0107	Bottom inlet
4232B003-5389	Corner cistern, Mix & Match Bottom inlet, dual flush cistern mechanism is included
	380 380 360 360 360 360 360 360 360 36
	380 360 360 360 360 360 360 360 36
	375 • • • • • • • • • • • • • • • • • • •

- Sanitary ware products in this page are available in X03 White color only. 10 years warranty is offered only for ceramic sanitary ware products. 2 years warranty is offered for WC seat, bidet/urinal lids. For the prices, please see our price book.

Product code	Dans & Didets (IVIIX & IVIAtori) Description
5111LX03-0075	Close-coupled WC pan, open-back, Mix & Match Horizontal outlet
	Cistern, Mix & Match
4221LXXX-0112	Side inlet
4221LXXX-0107	Bottom inlet
	Cistern, Mix & Match
6656LX03-0112	Side inlet
6656LX03-0108	Bottom inlet
4232B003-5389	Corner cistern, Mix & Match Bottom inlet, dual flush cistern mechanism is included
	375 © 290 © 360 125 Side inlet 4221LXXX-0112 4221LXXX-0107
	380 380 360 Side inlet 6656LX03-0112 6656LX03-0108
	375 375 360 360 360 360 4232B003-5389

[•] Sanitary ware products in this page are available in X03 White color only. • 10 years warranty is offered only for ceramic sanitary ware products. • 2 years warranty is offered for WC seat, bidet/urinal lids. • For the prices, please see our price book.



Close-coupled WC pan, open-back, Mix & Match
Horizontal outlet
Cistern, Mix & Match
Side inlet
Bottom inlet
Cistern, Mix & Match
Side inlet
Bottom inlet
375 375 375 375 375 375 375 375 375 375
380 4 290 5 355 Side inlet 5932L003-0108

[•] Sanitary ware products in this page are available in X03 White color only. • 10 years warranty is offered only for ceramic sanitary ware products. • 2 years warranty is offered for WC seat, bidet/urinal lids. • For the prices, please see our price book.



Product code	Description
5821L003-0075	Close-coupled WC pan, open-back, Mix & Match Vertical outlet
	Cistern, Mix & Match
4221LXXX-0112	Side inlet
4221LXXX-0107	Bottom inlet
	Cistern, Mix & Match
5932L003-0112 NEW	Side inlet
5932L003-0107 NEW	Bottom inlet
	375 375 355 355 355 355 355 375 300 300 300 300 300 300 300 30
	380 9 9 1 290 355 Side inlet Standard installation 5932L003-0112

[•] Sanitary ware products in this page are available in X03 White color only. • 10 years warranty is offered only for ceramic sanitary ware products. • 2 years warranty is offered for WC seat, bidet/urinal lids. • For the prices, please see our price book.



Product code	Description
6623L0003-0838	Close-coupled WC pan, open-back, 67 cm, Mix & Match Horizontal outlet
	Cistern, Mix & Match
4221LXXX-0112	Side inlet
4221LXXX-0107	Bottom inlet
4232B003-5389	Corner cistern, Mix & Match Bottom inlet, dual flush cistern mechanism is included
	375 360 360 360 360 360 360 360 360
	375 92 360 375 92 92 92 92 92 92 92 92 92 92

- Sanitary ware products in this page are available in X03 White color only. 10 years warranty is offered only for ceramic sanitary ware products. 2 years warranty is offered for WC seat, bidet/urinal lids. For the prices, please see our price book.

Product code	Dalis & Didets (IVIIX & IVIatCII) Description
	Close-coupled WC pan, back-to-wall, Mix & Match
5930L003-0075	Universal outlet
	Cistern, Mix & Match
4221LXXX-0112	Side inlet
4221LXXX-0107	Bottom inlet
	Cistern, Mix & Match
6656LX03-0112	Side inlet
6656LX03-0107	Bottom inlet
	Cistern, Mix & Match
5932L003-0112 NEW	Side inlet
5932L003-0107 NEW	Bottom inlet
	380 99 350 350 350 350 350 350 350 350
	380 380 350 350 350 350 350 350 350 35
	380 380 350 350 350 350 350 350 360 360 360 360 360 360 360 36

- Sanitary ware products in this page are available in X03 White color only. 10 years warranty is offered only for ceramic sanitary ware products. 2 years warranty is offered for WC seat, bidet/urinal lids. For the prices, please see our price book.



Mix & Match WC pan and cistern compatibility table

WC/Cistern	4221	6656	5932	4232
5110	•	•	•	•
5111	•	•	•	•
5820	•			
5821	•			
6623		•	•	•
5930	•	•	•	
5822	•			

Urinals & seperators

Complete aesthetic and functional integrity.

VitrA offers urinals options that complete aesthetic and functional integrity compatible with different series.









Product code	Description
	Watersmart urinal
4339B003-7215	Mains supply, with timer
4339B003-7214	Battery operated, with timer
4339B003-7213	Mains supply, automatic flush
4339B003-7212	Battery operated, automatic flush
	4339B003-7215
	4339B003-7214
	4339B003-7213
	4339B003-7212

^{• &}quot;XXX" indicates the color. For the colors offered for each suit, see page 310. • 10 years warranty is offered only for ceramic sanitary ware products. • For the prices, please see our price book

Product code	Description	
	New photocell urinal	
5999BX03-5555	Battery operated	
5999BX03-5556	Mains supply	
5999BX03-5557	Battery operated, with VitrAfresh	ucts
5999BX03-5558	Mains supply, with VitrAfresh	anc
424225	Urinal waste cover	Nare ary F
	350 400 Waste outlet Water inlet (OSD) 90 (male) 1/2" 000 000 000 000 000 000 000 0	Sanitary Ware and Complementary Products
(T	350 400 00 295 00 00 00 00 00 00 00 00 00 0	
	350 0 0 0 0 0 0 0 0 0 0 0 0 0 0 0 0 0 0 0	
	350 0 0 0 0 0 0 0 0 0 0 0 0 0 0 0 0 0 0 0	

^{• &}quot;XXX" indicates the color. For the colors offered for each suit, see page 310. • 10 years warranty is offered only for ceramic sanitary ware products. • For the prices, please see our price book.



Product code	Description
	Urinal with integrated electronic flusher Horizontal outlet
4106BXXX-5200	Battery operated
4106BXXX-5291	Mains supply
	400 Waste outlet Water inlet OSO 400 400 400 400 400 400 400
	Urinal
5461BXXX-0199	Back water inlet
5461BXXX-0200	Back water inlet, with urinal lid holes 83-003-009 urinal lid should be ordered seperately
5461BXXX-5330	Urinal with integrated flushing mechanism, battery operated
5461BXXX-5331	Urinal with integrated flushing mechanism, mains supply
5461BXXX-7201	Back water inlet, compatible with Schell flusher
5461BXXX-7202	Back water inlet, with urinal lid holes, compatible with Schell flusher. 83-003-009 urinal lid should be ordered seperately.
	For 1 L flushing 311-28XX urinal flusher should be ordered separately. For 1 L flushing min. 3 bar water pressure is required. Only for 5461BXXX-0199.

^{• &}quot;XXX" indicates the color. For the colors offered for each suit, see page 310. • 10 years warranty is offered only for ceramic sanitary ware products. • For the prices, please see our price book.



Product code	Description
5218B003-0199	Retro urinal, back inlet Without lid holes
	For 1 It flushing 311-28XX urinal flusher should be ordered separately. For 1 It flushing min. 3 bar water pressure is required.
5218B003-6030	Retro urinal, back inlet With lid holes Urinal lid is included
	Compatible with 42-003-001. For 1 It flushing 311-28XX urinal flusher should be ordered separately. For 1 It flushing min. 3 bar water pressure is required.
42-003-001	Retro urinal lid Duroplast, metal hinge, top fixing
	Compatible with 5218.

^{• &}quot;XXX" indicates the color. For the colors offered for each suit, see page 310. • 10 years warranty is offered only for ceramic sanitary ware products. • For the prices, please see our price book.



Product code	Description
4017BXXX-0309	Urinal Back inlet Without lid holes
	For 1 L flushing 311-28XX urinal flusher should be ordered separately. For 1 L flushing min. 3 bar water pressure is required.
	320 320 320 320 320 320 320 320
4017BXXX-6034	Urinal Back inlet With lid holes Urinal lid is included
	For 1 L flushing 311-28XX urinal flusher should be ordered separately. For 1 L flushing min. 3 bar water pressure is required.
	320 320 320 320 320 320 320 320
31-003-001	Urinal lid Duroplast, metal hinge, top fixing
	Compatible with 4017.

^{• &}quot;XXX" indicates the color. For the colors offered for each suit, see page 310. • 10 years warranty is offered only for ceramic sanitary ware products. • For the prices, please see our price book.



Product code	Description
5462BXXX-0309	Urinal Back water inlet
	For 1 L flushing 311-28XX urinal flusher should be ordered separately. For 1 L flushing min. 3 bar water pressure is required.
5462BXXX-1069	Urinal Top water inlet
	For 1 L flushing 311-2521 and urinal flusher should be ordered separately. For 1 L flushing min. 3 bar water pressure is required.
	310 000 000 000 000 000 000 000
6202BXXX-0198	Urinal Top water inlet
	For 1 L flushing min. 3 bar water pressure is required.
	315 088 089 089 089 089 089 089 089
6201BXXX-0198	Urinal Back water inlet
	For 1 L flushing 311-28XX urinal flusher should be ordered separately. For 1 L flushing min. 3 bar water pressure is required.

^{• &}quot;XXX" indicates the color. For the colors offered for each suit, see page 310. • 10 years warranty is offered only for ceramic sanitary ware products. • For the prices, please see our price book.

Product code	Description
6563BXXX-0198	Urinal Horizontal outlet Top water inlet
	For 1 L flushing 311-28XX urinal flusher should be ordered separately. For 1 L flushing min. 3 bar water pressure is required.
	370 370 190 190 190 190 190 190 190 19
6663BXXX-0199	Urinal Horizontal outlet Back water inlet
	For 1 L flushing 311-28XX urinal flusher should be ordered separately. For 1 L flushing min. 3 bar water pressure is required.
	365 365 365 365 365 365 365 365
6902LXXX-0155	Urinal seperator
	345 30
5172LXXX-0155	Urinal seperator
	385 25 -105 -105 -105 -105 -105 -105 -105 -10

^{• &}quot;XXX" indicates the color. For the colors offered for each suit, see page 310. • 10 years warranty is offered only for ceramic sanitary ware products. • For the prices, please see our price book.

Viable options for aesthetic and functional needs.

VitrA ceramic shower trays offers viable options for aesthetic and functional needs on the bathrooms with different forms and the measurement options.









Product code	Description
	Ocean shower tray, 80 cm 80x80x4 cm
5730L003-0578	White
5730L059-0578	Light gray
5730L058-0578	Dark gray
	Ocean shower tray, antislip, 80 cm 80x80x4 cm
5730L303-0578	White
5730L359-0578	Light gray
5730L358-0578	Dark gray
	Outlet diameter is 90 mm 424525 shower tray syphon and 424528 extension pipe should be ordered separately.
300 35 300 300 30 300 br>30	Non-glazed surface S
	Ocean shower tray, 90 cm 90x90x4 cm
5731L003-0578	White
5731L059-0578	Light gray
5731L058-0578	Dark gray
	Ocean shower tray, antislip, 90 cm 90x90x4 cm
5731L303-0578	White
5731L359-0578	Light gray
5731L358-0578	Dark gray
	Outlet diameter is 90 mm 424525 shower tray syphon and 424528 extension pipe should be ordered separately.

^{• 10} years warranty is offered only for ceramic sanitary ware products. • For the prices, please see our price book.

Product code	Description
	Ocean shower tray, 100x80 cm 100x80x4 cm
5732L003-0578	White
5732L059-0578	Light gray
5732L058-0578	Dark gray
	Ocean shower tray, antislip, 100x80 cm 100x80x4 cm
5732L303-0578	White
5732L359-0578	Light gray
5732L358-0578	Dark gray
	Outlet diameter is 90 mm 424525 shower tray syphon and 424528 extension pipe should be ordered separately.
	Ocean shower tray, 120x80 cm 120x80x4 cm
5733L003-0578	White
5733L059-0578	Light gray
5733L058-0578	Dark gray
	Ocean shower tray, antislip, 120x80 cm 120x80x4 cm
5733L303-0578	White
5733L359-0578	Light gray
5733L358-0578	Dark gray
3333	Outlet diameter is 90 mm 424525 shower tray syphon and 424528 extension pipe should be ordered separately.

^{• 10} years warranty is offered only for ceramic sanitary ware products. • For the prices, please see our price book.



Product code	Description
	Ocean shower tray, 120x90 cm 120x90x4 cm
5734L003-0578	White
5734L059-0578	Light gray
5734L058-0578	Dark gray
	Ocean shower tray, antislip, 120x90 cm 120x90x4 cm
5734L303-0578	White
5734L359-0578	Light gray
5734L358-0578	Dark gray
	Outlet diameter is 90 mm 424525 shower tray syphon and 424528 extension pipe should be ordered separately.
1379 333 33 33 33 33 33 33 33 33 33 33 33 3	Non-glazed surface OOOOOOOOOOOOOOOOOOOOOOOOOOOOOOOOOOO
4094LX03-0578	Square shower tray, 80 cm 80x80x7.5 cm
4094L303-0578	Square shower tray, antislip, 80 cm 80x80x7.5 cm
	424525 shower tray syphon and 424528 extension pipe should be ordered separately. Non-glazed surface 800 900 900 900 9000 9000 9000 9000 90
5415LX03-0578	Corner shower tray, 100x80 cm 100x80x7.5 cm
	Outlet diameter is 90 mm 424525 shower tray syphon and 424528 extension pipe should be ordered separately.

^{• 10} years warranty is offered only for ceramic sanitary ware products. • For the prices, please see our price book.

Product code	Description
5415L303-0578	Corner shower tray, antislip, 100x80 cm 100x80x7.5 cm
	Outlet diameter is 60 mm 311315 shower tray syphon should be ordered seperately.
4096LX03-0578	Square shower tray, 90 cm 90x90x7.5 cm
4096L303-0578	Square shower tray, antislip, 90 cm 90x90x7.5 cm
	Outlet diameter is 90 mm 24525 shower tray syphon and 424528 extension pipe should be ordered separately. Non-glazed surface
4097LX03-0578	Corner shower tray, 90 cm 90x90x7.5 cm
	Outlet diameter is 90 mm 424525 shower tray syphon and 424528 extension pipe should be ordered separately.

^{• 10} years warranty is offered only for ceramic sanitary ware products. • For the prices, please see our price book.



Product code	Description
4099LX03-0578	Rectangular shower tray, 120x80 cm 120x80x6.5 cm
4099L303-0578	Rectangular shower tray, antislip, 120x80 cm 120x80x6.5 cm
	Outlet diameter is 90 mm 424525 shower tray syphon and 424528 extension pipe should be ordered separately.
5735L003-0578	Square shower tray, 70 cm 70x70x7.5 cm
5735L303-0578	Square shower tray, antislip, 70 cm 70x70x7.5 cm
	Non-glazed surface 150

^{• 10} years warranty is offered only for ceramic sanitary ware products. • For the prices, please see our price book.

Children products

Special and ergonomic designs for children.

This serie combines design, ergonomics and functionality with VitrA distinction. Aesthetic norms suitable for children.





Children products

Product code	Description
	Frog washbasin, 56 cm Monoblock One tap hole, with overflow hole
6037B003-0001	White
6037B032-0001	Green
	08 560 50 00 00 00 00 00 00 00 00 00 00 00 00
	Frog WC pan, 50 cm Vertical outlet
6047B003-0075	White
6047B032-0075	Green
	390 20 20 20 20 20 20 20 20 20 2
	Frog WC seat Plastic hinge, bottom fixing
27-003-001	White
27-032-001	Green
3	260 163 9

<sup>The color surcharge is an additional 20% of the product's price.
10 years warranty is offered only for ceramic sanitary ware products.
2 years warranty is offered for WC seat, bidet/urinal lids.
For the prices, please see our price book.</sup>

Special Needs Products

Different solutions for different needs.

VitrA bathroom products designed to accomodate seniors and people with special needs are wheelchair accessible and provide enhanced convenience in the bathroom. Also, Special needs products are suitable for public use areas, offering solutions convenient for each bathroom within the healthcare environment with its wide product range.







Special Needs Products











Product code	Description
	S20 special needs washbasin, 60 cm
5289BXXX-0001	With tap hole, with overflow hole
5289BXXX-0012	Without tap hole, with overflow hole
5289BXXX-0016	Without tap hole, without overflow hole
5289BXXX-0041	With tap hole, without overflow hole
	280 010 010 010 010 010 010 010 0
	S20 special needs washbasin, 65 cm
5291BXXX-0001	With tap hole, with overflow hole
5291BXXX-0012	Without tap hole, with overflow hole
5291BXXX-0016	Without tap hole, without overflow hole
5291BXXX-0041	With tap hole, without overflow hole
**	280 300 300 300 300 300 300 300 3
6147BXXX-0001	Special needs washbasin, 60 cm One tap hole, with overflow hole
**	285 0 0 0 0 0 0 0 0 0 0 0 0 0 0 0 0 0 0 0
5966B003-0001 NEW	Asymmetrical washbasin, 80 cm With two tap holes, with overflow hole, A47156EXP thermostatic faucet set is included.
	795 795

^{• &}quot;XXX" indicates the color. For the colors offered for each suit, see page 310. • 10 years warranty is offered only for ceramic sanitary ware products. • For the prices, please see our price book.



Product code	Description
5966B003-7200 NEW	Asymmetrical washbasin, 80 cm With two tap holes, with overflow hole, A47156EXP thermostatic faucet set is included.
*0	280 280 280 280 280 280 280 280
5421BXXX-0075	S50 close-coupled WC pan, open-back, high, 65 cm Universal outlet
	Cistern
5422BXXX-0107	Bottom inlet
5422BXXX-5450	Bottom inlet, dual flush cistern mechanism is included
5422BXXX-0312	Side-back inlet
5422BXXX-5451	Side-back inlet, dual flush cistern mechanism is included
(2,5/4 L)	385 385 385 385 300 175–260 Side inlet Back inlet
5816B003-0087 NEW	Conforma close-coupled WC pan, open-back, 75 cm Universal outlet
	Cistern
5422BXXX-0107	Bottom inlet
5422BXXX-0312	Side-back inlet
	395

- "XXX" indicates the color. For the colors offered for each suit, see page 310. 10 years warranty is offered only for ceramic sanitary ware products. 2 years warranty is offered for WC seat, bidet/urinal lids. For the prices, please see our price book.

Product code	Description
5817B003-0087 NEW	Conforma Rim-ex close-coupled WC pan, open-back, 65 cm Universal outlet
	Cistern
5422BXXX-0107	Bottom inlet
5422BXXX-0312	Side-back inlet
	395 • • • • • • • • • • • • • • • • • • •
NEW	Conforma close-coupled WC pan, back-to-wall, 65 cm Universal outlet
5818B003-0096	Water connection from side
5818B003-0585	Concealed water connection
	Cistern
5422BXXX-0107	Bottom inlet
5422BXXX-0312	Side-back inlet
	395 98 165 195 Bottom inlet Side inlet Back inlet

- "XXX" indicates the color. For the colors offered for each suit, see page 310. 10 years warranty is offered only for ceramic sanitary ware products. 2 years warranty is offered for WC seat, bidet/urinal lids. For the prices, please see our price book.



Product code	Description
5814BX03-0087	Conforma special needs single WC pan, open back, high, 48 cm Horizontal outlet
5815BX03-0087	Conforma special needs single WC pan, open-back, high, 48 cm Wash out, horizontal outlet
5810BX03-0075	Conforma special needs Rim-ex wall-hung WC pan, high, 70 cm
5811BX03-0075	Conforma special needs wall-hung WC pan, high, 70 cm Wash out

- "XXX" indicates the color. For the colors offered for each suit, see page 310. 10 years warranty is offered only for ceramic sanitary ware products.
 2 years warranty is offered for WC seat, bidet/urinal lids. "R" indicates the quick release system (example code: XX-XXXRXXX). For the prices, please see our price book.

Product code	Description
5813BX03-0075	Conforma special needs wall-hung WC pan, high, 70 cm
(2,5/4 L)	
5812BX03-0075	Conforma special needs WC pan, high, 54 cm
	S50 WC seat Duroplast
72-0XX-311	With basic hinge system
72-0XX-301	Detachable metal hinge, top fixing
72-0XX-309	Soft-closing, detachable metal hinge, top fixing, quick release option is available.
	345 225 24 4 4 4 360
84-003-019	WC seat Duroplast, soft-closing, detachable metal hinge, top fixing, quick release option is available.
	355

- "XXX" indicates the color. For the colors offered for each suit, see page 310. 10 years warranty is offered only for ceramic sanitary ware products. 2 years warranty is offered for WC seat, bidet/urinal lids. For the prices, please see our price book.



Product code	Description
115-003-006	Special needs WC seat Duroplast Crossbar metal hinge, top fixing
	356
115-003-506	Special needs WC seat Duroplast Crossbar metal hinge, top fixing, only ring
	356 236- 236- 236-

^{• &}quot;XXX" indicates the color. For the colors offered for each suit, see page 310. • 10 years warranty is offered only for ceramic sanitary ware products. • 2 years warranty is offered for WC seat, bidet/urinal lids. • For the prices, please see our price book.

Special equipments / Stainless steel

Product code	Description
320-4020 NEW	Multifunctional grab bar, 60 cm
	685 620 540 635
320-4021 NEW	Multifunctional grab bar, 80 cm
	880
320-4022 NEW	Multifunctional grab bar, 100 cm
	1000
320-4026 NEW	Freestanding grab bar

[•] For the prices, please see our price book.

Special equipments / Stainless steel

Product code	Description
320-1131	Adjustable mirror
320-3010	Grab rail, 60 cm
	Ø80
320-3012	135° angled grab rail
	280
320-3011	90° angled grab rail
	600
320-3014	Hinged arm grab rail

[•] For the prices, please see our price book.

Special equipments / Stainless steel

Product code	Description
320-3013	90° angled wall-floor grab rail
	835 500 135 135
320-3015	Hinged shower seat without support leg
	499 315 440
320-3016	Hinged shower seat with support leg
	315 410

[•] For the prices, please see our price book.



Special equipments

Product code	Description
320-1010	Grab bar With anti-slip pattern
**	
320-1020	135° grab rail With anti-slip pattern
*6	423
320-1030	WC grab rail With anti-slip pattern
320-1080	Hinged shower canvas seat Without support leg
320-1140	Hinged shower canvas seat with polyurethane cushion Without support leg
	470 57 370 450

[•] For the prices, please see our price book.

Special equipments

Product code	Description
320-1090	Support leg for the shower seat
	46075
320-1100	Baby care unit
	25 1000

VitrA

Complementary products

Seat & Lids 273-276
Cistern Mechanisms 277-280
Flushers 281-283
Concealed Cisterns & Control Panels 284-306

Complementary products

Various alternatives from VitrA.

VitrA supplementary products make user's life easier with various alternatives.





Seats & lids / Duroplast soft-closing WC seats

Product code	Description
84-003-019	Universal WC seat Model 1-Oval form Duroplast, soft-closing, detachable metal hinge, top fixing, quick release option is available.
3	355 235 235 235 235 235 355
85-003-019	Universal WC seat Model 2-Round form Duroplast, soft-closing, detachable metal hinge, top fixing, quick release option is available.
3	350 230 9 9 9
110-003-019	Universal Slim WC seat Model 2-Round form Duroplast, soft-closing, detachable metal hinge, top fixing, quick release option is available.
	364 230 100 24 25 25 26 27

^{• 2} years warranty is offered for WC seats and bidet/urinal lids. • "R" indicates the quick release system (example code: XX-XXXRXXX). • For the prices, please see our price book.



Seats & lids / Duroplast standard WC seats

Product code	Description
	Universal WC seat Model 1-Oval form Duroplast
115-003-001	Metal hinge, bottom fixing
115-003-003	Metal hinge, top fixing
	356 236 366 366
115-003-006	Special needs WC seat Model 1-Oval form Duroplast Crossbar metal hinge, top fixing
	356 236 366 366
115-003-506	Special needs WC seat Model 1-Oval form Duroplast Crossbar metal hinge, top fixing, only ring
	356 236 236 236 236

^{• 2} years warranty is offered for WC seats and bidet/urinal lids. • For the prices, please see our price book.



Seats & lids / Thermoplastic soft-closing WC seats

Product code	Description
98-003-019	Universal WC seat Model 1-Oval form Thermoplastic, soft-closing, plastic hinge, top fixing
	355 235 235 25 27
101-003-019	Universal WC seat-Round form Model 2-Round form Thermoplastic, soft-closing, plastic hinge, top fixing
	350 230 230 365

^{• 2} years warranty is offered for WC seats and bidet/urinal lids. • For the prices, please see our price book.

Seats & lids / Thermoplastic WC seats

Product code	Description
	WC seat Model 1-Oval form Thermoplastic
23-003-001	Metal hinge, bottom fixing
23-003-002	Plastic hinge, bottom fixing
	370 231 231 4
	WC seat Model 1-Oval form Thermoplastic
18-003-001	Metal hinge, top fixing
18-003-002	Plastic hinge, top fixing
	365 -240 -240 -240 -240 -240 -240

^{• 2} years warranty is offered for WC seats and bidet/urinal lids. • For the prices, please see our price book.



Product code	Description
330-4110	Cistern mechanism (3/6 L) Dual flush, bottom inlet
	3/8" clean water connection is required. Easy installation for back to wall close-coupled WC pans. Min. 70 cm flexible hose is recommended.
330-4210	Cistern mechanism (2.5/4 L) Dual flush, bottom inlet
	3/8" clean water connection is required. Easy installation for back to wall close-coupled WC pans. Min. 70 cm flexible hose is recommended.
330-2010	Cistern mechanism (3/6 L) Dual flush, bottom inlet
	3/8" clean water connection is required.

^{• 5} years warranty is offered only for cistern mechanisms. • For the prices, please see our price book.

Product code	Description
330-2020	Cistern mechanism (3/6 L) Dual flush, side inlet
	3/8" clean water connection is required.
330-1610	Cistern mechanism (2.5/4 L) Dual flush, bottom inlet
	3/8" clean water connection is required.
330-1620	Cistern mechanism (2.5/4 L) Dual flush, side inlet
	3/8" clean water connection is required.

^{• 5} years warranty is offered only for cistern mechanisms. • For the prices, please see our price book.



Product code	Description
330-1210	Cistern mechanism Single flush, bottom inlet
	3/8" clean water connection is required.
330-1220	Cistern mechanism Single flush, side inlet
	3/8" clean water connection is required.
330-1410	Cistern mechanism Single flush, bottom inlet
	3/8" clean water connection is required.

^{• 5} years warranty is offered only for cistern mechanisms. • For the prices, please see our price book.



Product code	Description
330-1510	Cistern mechanism Single pull-up flush valve, bottom inlet
	3/8" clean water connection is required.
330-1231	Cistern mechanism Front operated flush valve, bottom inlet
	96 948 90 90 15

^{• 5} years warranty is offered only for cistern mechanisms. • For the prices, please see our price book.



Flushers

Product code	Description
	Electronic concealed flusher
310-2810	Mains supply, chrome plated, 2/4 L
310-2811	Battery operated, chrome plated, 2/4 L
310-2820	Mains supply, black glass, 2/4 L
310-2821	Battery operated, black glass, 2/4 L
311-2810	Mains supply, chrome plated, 1 L
311-2811	Battery operated, chrome plated, 1 L
311-2820	Mains supply, black glass, 1 L
311-2821	Battery operated, black glass, 1 L
pr Sales	160 02 100 100 100 100 100 100 100
	Electronic concealed flusher
310-2910	Mains supply, shiny chrome, 2/4 L
310-2911	Mains supply, matte chrome, 2/4 L
310-2912	Mains supply, black, 2/4 L
310-2920	Battery operated, shiny chrome, 2/4 L
310-2921	Battery operated, matte chrome, 2/4 L
310-2922	Battery operated, black, 2/4 L
311-2910	Mains supply, shiny chrome, 1 L
311-2911	Mains supply, matte chrome, 1 L
311-2912	Mains supply, black, 1 L
311-2920	Battery operated, shiny chrome, 1 L
311-2921	Battery operated, matte chrome, 1 L
311-2922	Battery operated, black, 1 L
ViteA	min 900

[•] For the prices, please see our price book.

Flushers

Product code	Description
310-3310	Pressurised concealed urinal flusher Chrome
900	125 20 20 20 20 20 20 20 20 20 20 20 20 20
310-2340	Electronic exposed urinal flusher Battery operated
	For top inlet urinals
	Pressurised exposed urinal flusher
310-2521	2/4 L
311-2521	1L
	For top inlet urinals
310-1511	Pressurised concealed WC flusher Single flush
	For wall-hung WC pans

[•] For the prices, please see our price book.



Flushers

Product code	Description
310-3210	Pressurised concealed WC flusher Stainless steel panel Matte chrome Dual flush
The state of the s	3/4" clean water coonection is required.
310-1531	Pressurised exposed WC flusher For single WC pans.
	00/-000 +0.000
310-1521	Pressurised concealed squatting pan flusher Chrome
C C	3/4" water inlet is needed
310-1540	Pressurised exposed squatting pan flusher Chrome Without connection spiral
	3/4" water inlet is needed.

[•] For the prices, please see our price book.

VitrA concealed cistern and control panels

Superior quality and compatibility.

Thanks to their expanding range of new products, VitrA Concealed Cisterns and Control Panels offer the dual benefit of high quality and new design choices.









Loop O





Loop R

LoopT





Elegance

Select

Mechanical panels come in an abundance of models, colors and materials, offering a wider range of compatible choices for every concealed cistern model.







Supports up to 400 kg



Product code	Description
	Standard installation set, for wall-hung WC pans With adjustable thick metal bracket
748-1850-01	Adjusted to 3/6 L
748-1850-02	Adjusted to 2,5/4 L
	Suitable for wall-hung WC pans Includes thick metal brackets to adjust height easily For suitable wall application, refer to page 315 Front operated Mechanic Pneumatic usage is also available Dual flush Please refer to page 315 for compatible panels.
	Standard installation set, for wall-hung WC pans With adjustable thin metal brackets
748-1851-01	Adjusted to 3/6 L
748-1851-02	Adjusted to 2,5/4 L
	 Suitable for wall-hung WC pans Includes thin metal brackets to adjust height easily For suitable wall application, refer to page 315 Front operated Mechanic Pneumatic usage is also available Dual flush Please refer to page 315 for compatible panels.
	470 45

- 5 years warranty is offered only for front operated concealed cisterns but 2 years warranty is offered only for electronic controlled concealed cisterns.

 Refer to pages 316-317 for compatible WC pan.

 For the prices, please see our price book.



Product code	Description
	Standard installation set, for wall-hung WC pans
748-1800-01	Adjusted to 3/6 L
748-1800-02**	Adjusted to 2,5/4 L
	Suitable for wall-hung WC pans Without metal brackets For suitable wall application, refer to page 315 Front operated Mechanic Pneumatic usage is also available Dual flush Please refer to page 315 for compatible panels.
748-1700-01	Standard installation set, for squatting pans
740 1700 01	Adjusted to 3/6 L
= 111 = 111	 Suitable for squatting pans For suitable wall application, refer to page 315 Front operated Mechanic Pneumatic usage is also available Dual flush Please refer to page 315 for compatible panels.
	650 026 050 000 000 000 000 000 000 000 000 00

- 5 years warranty is offered only for front operated concealed cisterns but 2 years warranty is offered only for electronic controlled concealed cisterns.

 Refer to pages 316-317 for compatible WC pan.

 For the prices, please see our price book.



Product code	Description
	Standard installation set, for floor standing WC pans
748-1720-01	Adjusted to 3/6 L
748-1720-02**	Adjusted to 2,5/4 L
	Suitable for floor standing single WC pans For suitable wall application, refer to page 315 Front operated Mechanic Pneumatic usage is also available Dual flush Please refer to page 315 for compatible panels.
	Standard installation set, for back-to-wall WC pans
748-1730-01	Adjusted to 3/6 L
748-1730-02**	Adjusted to 2,5/4 L
	 Suitable for back-to-wall WC pans For suitable wall application, refer to page 315 Front operated Mechanic Pneumatic usage is also available Dual flush Please refer to page 315 for compatible panels.
	## ## ## ## ## ## ## ## ## ## ## ## ##

- 5 years warranty is offered only for front operated concealed cisterns but 2 years warranty is offered only for electronic controlled concealed cisterns.

 Refer to pages 316-317 for compatible WC pan.

 For the prices, please see our price book.



Concealed cisterns / Rapid installation sets (8 cm)

Product code	Description
	Rapid installation set, for wall-hung WC pans Wall mounted
748-5800-01	Adjusted to 3/6 L
748-5800-02**	Adjusted to 2,5/4 L
	• Suitable for wall-hung WC pans • For suitable wall application, refer to page 315 • Front operated • Mechanic • Pneumatic usage is also available • Dual flush Please refer to page 315 for compatible panels.
	Rapid installation set, for wall-hung WC pans Metal profile mounted
748-5801-01	Adjusted to 3/6 L
748-5801-02**	Adjusted to 2.5/4 L
	 Suitable for wall-hung WC pans For suitable wall application, refer to page 315 Front operated Mechanic Pneumatic usage is also available Dual flush Please refer to page 315 for compatible panels.
	535 G/2 0 45 VIRA 180/230 220 200 2110
300-1022	Wall connection kit

- 5 years warranty is offered only for front operated concealed cisterns but 2 years warranty is offered only for electronic controlled concealed cisterns.

 Refer to pages 316-317 for compatible WC pan.

 For the prices, please see our price book.



Concealed cisterns / Rapid installation sets (8 cm)

Product code	Description
	Rapid installation set, for wall-hung WC pans Floor mounted
748-4800-01	Adjusted to 3/6 L
748-4800-02**	Adjusted to 2,5/4 L
	• Suitable for wall-hung WC pans • For suitable wall application, refer to page 315 • Front operated • Mechanic • Pneumatic usage is also available • Dual flush Please refer to page 315 for compatible panels.
	Rapid installation set (floor mounted) for wall-hung WC pans Back-to-back cisterns
748-5850-01	Adjusted to 3/6 L
748-5850-02**	Adjusted to 2,5/4 L
	 Suitable for wall-hung WC pans For suitable wall application, refer to page 315 Front operated Mechanic Pneumatic usage is also available Dual flush Consisting of 2 concealed cisterns Please refer to page 315 for compatible panels.
	front operated concealed cisterns but 2 years warranty is offered only for electronic controlled concealed cisterns.

- 5 years warranty is offered only for front operated concealed cisterns but 2 years warranty is offered only for electronic controlled concealed cisterns.

 Refer to pages 316-317 for compatible WC pan.

 For the prices, please see our price book.



Concealed cisterns / Standard installation sets-VitrA Pro

Product code	Description
	Standard installation set, for wall-hung WC pans-with thick metal brackets
750-1850-01	Adjusted to 3/6 L
750-1850-02**	Adjusted to 2.5/4 L
	 Suitable for wall-hung WC pans Includes thick metal brackets to adjust height easily For suitable wall application, refer to page 315 Front operated Mechanic Pneumatic usage is also available Dual flush Extra durability for assembly Easy assembly More quite flushing & filling functions Please refer to page 315 for compatible panels.
	Standard installation set, for wall-hung WC pans-with thin metal brackets
750-1851-01	Adjusted to 3/6 L
750-1851-02**	Adjusted to 2.5/4 L
	Suitable for wall-hung WC pans Includes thin metal brackets to adjust height easily For suitable wall application, refer to page 315 Front operated Mechanic Pneumatic usage is also available Dual flush Extra durability for assembly Easy assembly More quite flushing & filling functions Please refer to page 315 for compatible panels.

- 5 years warranty is offered only for front operated concealed cisterns but 2 years warranty is offered only for electronic controlled concealed cisterns.

 Refer to pages 316-317 for compatible WC pan.

 For the prices, please see our price book.



Concealed cisterns / Rapid installation sets-VitrA Pro

Product code	Description
	Rapid installation set, for wall-hung WC pans Wall mounted
750-5800-01	Adjusted to 3/6 L
750-5800-02**	Adjusted to 2.5/4 L
	Suitable for wall-hung WC pans For suitable wall application, refer to page 315 Front operated Mechanic Pneumatic usage is also available Dual flush Extra durability for assembly Easy assembly More quite flushing & filling functions Please refer to page 315 for compatible panels.
	Rapid installation set, for wall-hung WC pans Metal profile mounted
750-5801-01	Adjusted to 3/6 L
750-5801-02**	Adjusted to 2.5/4 L
VIDA	 Suitable for wall-hung WC pans For suitable wall application, refer to page 315 Front operated Mechanic Pneumatic usage is also available Dual flush Extra durability for assembly Easy assembly More quite flushing & filling functions Please refer to page 315 for compatible panels.
	20 230 230 230 230 230 200 200 200 200 2

- 5 years warranty is offered only for front operated concealed cisterns but 2 years warranty is offered only for electronic controlled concealed cisterns.

 Refer to pages 316-317 for compatible WC pan.

 For the prices, please see our price book.



Product code	Description
	Standard installation set, for wall-hung WC pans
742-1850-01	Adjusted to 3/6 L
742-1850-02	Adjusted to 2,5/4 L
	Suitable for wall-hung WC pans Includes thick metal brackets to adjust height easily For suitable wall application, refer to page 315 Front operated Mechanic Dual flush Please refer to page 315 for compatible panels.
	Standard installation set, for wall-hung WC pans
742-1851-01	Adjusted to 3/6 L
742-1851-02	Adjusted to 2,5/4 L
	 Suitable for wall-hung WC pans Include adjustable thin metal brackets For suitable wall application, refer to page 315 Front operated Mechanic Dual flush Please refer to page 315 for compatible panels.
	415 75 120 1000 1000 1000 1000 1000 1000 1000

- 5 years warranty is offered only for front operated concealed cisterns but 2 years warranty is offered only for electronic controlled concealed cisterns.

 Refer to pages 316-317 for compatible WC pan.

 For the prices, please see our price book.



Product code	Description
	Standard installation set, for wall-hung WC pans
742-1800-01	Adjusted to 3/6 L
742-1800-02**	Adjusted to 2,5/4 L
	 Suitable for wall-hung WC pans Without metal brackets For suitable wall application, refer to page 315 Front operated Mechanic Dual flush Please refer to page 315 for compatible panels.
	415 min.15 max.60 120 1000 180/230 230 180/230 230 1000
742-1700-01	Standard installation set, for squatting pans Adjusted to 3/6 L
	 Suitable for squatting pans For suitable wall application, refer to page 315 Front operated Mechanic Dual flush Please refer to page 315 for compatible panels.
(415 min.15 mox.60 WITH 45 mox.60 120 mox.60 1000 1

- 5 years warranty is offered only for front operated concealed cisterns but 2 years warranty is offered only for electronic controlled concealed cisterns.

 Refer to pages 316-317 for compatible WC pan.

 For the prices, please see our price book.



Product code	Description
	Standard installation set, for floor standing WC pans
742-1720-01	Adjusted to 3/6 L
	Suitable for floor standing single WC pans For suitable wall application, refer to page 315 Front operated Mechanic Dual flush Please refer to page 315 for compatible panels.
	Standard installation set, for back-to-wall WC pans
742-1730-01	Adjusted to 3/6 L
742-1730-02	Adjusted to 2,5/4 L
	 Suitable for back-to-wall WC pans For suitable wall application, refer to page 315 Front operated Mechanic Dual flush Please refer to page 315 for compatible panels.
	415 75 120 1000 1000 1000 1000 1000 1000 1000 1000 1000 1000 1000 1000

- 5 years warranty is offered only for front operated concealed cisterns but 2 years warranty is offered only for electronic controlled concealed cisterns.

 Refer to pages 316-317 for compatible WC pan.

 For the prices, please see our price book.



Product code	Description
	Standard installation set, for wall-hung WC pans Additional height adjustment to locate bottom of control panel 88 to 98 cm from the finished floor
742-1750-01	Adjusted to 3/6 L
742-1750-02	Adjusted to 2,5/4 L
	• Suitable for wall-hung WC pans • For suitable wall application, refer to page 315 • Front operated • Mechanic • Dual flush Please refer to page 315 for compatible panels.

^{• 5} years warranty is offered only for front operated concealed cisterns but 2 years warranty is offered only for electronic controlled concealed cisterns.

• Refer to pages 316-317 for compatible WC pan.

• For the prices, please see our price book.



Product code	Description
	Rapid installation set, for wall-hung WC pans Wall mounted
742-5800-01	Adjusted to 3/6 L
742-5800-02	Adjusted to 2,5/4 L
	• Suitable for wall-hung WC pans • For suitable wall application, refer to page 315 • Front operated • Mechanic • Dual flush Please refer to page 315 for compatible panels.
	Rapid installation set, for wall-hung WC pans Metal profile mounted
742-5801-01	Adjusted to 3/6 L
742-5801-02	Adjusted to 2,5/4 L
The state of	 Suitable for wall-hung WC pans For suitable wall application, refer to page 315 Front operated Mechanic Dual flush Please refer to page 315 for compatible panels.
(490 75 75 1000 1000 1000 1000 1000 1000 1000 1000 1000 1000 1000 1000 1000 1000 1000 1000 1000 1000 1000
300-1022	Wall connection kit

- 5 years warranty is offered only for front operated concealed cisterns but 2 years warranty is offered only for electronic controlled concealed cisterns.

 Refer to pages 316-317 for compatible WC pan.

 For the prices, please see our price book.



Product code	Description
	Rapid installation set (floor mounted) for wall-hung WC pans
742-4800-01	Adjusted to 3/6 L
742-4800-02**	Adjusted to 2,5/4 L
	Suitable for wall-hung WC pans For suitable wall application, refer to page 315 Front operated Mechanic Dual flush Please refer to page 315 for compatible panels.
	Rapid installation set (floor mounted) for wall-hung WC pans Back-to-back cisterns
742-5850-01	Adjusted to 3/6 L
742-5850-02**	Adjusted to 2,5/4 L
	Suitable for wall-hung WC pans For suitable wall application, refer to page 315 Front operated Mechanic Dual flush Consisting of 2 concealed cisterns Please refer to page 315 for compatible panels.
(h)	505 150

- 5 years warranty is offered only for front operated concealed cisterns but 2 years warranty is offered only for electronic controlled concealed cisterns.

 Refer to pages 316-317 for compatible WC pan.

 For the prices, please see our price book.



Product code	Description
760-5805-01 NEW	Rapid installation set (Pre-wall gypsumplate) 85 cm height, assembly to wall Adjusted to 3/6 L
VitrA	• Suitable for wall-hung WC pans • For suitable wall application, refer to page 315 • Front operated • Mechanic • Dual flush Please refer to page 315 for compatible panels. min.155 max.210 73 min.85 max.120

^{• 5} years warranty is offered only for front operated concealed cisterns but 2 years warranty is offered only for electronic controlled concealed cisterns.

• Refer to pages 316-317 for compatible WC pan.

• For the prices, please see our price book.



Product code	Description
	Twin ² control panel ABS, plastic
748-0101	White+Chrome button
748-0102	White+Gold button
748-0111	Black+Chrome button
748-0112	Black+Gold button
	Pneumatic control Compatible with 748-XXXX-XX and 750-XXXX-XX concealed cisterns.
	- 244
	Twin ² control panel ABS, plastic
748-0100	White
748-0180	Chrome plated
748-0185	Matte chrome plated
748-0120	Gold
	Pneumatic control Compatible with 748-XXXX-XX and 750-XXXX-XX concealed cisterns.

^{• 5} years warranty is offered only for front operated concealed cisterns but 2 years warranty is offered only for electronic controlled concealed cisterns.
• For the prices, please see our price book.



Product code	Description
	Select control panel (glass) ABS, glass
740-1100	White
740-1101	Black
740-1104	White-Gold buttons
740-1105	Black-Gold buttons
	Compatible with 742-XXXX-XX, 748-XXXX-XX and 750-XXXX-XX concealed cisterns.
	Select control panel (stainless steel) ABS, metal
740-1121	Chrome
740-1120	Gold
- with	Mechanic control Compatible with 742-XXXX-XX, 748-XXXX-XX and 750-XXXX-XX concealed cisterns.
	Elegance control panel
740-1380	Chrome
740-1320	Gold
740-1386	Antifingerprint-Bacteria protection - Matte chrome
	Compatible with 742-XXXX-XX, 748-XXXX-XX and 750-XXXX-XX concealed cisterns.

^{• 5} years warranty is offered only for front operated concealed cisterns but 2 years warranty is offered only for electronic controlled concealed cisterns.
• For the prices, please see our price book.

Product code	Description
	Sirius control panel ABS, plastic
740-0400	Shiny white
740-0411	Matte black
740-0480	Chrome plated
740-0485	Matte chrome plated
740-0486	Antifingerprint-Bacteria protection - Matte chrome
	Compatible with 742-XXXX-XX, 748-XXXX-XX and 750-XXXX-XX concealed cisterns.
O O VIIA	
	Sirius control panel ABS, plastic
740-0420	White, Gold
740-0421	Black, Gold
740-0422	Shiny chrome, Gold
740-0423	Matte chrome, Gold
740-0424	Gold
740-0425	Gold, Matte chrome
00	Compatible with 742-XXXX-XX, 748-XXXX-XX and 750-XXXX-XX concealed cisterns.

^{• 5} years warranty is offered only for front operated concealed cisterns but 2 years warranty is offered only for electronic controlled concealed cisterns.
• For the prices, please see our price book.



Product code	Description
	Loop O control panel ABS, plastic
740-0500	Shiny white
740-0511	Matte black
740-0580	Chrome plated
740-0585	Matte chrome plated
740-0586	Antifingerprint-Bacteria protection - Matte chrome
	Mechanic control Compatible with 742-XXXX-XX, 748-XXXX-XX and 750-XXXX-XX concealed cisterns.
	Loop O single flush control panel ABS, plastic
740-1000	Shiny white
740-1011	Matte black
740-1080	Chrome plated
740-1085	Matte chrome plated
740-1086	Antifingerprint-Bacteria protection - Matte chrome
	Mechanic control Compatible with 742-XXXX-XX, 748-XXXX-XX and 750-XXXX-XX concealed cisterns.
, ma	

^{• 5} years warranty is offered only for front operated concealed cisterns but 2 years warranty is offered only for electronic controlled concealed cisterns.
• For the prices, please see our price book.

Product code	Description
	Loop R control panel ABS, plastic
740-0600	Shiny white
740-0611	Matte black
740-0680	Chrome plated
740-0685	Matte chrome plated
740-0686	Antifingerprint-Bacteria protection - Matte chrome
	Mechanic control Compatible with 742-XXXX-XX, 748-XXXX-XX and 750-XXXX-XX concealed cisterns.
Vite	
	Loop T control panel ABS, plastic
740-0700	Shiny white
740-0711	Matte black
740-0780	Chrome plated
740-0785	Matte chrome plated
740-0786	Antifingerprint-Bacteria protection - Matte chrome
	Mechanic control Compatible with 742-XXXX-XX, 748-XXXX-XX and 750-XXXX-XX concealed cisterns.
VIVA	
740-0940	Loop O metal control panel Stainless steel Mechanic control Antivandal
	Mechanic control Compatible with 742-XXXX-XX, 748-XXXX-XX and 750-XXXX-XX concealed cisterns.

- 5 years warranty is offered only for front operated concealed cisterns but 2 years warranty is offered only for electronic controlled concealed cisterns.
 For the prices, please see our price book.



Concealed cisterns / Photocell control panels (8 cm & VitrA Pro)

Product code	Description
NEW	VitrA Pro photocelled control panel
748-1420	Gold
748-1421	Shiny chrome
748-1440	Brushed chrome-Matte chrome
749-1421	Shiny chrome
749-1440	Brushed chrome
VMA	Compatible with 748-XXXX-XX and 750-XXXX-XX 12 cm concealed cisterns. 749-1421, 749-1440 can be used only with 7743B4XX-1598 wall-hung WC, 300-1021 installation set should be ordered for electrical connection and must be installed during wall application.
	Loop T photocell control panel For 8 cm & VitrA Pro concealed cisterns
740-0880	Chrome plated
740-0885	Matte chrome plated
749-0880	Shiny chrome plated
749-0885	Matte chrome plated
	Compatible with 748-XXXX-XX and 750-XXXX-XX concealed cisterns. 749-0880, 749-0885 can be used only with 7743B4XX-1598 wall-hung WC. 300-1021 installation set should be ordered for electrical connection and must be installed during wall application.
300-1021	Installation set, for electrical connection

^{• 5} years warranty is offered only for front operated concealed cisterns but 2 years warranty is offered only for electronic controlled concealed cisterns.
• For the prices, please see our price book.



Concealed cisterns / Photocell control panels (12 cm)

Product code	Description
NEW	VitrA Pro photocelled control panel
742-1420	Gold
742-1421	Shiny chrome
742-1440	Brushed chrome-Matte chrome
743-1421	Shiny chrome
743-1440	Brushed chrome
VANA	Compatible with 748-XXXX, 750-XXXX 8 cm concealed cisterns. 743-1421, 743-1440 can be used only with 7743B4XX-1598 wall-hung WC. 300-1021 installation set should be ordered for electrical connection and must be installed during wall application.
	Loop T photocell control panel For 12 cm concealed cisterns
742-0880	Chrome plated
742-0885	Matte chrome plated
743-0880	Shiny chrome
743-0885	Matte chrome
	Compatible with 742-XXXX-XX concealed cisterns. 743-0880, 743-0885 can be used only with 7743B4XX-1598 wall-hung WC. 300-1021 installation set should be ordered for electrical connection and must be installed during wall application.
300-1021	Installation set, for electrical connection

^{• 5} years warranty is offered only for front operated concealed cisterns but 2 years warranty is offered only for electronic controlled concealed cisterns.
• For the prices, please see our price book.

Technical info

Sanitary ware and complementary Products icon guide	308
VitrA Clean	309
VitrA Hygiene	309
Sanitary ware colors	310
WC with bidet function product codes	311
WC seats & urinal lids compatible with	
WC pans & urinals	312-314
Concealed cistern installation guide	315
Concealed cistern compatible with wall-hung WC pans and single WC pans	316-317
Cistern mechanisms compatible with close-coupled WC's	318-319
Flushers compatible with WC pans	320
Flushers compatible with squatting pans	321
Flushers compatible with urinals	322
Special need's equipments compatible with products	323



Sanitary ware and complementary products icon guide



Water saving

Developed by VitrA with special bowl structures and low-flow internal mechanisms, the 2,5/4 L water conserving WC pan provide efficient flushing with less water and are certified for lowest water consumption by EU standards. When used together with VitrA concealed cisterns, these WC pan can reduce water consumption by up to 70 %.



Green building certification

These products fulfill Green building certification (LEED, BREEAM and DGNB) criteria with their environmentally-friendly features including lower environmental footprint, water, conservation and the use of local materials, as well as life cycle assessment (LCA), environmental product declaration (EPD) and sustainable forestry (FSC), certificates. They are recommended for projects aiming for a Green building certification.



Special needs

VitrA bathroom products designed to accomodate seniors and people with special needs are wheelchair accessible and provide enhanced convenience in the bathroom.



Rim-ex

The smoothly attractive rimless WC pan Rim-ex prevents germ proliferation and offers superior hygiene thanks to its innovative design. Tests undertaken by the Akdeniz University show Rim-ex is 95 % more hygienic as compared to standard WC pans.



Easy installation

Easy and quick installation with innovative applications.



VitrAclean

Limescale is persistent in most bathrooms. VitrAclean technology is a special double-glazing process that makes washbasins, WC pans, urinals and bidets water repellent. No harsh chemical cleaning agents are needed to keep them beautifully stain-free for years.



VitrAhygiene

VitrAhygiene is a unique glazing process developed by VitrA to prevent germ proliferation in the moist bathroom environment. From washbasins to WC pans, bidets or urinals, sanitary ware produced with VitrAhygiene technology offer superior hygiene to users throughout the products' lifetime.

[•] Eczacibaşı Building Materials Co. reserves the right to make technical modifications and alter colors without prior notice.







Thanks to its double glazing technology. VitrAclean keeps sanitary ware sparkling clean and looking their best for years and eliminates the need for strang cleaning agents.

Applicable to ceramic sanitary ware products including washbasin, WCs and bidets.



VitrAhygiene's anti-bacteriel glaze contains silver particles that reduce bacterial growth, offering 99.9% resistance to germs. Bathtubs and shower trays are made of Lucite Care antibacterial acrylic plates to enhance hygiene.

Applicable to ceramic sanitary ware products including washbasins, WCs, urinals, bidets, bathtubs and showertrays.



Sanitary ware colors

	003 White	001 Matte White	020 Matte Taupe	050 Matte Mink	095 Pergamon	070 Black	083 Matte Black	603 Hygiene
MEMORIA	•	•	•				•	
İSTANBUL	•					•		
OUTLINE	•	•	•	•			•	
FRAME	•	•	•			•	•	
WATER JEWELS	•					•		
T4	•							•
ARIA	•							
METROPOLE	•							•
NEST TRENDY	•							
NEST	•							
SENTO	•							
SHIFT	•							
SERENADA	•							
D-LIGHT	•							
S50	•				•			•
ZENTRUM	•							
S20	•				•			
NORMUS	•							
ARKITEKT	•				•			•
SINGLE WASHBAS	SINS							
NUO	•							•
GEO	•							•
MATRIX	•							•
OPTIONS	•							
NUOVELLA	•							
FORM 300	•							
SINGLE WC PANS								
MONDO	•							
BELLA	•							
SENTO	•							•
NUOVA	•							
SUNRISE	•							•
FORM 500	•							•
FORM 300	•							
EURA	•							
RETRO	•							
WC SEATS								
DUROPLAST	•							
NUVOPLAST	•							

• Eczacıbaşı Building Materials Co. reserves the right to make technical modifications and alter colors without prior notice.

- The countertop and bowl Frame washbasins are produced with white, matte white, black and matte black.
- The Frame half monoblock washbasins are produced with white and black colours.
- Frame vanity basins are produced with white and matte taupe colours.
- Frame wall-hung WC is produced with white, matte taupe and black colours
- In Water Jewels serie, just 4334 washbasin is produced with black colour
- In this colour table, the combination of colour and the serie is shown with (•). The blank parts shows that there is no production of this combination
- For ceramic sanitary ware, for VitrAClean feature, the first number of colour code should changed with "4". For VitrAhygiene feature, the first number of colour code should changed with "6"; for both VitrAClean and VitrAHygiene feature, the first number should changed with "7"
- The shower trays and squatting pans are produced with 003 white and 603 Hygiene white
- To order Duroplast WC seats with VitrAhygiene feature the first number of colour code should changed with "6". (There is no VitrAhygiene feature for nuvoplast and polyster wc seats)



WC with bidet function product codes

SERIE	FORM CODE	WC with BIDET FUNCTION PRODUCT CODE
	5885	5885B403-0090
MEMORIA	5885	5885B401-0090
IVIEIVIUNIA	5885	5885B483-0090
	5885	5885B420-0090
İSTANBUL	4518	4518B403-0090
ISTANDOL	4518	4518B470-0090
	7743	7743B403-0090
	7743	7743B401-0090
	7743	7743B420-0090
	7743	7743B470-0090
FRAME	7743	7743B483-0090
THAIVIL	7743	7743B403-1598
	7743	7743B401-1598
	7743	7743B420-1598
	7743	7743B470-1598
	7743	7743B483-1598
	6275	6275B003-0088
	6285	6285B003-0088
ARIA	4270	4270B003-0088
	6233	6233B003-0088
	5802	5802B003-0090
	5677	5677B003-0092
	5677	5677B003-0610
	5678	5678B003-0090
	5671	5671B003-0090
	7672	7672B003-0090
	7672	7672B003-1084
	7672	7672B003-1087
METROPOLE	7672	7672B003-1584
METROPOLE	7672	7672B003-1587
	7672	7672B003-1085
	5676	5676B003-0090
	5676	5676B003-1084
	5676	5676B003-1087
	5676	5676B003-1584
	5676	5676B003-1587
	5676	5676B003-1085
	5138	5138B003-0090
	5176	5176B003-0090
	5176	5176B003-1084
	5176	5176B003-1087
	5176	5176B003-1584
	5176	5176B003-1587
NEST	5176	5176B003-1085
	5173	5173B003-0090
	5173	5173B003-1084
	5173	5173B003-1087
	5173	5173B003-1584
	5173	5173B003-1587
	5173	5173B003-1085

FORM CODE	WC with BIDET FUNCTION PRODUCT CODE
5987	5987B003-0092
5987	5987B003-0610
5985	5985B003-0090
7748	7748B003-0090
4448	4448B003-0090
4337	4337B003-0090
7742	7742B003-0090
4392	4392B003-1298
4379	4379B003-0090
	4160B003-0088
	4164B003-0088
	4164B003-0090
	5913B003-0610
	5913B003-0010
	5912B003-0610
	5912B003-0092
	5915B003-0088
	5914B003-0088
	5911B003-0850
	5911B003-0830
	5910B003-0850 5910B003-1478
	5745B003-0088
	5321L003-0088
	5421B003-0088
	5746B003-0610
	5332L003-0610
	5332L003-0092
	5323L003-0088
	5323L003-0090
	5369L003-0088
	5369L003-0090
	5956B003-0090
	7740B003-0850
	5955B003-0090
	5318L003-0850
	5319L003-0850
	5424L003-0088
	5427L003-0092
	5427L003-0610
	5320L003-0850
	5780L003-0092
	5780L003-0610
5789	5789L003-0088
5781	5781L003-0088
EZOE	5795L003-0850
5795	
5795	5785L003-0850 5788L003-088
	5987 5987 5987 5987 5985 7748 4448 4337 7742 4392 4379 4160 4164 4164 5913 5912 5912 5912 5915 5914 5911 5910 5910 5745 5321 5421 5746 5332 5323 5323 5369 5369 5956 7740 5955 5318 5319 5424 5427 5427 5320 5780 5780 5780 5789

SERIE	FORM CODE	WC with BIDET FUNCTION PRODUCT CODE
	5512	5512L003-0092
	5512	5512L003-0610
	5510	5510L003-0088
	5511	5511L003-0088
	5513	5513L003-0088
S20	5520	5520L003-0088
	5520	5520L003-0090
	7741	7741B003-0850
	5507	5507L003-0868
	5506	5506L003-0868
	7749	7749B003-0850
	6623	6623L003-0088
	5575	5575L003-0088
	6875	6875L003-0088
ARKİTEKT	6553	6553L003-0252
	6107	6107L003-0850
	5959	5959L003-0850
	6105	6105L003-0850
	6858	6858L003-0212
NORMUS	6855	6855L003-1065
	5091	5091L003-0850
	5693	5693B003-0090
	4449	4449B003-0090
	5032	5032B003-0610
	5032	5032B003-0010
	5384	5384B003-0850
	7755	7755B003-0850
	5247	5247L003-0850
	5248	5248L003-0850
SINGLE WC PANS	6270	6270L003-0850
& BIDETS	7744	7744B003-0850
	5160	5160B003-0850
	5110	5110L003-0088
	5111	5111L003-0088
	5820	5820L003-0088
	5821	5821L003-0088
	6623	6623L003-0088
	5930	5930L003-1512
CHILDREN PRODUCTS	6047	6047B003-0088
111000013	6047	6047B032-0088
	5421	5421B003-0088
	5816	5816B003-0593
	5817	5817B003-0088
	5818	5818B003-0092
SPECIAL NEED'S	5818	5818B003-0610
	5815	5815B003-0593
	5810	5810B003-0850
	5811	5811B003-0850
	5813	5812B003-0850
	5812	5813B003-0850

 ^{10%} price difference for WC with bidet function is applied for WC's above Sento series (including Sento).
 Eczacıbaşı Building Materials Co. reserves the right to make technical modifications and alter colors without prior notice.



WC seats & urinal lids compatible with WC pans & urinals

		DURO	PLAST					NUVOPLAST		WOODEN
	PRODUCT CODE	Soft-o	losing	Metal	l hinge	Plastic hinge	Soft-closing	Plastic hinge	Metal hinge	Metal hinge
MEMORIA	5885	106-0XX-009		106-0XX-001						
İSTANBUL*	4518	166-XXX-X09								
ISTANDUL	4254	66-XXX-X09								
FRAME	7743	96-003-009		96-003-001						
WATER JEWELS	4328	59-XXX-009		59-XXX-001						
	4470	76-003-009		76-003-001						
T4*	4465	76-003-009		76-003-001						
14	7743	96-003-009		96-003-001						
	4464	76-003-009		76-003-001						
	6275			115-003-003						37-013-3X1
	6285			115-003-003						37-013-3X1
ARIA	4270			115-003-003						37-013-3X1
	6233			115-003-003						37-013-3X1
	5802			115-003-003						37-013-3X1
	5671	90-003-009	102-003-009	90-003-001						
	5678	90-003-009	102-003-009	90-003-001						
METROPOLE	7672	90-003-009	102-003-009	90-003-001						
	5676	90-003-009	102-003-009	90-003-001						
	5677	90-003-009	102-003-009	90-003-001						
	5138	89-003-009		89-003-001						
NEST	5173	89-003-009		89-003-001						
INEOI	5176	89-003-009		89-003-001						
	5140	89-003-009		89-003-001						
	4379	91-003-009		91-003-001						
	4392	91-003-009		91-003-001						
SHIFT	4395	91-003-009		91-003-001						
	4393	91-003-009		91-003-001						
	7742	91-003-009		91-003-001						
SERENADA	4160									92-013-001
SENEINADA	4164									92-013-001
	5910	103-003-009	104-003-009		104-003-001					
	5911	103-003-009	104-003-009		104-003-001					
D-LIGHT	5912	103-003-009	104-003-009		104-003-001					
D-LIGHT	5913	103-003-009	104-003-009		104-003-001					
	5914	103-003-009	104-003-009		104-003-001					
	5915	103-003-009	104-003-009		104-003-001					
	5321	72-XXX-309		48-XXX-001						
	5332	72-XXX-309		48-XXX-001						
	5318	72-XXX-309		48-XXX-001						
	5955	72-XXX-309		72-XXX-301						
	5319	72-XXX-309		48-XXX-001						
	5349	72-XXX-309		72-XXX-301	72-XXX-311					
	5424	72-XXX-309		72-XXX-301	72-XXX-311					
	5427	72-XXX-309		72-XXX-301	72-XXX-311					
S50	5323	72-XXX-309		48-XXX-001						
	5304	72-XXX-309		48-XXX-001						
	5320	72-XXX-309		72-XXX-301	72-XXX-311					
	7740	72-XXX-309	110-XXX-009	72-XXX-301						
	5956	72-XXX-309	110-XXX-009	72-XXX-301						
	5369	72-XXX-309		72-XXX-301	72-XXX-311					
	5745	72-XXX-309	85-XXX-009	48-XXX-001						
	5421	72-XXX-009		48-XXX-001						
	5746	72-XXX-309	85-XXX-009	48-XXX-001						

 $[\]ensuremath{^{*}}\mbox{Vitr}\mbox{Ahygiene}$ is offered only in 003 White colored WC seats.

[•] Eczacibaşı Building Materials Co. reserves the right to make technical modifications and alter colors without prior notice



WC seats & urinal lids compatible with WC pans & urinals

	DRODUCT CODE	DUROPLAST					NUVOPLAST		WOODEN
	PRODUCT CODE	Soft-closing	Meta	l hinge	Plastic hinge	Soft-closing	Plastic hinge	Metal hinge	Metal hinge
	5780	94-XXX-009	94-XXX-001						
	5795	94-XXX-009	94-XXX-001						
ZENTRUM	5785	94-XXX-009	94-XXX-001						
ZENTRUIVI	5789	94-XXX-009	94-XXX-001						
	5781	94-XXX-009	94-XXX-001						
	5788	94-XXX-009	94-XXX-001						
	5505	77-XXX-009	77-XXX-001	87-XXX-001					
	5507	77-XXX-009	77-XXX-001	87-XXX-001					
	5506	77-XXX-009	77-XXX-001	87-XXX-001					
	5520	77-XXX-009	77-XXX-001	87-XXX-001					
	5512	77-XXX-009	77-XXX-001	87-XXX-001					
	5510	77-XXX-009	77-XXX-001	87-XXX-001					
	5511	77-XXX-009	77-XXX-001	87-XXX-001					
020*	5513	77-XXX-009	77-XXX-001	87-XXX-001					
S20*	5298	77-XXX-009	77-XXX-001	87-XXX-001					
	5293-0088	77-XXX-009	88-XXX-001						
	5293-1023		79-003-003						
	5293-0845		79-003-003						
	5298-0075	77-XXX-009	88-XXX-001						
	5298-0850	77-XXX-009	88-XXX-001						
	5298-0672		79-003-003						
	5298-0845		79-003-003						
	6575	84-003-019							
	6858	84-003-019	05-003-001						
	6888	84-003-019	05-003-001			98-003-009	23-XXX-002		
NORMUS	6859	84-003-019	05-003-001			98-003-009			
	6860	84-003-019	05-003-001				23-XXX-002		
	6855	84-XXX-009	115-XXX-001				23-XXX-002	23-XXX-001	
	5091	84-003-019	05-XXX-001			98-003-009			
	6442	84-XXX-009	115-XXX-001				23-XXX-002	23-XXX-001	
	6441	84-XXX-009	115-XXX-001				23-XXX-002	23-XXX-001	
	6623	84-XXX-019							
	6875	84-XXX-019							
	6553	84-XXX-019				98-003-009			
ARKiTEKT*	7741	84-XXX-009							
AUVIIEVI.	6105		25-XXX-001						
	6995	84-XXX-019	28-003-002			98-003-009			
	6107	84-XXX-009	115-XXX-001			98-003-009	23-XXX-002	23-XXX-001	
	5195	44-003-009							
	5575		115-XXX-001			98-003-009	23-XXX-002	23-XXX-001	
	5196	84-XXX-019							

^{*}VitrAhygiene is offered only in 003 White colored WC seats.

[•] Eczacıbaşı Building Materials Co. reserves the right to make technical modifications and alter colors without prior notice.

WC seats & urinal lids compatible with WC pans & urinals

	DDODUCT CODE	DURO	PLAST					NUVOPLAST		WOODEN
	PRODUCT CODE	Soft-o	losing	Metal	hinge	Plastic hinge	Soft-closing	Plastic hinge	Metal hinge	Metal hinge
	4337	86-003-009	100-003-009	86-003-001						
	5693	89-003-009		89-003-001						
	4448	86-003-009	100-003-009	86-003-001						
	7748	86-003-009	100-003-009	86-003-001						
	4449	86-003-009	100-003-009	86-003-001						
	5987	86-003-009	100-003-009	86-003-001						
	5988	86-003-009	100-003-009	86-003-001						
	5160	74-003-009		35-003-001						
	5216	74-003-009		74-003-001						
	5648	74-003-009		74-003-001						
DIALOLE VALO DANIO	5161	74-003-009		35-003-001						
SINGLE WC PANS	7744	74-003-009		35-003-001						
	5030	95-003-009		95-003-001						
	5985	86-003-009	100-003-009	86-003-001						
	5032	95-003-009		95-003-001						
	7755	110-XXX-009								
	5247	72-XXX-309		72-XXX-301	48-XXX-001					
	5959	84-XXX-XXX		115-XXX-001			98-003-009	23-XXX-002	23-XXX-001	
	5248	72-XXX-309		72-XXX-301	48-XXX-001					
	5384	75-003-009		75-003-001						
	4305	97-XXX-009		97-XXX-001	53-003-001					
	6270	08-003-001								
URINALS	4017				31-003-001					
UNIINALS	5218				42-003-001					
CHILDREN PRODUCTS	6047				27-XXX-001					
	5810	84-XXX-XXX		115-XXX-006	115-XXX-506					
	5811	84-XXX-XXX		115-XXX-006	115-XXX-506					
	5812	84-XXX-XXX		115-XXX-006	115-XXX-506					
CONFORMA	5813	84-XXX-XXX		115-XXX-006	115-XXX-506					
(Special Need's)	5814	84-XXX-XXX		115-XXX-006	115-XXX-506					
	5815	84-XXX-00X		115-XXX-006	115-XXX-506					
	5816	84-XXX-00X		115-XXX-006	115-XXX-506					
	5817	84-XXX-00X		115-XXX-006	115-XXX-506					
	5818	84-XXX-00X		115-XXX-006	115-XXX-506					

^{*}VitrAhygiene is offered only in 003 White colored WC seats.



Concealed cistern installation guide

					APPLICATION W	/ALLS		SUITABLE CON	ITROL PANELS	
	PRO	DUCT CODE	SUITABLE WC PANS	IN-WALL	PRE-WALL (Gypsumplate coverage)	LIGHT WEIGHT CONSTRUCTION WALLS (Gypsumplate coverage)	740-01XX 740-02XX	740-04XX 740-05XX 740-06XX 740-07XX 740-09XX 740-10XX 740-11XX 740-13XX	740-08XX	742-08XX
	740 748	1800-01 1800-02	Wall-hung WC pans	•			•	•	•	
	742	1800-01 1800-02	Wall-hung WC pans	•				•		•
	740 748 750	1850-01 1850-02	Wall-hung WC pans	•			•	•	•	
SZ	742	1850-01 1850-02	Wall-hung WC pans	•				•		•
STANDARD MOUNTING CONCEALED CISTERNS	740 748 750	1851-01 1851-02	Wall-hung WC pans	•			•	•	•	
ONCEAL	742	1851-01 1851-02	Wall-hung WC pans	•				•		•
NTING C	740 748	1700-01	Squatting pans	•			•	•		
RD MOU	742	1700-01	Squatting pans	•				•		
STANDA	740 748	1720-01 1720-02	Single WC pans	•			•	•	•	
	742	1720-01 1720-02	Single WC pans	•				•		•
	740 748	1730-01 1730-02	Back-to-wall WC pans	•			•	•	•	
	742	1730-01 1730-02	Back-to-wall WC pans	•				•		•
	742	1750-01 1750-02	Wall-hung WC pans	•				•		•
	740 748 750	5800-01 5800-02	Wall-hung WC pans		•		•	•	•	
CISTERNS	742	5800-01 5800-02	Wall-hung WC pans		•			•		•
ALED CISTE	740 748 750	5801-01 5801-02	Wall-hung WC pans		•		•	•	•	
RAPID MOUNTING CONCEALED	742	5801-01 5801-02	Wall-hung WC pans		•			•		•
UNTING	740 748	4800-01 4800-02	Wall-hung WC pans			•	•	•	•	
APID MC	742	4800-01 4800-02	Wall-hung WC pans			•		•		•
<u>~</u>	740 748	5850-01 5850-02	Wall-hung WC pans			•	•	•	•	
	742	5850-01 5850-02	Wall-hung WC pans			•		•		•

[•] Eczacıbaşı Building Materials Co. reserves the right to make technical modifications and alter colors without prior notice.

Concealed cistern compatible with wall-hung WC pans and single WC pans

		CONCEALED CISTERN																
				2.	5/4 L CO	OMPATIBLE PROD	DUCTS						3,	6 L CC	MPATIBLE PROD	UCTS		
	PRODUCT CODE	For back-to-wall WC pans	For single WC pans	For wall-hung WC pans	For wall-hung WC pans	For wall-hung WC pans	For wall-hung WC pans	For wall-hung WC pans	For wall-hung WC pans	For squatting pans	For single WC pans	For back-to-wall WC pans	For wall-hung WC pans	For wall-hung WC pans	Forwall-hung WC pans	Forwall-hung WC pans	For wall-hung WC pans	For wall-hung WC pans
		742-1730-02 748-1730-02	742-1720-02 748-1720-02	742-1750-02	742-1800-02 748-1800-02	742-1850-02 742-1851-02 748-1850-02 748-1851-02 750-1850-02	742-5800-02 748-5800-02 748-5801-02 750-5800-02 750-5801-02	742-4800-02 748-4800-02	742-5850-02 748-5850-02	742-1700-01 748-1700-01	742-1720-01 748-1720-01	742-1730-01 748-1730-01	742-1750-01	742-1800-01 748-1800-01	742-1850-01 742-1851-01 748-1850-01 748-1851-01 750-1851-01	742-5800-01 742-5801-01 748-5800-01 748-5801-01 750-5800-01	742-4800-01 748-4800-01	742-5850-01 748-5850-01
MEMORIA	5884												•	•	•	•	•	•
IVILIVIONIA	5885												•	•	•	•	•	•
WATER JEWELS	4328												•	•	•	•	•	•
	4464			•	•	•	•	•	•				•	•	•	•	•	•
T4	4465	•										•						
	7743												•	•	•	•	•	•
ARIA	5802												•	•	•	•	•	•
ANIA	5674												•	•	•	•	•	•
	5676			•	•	•	•	•	•				•	•	•	•	•	•
METROPOLE	7672												•	•	•	•	•	•
METROPOLE	5671			•	•	•	•	•	•				•	•	•	•	•	•
	5678	•										•						
	5173			•	•	•	•	•	•				•	•	•	•	•	•
NEST	5176												•	•	•	•	•	•
	5138											•						
	4393	•										•						
	4392			•	•	•	•	•	•				•	•	•	•	•	•
SHIFT	4379			•	•	•	•	•	•				•	•	•	•	•	•
	7742			•	•	•	•	•	•				•	•	•	•	•	•
SERENADA	4164	•										•						
D. LIGHT	5910			•	•	•	•	•	•									
D-LIGHT	5911												•	•	•	•	•	•
	5318												•	•	•	•	•	•
	5319												•	•	•	•	•	•
	5955												•	•	•	•	•	•
	5956												•	•	•	•	•	•
S50	5323											•						
	5304										•							
	5320												•	•	•	•	•	•
	7740												•	•	•	•	•	•
	5369	•										•						
	5785			•	•	•	•	•	•				•	•	•	•	•	•
ZENTRUM	5788	•										•						
	5795												•	•	•	•	•	•
	5505			•	•	•	•	•	•				•	•	•	•	•	•
	5507			•	•	•	•	•	•				•	•	•	•	•	•
S20	5506												•	•	•	•	•	•
	5298			•	•	•	•	•	•				•	•	•	•	•	•
	5520	•																
	6858										•							
	6888										•							
NORTHIA	6859										•							
NORMUS	6860												•	•	•	•	•	•
	6855												•	•	•	•	•	•
	5091												•	•	•	•	•	•

[•] Eczacıbaşı Building Materials Co. reserves the right to make technical modifications and alter colors without prior notice.



Concealed cistern compatible with wall-hung WC pans and single WC pans

									CONCEALED CISTERN										
				2.5	5/4 L C	OMPATIBLE PROD	OUCTS						3,	/6 L CC	MPATIBLE PROD	UCTS			
	PRODUCT CODE	For back-to-wall WC pans	For single WC pans	For wall-hung WC pans	For wall-hung WC pans	For wall-hung WC pans	For wall-hung WC pans	For wall-hung WC pans	For wall-hung WC pans	For squatting pans	For single WC pans	For back-to-wall WC pans	For wall-hung WC pans	For wall-hung WC pans	For wall-hung WC pans	For wall-hung WC pans	For wall-hung WC pans	For wall-hung WC pans	
		742-1730-02 748-1730-02	742-1720-02 748-1720-02	742-1750-02	742-1800-02 748-1800-02	742-1850-02 742-1851-02 748-1850-02 748-1851-02 750-1851-02	742-5800-02 748-5800-02 748-5801-02 750-5800-02 750-5801-02	742-4800-02 748-4800-02	742-5850-02 748-5850-02	742-1700-01 748-1700-01	742-1720-01 748-1720-01	742-1730-01 748-1730-01	742-1750-01	742-1800-01 748-1800-01	742-1850-01 742-1851-01 748-1850-01 748-1851-01 750-1851-01	742-5800-01 742-5801-01 748-5800-01 748-5801-01 750-5800-01	742-4800-01 748-4800-01	742-5850-01 748-5850-01	
	6105												•	•	•	•	•	•	
	7741												•	•	•	•	•	•	
	6107												•	•	•	•	•	•	
	6875											•							
ARKİTEKT	6553										•								
	6995										•		•	•	•	•	•	•	
	6814-0054									•									
	5950-0054									•									
	5951-0054									•									
	4448			•	•	•	•	•	•				•	•	•	•	•	•	
	4449			•	•	•	•	•	•				•	•	•	•	•	•	
	5693			•	•	•	•	•	•										
	7748												•	•	•	•	•	•	
	4337			•	•	•	•	•	•										
	5160			•	•	•	•	•	•				•	•	•	•	•	•	
	5648												•	•	•	•	•	•	
	5030												•	•	•	•	•	•	
SINGLE WC	5216												•	•	•	•	•	•	
PANS	7744												•	•	•	•	•	•	
	5985											•							
	7755												•	•	•	•	•	•	
	5247												•	•	•	•	•	•	
	5248												•	•	•	•	•	•	
	5384			•	•	•	•	•	•				•	•	•	•	•	•	
	6270												•	•	•	•	•	•	
	4305												•	•	•	•	•	•	
CHILDREN PRODUCTS	6047										•								
COMFORMA																			
	5810												•	•	•	•	•	•	
	5811												•	•	•	•	•	•	
SPECIAL	5812												•	•	•	•	•	•	
NEEDS	5813			•	•	•	•	•	•				•	•	•	•	•	•	
	5814		•								•								
	5815		٠								•								

[•] Eczacıbaşı Building Materials Co. reserves the right to make technical modifications and alter colors without prior notice.



Cistern mechanisms compatible with close-coupled WC's

	WC PAN / CISTERN			IECHANISM DE INLET				MECHANISM TOM INLET	1	PULL-UP	OTHERS
		3/6 L	6	i L	2.5/4 L	3/6 L	6	i L	2.5/4 L	6 L	
_	4470B003-0096/4471BX03-5294					330-2010/330-4110			330-1610/330-4210		
T4	4470B003-0585/4471BX03-5294					330-2010/330-4110			330-1610/330-4210		
	6275BX03-0075/6455B003-0519										330-123
	6275BX03-0075/6455B003-0107					330-2010/330-4110					
ARIA	6285BX03-0075/6455B003-0519										330-123
	6285BX03-0075/6455B003-0107					330-2010/330-4110				330-1510	
METROPOLE	5677BX03-0096/4471BX03-5294					330-2010/330-4110			330-1610/330-4210		
111211101 022	5140B003-0585/5141B003-0312				330-1620						
NEST	5140B003-0585/5141B003-0128				330-1620						
NEOT	5140B003-0096/5141B003-0107				000 1020				330-1610/330-4210		
	5987BX03-XXXX/5639BX03-0108					330-2010			000 1010/000 1210		
	5987BX03-XXXX/5639BX03-1253	330-2022				000 2010					
SENTO -	5988BX03-0075/5639BX03-0108	330-2022				330-2010					
	5988BX03-0075/5639BX03-1253	330-2022				330-2010					
	4395B003-0096/4396B003-5294	330-2022									31118
SHIFT	4395B003-0090/4390B003-5294										
	4160B003-0075/4161B003-0107	330-2010									31118
SERENADA											
	4160B003-0075/4161B003-0112	330-1020			220 1222		220 4042		220 1610/202 4612		
	5912BX03-XXXX/5916B003-0108	330-2020			330-1620		330-1210		330-1610/330-4210		
D-LIGHT	5913BX03-XXXX/5916B003-0108	330-2020			000 4000		330-1210		000 4040/000 4040		
	5914BX03-XXXX/5916B003-0108	330-2020			330-1620		330-1210		330-1610/330-4210		
	5915BX03-XXXX/5916B003-0108	330-2020					330-1210				
	5321LXXX-0075/5422LXXX-0107								330-1610/330-4210		
	5321LXXX-0075/5422LXXX-0312				330-1620						
	5421LXXX-0075/5422LXXX-0107								330-1610/330-4210		
	5421LXXX-0075/5422LXXX-0312				330-1620						
	5332LXXX-0096/5422LXXX-0107								330-1610/330-4210		
	5332LXXX-0585/5422LXXX-0312				330-1620						
S50	5427LXXX-0096/5428LXXX-0107								330-1610/330-4210		
	5427LXXX-0585/5428LXXX-0312				330-1620						
	5424LXXX-0075/5428LXXX-0107								330-1610/330-4210		
	5424LXXX-0075/5428LXXX-0312				330-1620						
	5745BX03-0075/5422BXXX-0107					330-2010/330-4110					
	5746BX03-0585/5422BXXX-0107					330-2010/330-4110					
	5349BXXX-0585/5422BXXX-0107								330-1610/330-4210		
	5349BXXX-0585/5422BXXX-0312				330-1620						
	5780LX03-0585/5783L003-0107					330-2010/330-4110	330-1210	330-1410	330-1610/330-4210		
ZENTRUM	5781LX03-0075/5783L003-0107					330-2010/330-4110	330-1210	330-1410	330-1610/330-4210		
	5789LX03-0075/5783L003-0107										
	5512LXXX-0096/5514LXXX-0107								330-1610/330-4210		
	5512LXXX-7200/5514LXXX-0312				330-1620						
	5510LXXX-0075/5514LXXX-0107								330-1610/330-4210		
	5510LXXX-0075/5514LXXX-0312				330-1620						
000	5511LXXX-0075/5514LXXX-0107								330-1610/330-4210		
S20	5511LXXX-0075/5514LXXX-0312				330-1620						
	5513LXXX-0075/5514LXXX-0107								330-1610/330-4210		
	5513LXXX-0075/5514LXXX-0312				330-1620						
	5293LXXX-XXXX/5422BXXX-0107								330-1610/330-4210		
	5293LXXX-XXXX/5422BXXX-0312				330-1620						
NODA	6575LX03-0075/6656LX03-0112	330-1020									
NORMUS	6575LX03-0075/6656LX03-0107	330-2010									
	6442LXXX-0313/6211LXXX-0312		330-1220	330-1420							
	6442LXXX-0313/6211LXXX-0107	1				330-2010/330-4110	330-1210	330-1410		330-1510	
	6441LXXX-0313/6211LXXX-0312	330-2020	330-1220	330-1420							
ARKITEKT	6441LXXX-0313/6211LXXX-0107	222 2020				330-2010/330-4110	330-1210	330-1410		330-1510	
	6623LXXX-0838/4221LXXX-0112	330-1020				230 20 10/000 4710	300 1210	300 1410		300 1010	
	6623LXXX-0838/4221LXXX-0107	330-2010									

[•] Eczacıbaşı Building Materials Co. reserves the right to make technical modifications and alter colors without prior notice.



Cistern mechanisms compatible with close-coupled WC's

	WC PAN / CISTERN			IECHANISM DE INLET				MECHANISM TTOM INLET		PULL-UP 6 L	OTHERS
		3/6 L	6	L	2.5/4 L	3/6 L	6	3 L	2.5/4 L	O L	
	5032BX03-0585/5033BX03-0436	330-1020									
SINGLE WC	5032BX03-0096/5033BX03-0445					330-2010/330-4110	330-1210				
PANS	5161BX03-0585/5162BX03-0312	330-1020									
	5161BX03-0096/5162BX03-0107					330-2010/330-4110	330-1210				
	5512LXXX-0096/5514LXXX-0107								330-1610/330-4210		
	5512LXXX-7200/5514LXXX-0312				330-1620						
	5510LXXX-0075/5514LXXX-0107								330-1610/330-4210		
	5510LXXX-0075/5514LXXX-0312				330-1620						
000	5511LXXX-0075/5514LXXX-0107								330-1610/330-4210		
S20	5511LXXX-0075/5514LXXX-0312				330-1620						
	5513LXXX-0075/5514LXXX-0107								330-1610/330-4210		
	5513LXXX-0075/5514LXXX-0312				330-1620						
	5293LXXX-XXXX/5422BXXX-0107								330-1610/330-4210		
	5293LXXX-XXXX/5422BXXX-0312				330-1620						
NODANIO	6575LX03-0075/6656LX03-0112	330-1020									
NORMUS	6575LX03-0075/6656LX03-0107	330-2010									
	6442LXXX-0313/6211LXXX-0312	330-2020	330-1220	330-1420							
	6442LXXX-0313/6211LXXX-0107					330-2010/330-4110	330-1210	330-1410		330-1510	
ADMITTIN	6441LXXX-0313/6211LXXX-0312	330-2020	330-1220	330-1420							
ARKITEKT	6441LXXX-0313/6211LXXX-0107					330-2010/330-4110	330-1210	330-1410		330-1510	
	6623LXXX-0838/4221LXXX-0112	330-1020									
	6623LXXX-0838/4221LXXX-0107	330-2010									
	5032BX03-0585/5033BX03-0436	330-1020									
SINGLE WC	5032BX03-0096/5033BX03-0445					330-2010/330-4110	330-1210				
PANS	5161BX03-0585/5162BX03-0312	330-1020									
	5161BX03-0096/5162BX03-0107					330-2010/330-4110	330-1210				

[•] Eczacıbaşı Building Materials Co. reserves the right to make technical modifications and alter colors without prior notice.

Flushers compatible with WC pans

		FOR WC PANS				
	PRODUCT CODE	310-1511	310-1531	310-3210		
	4328	•		•		
WATER JEWELS	4464	•		•		
ADIA	4465	•		•		
ARIA	5802 5671	•		•		
METROPOLE	5678	•		•		
	5674	•		•		
	5676	•		•		
	5138	•		•		
NEST	5173	•				
	5176	•		•		
	4393	•		•		
SHIFT	4392	•		•		
OFDENIADA	4379	•	•			
SERENADA	4164	•		•		
D-LIGHT	5911 5910	•		•		
	5318	•		•		
	5319	•		•		
	5369	•		•		
050	5956	•		•		
S50	5955	•		•		
	5304	•		•		
	5323	•		•		
	5320	•		•		
	5785	•		•		
ZENTRUM	5795	•		•		
	5788		•			
	5505 5507	•		•		
S20	5506	•		•		
020	5520	•		•		
	5298	•		•		
	6858		•			
	6888		•			
NORMUS	6859		•			
IVOITIVIOS	6860		•			
	6855	•		•		
	5091	•		•		
	6105	•		•		
ARKİTEKT	6107 6875	•	•	•		
AHNILINI	6553		•			
	6995	•	,	•		
	4448	•		•		
	5693	•		•		
	4449	•		•		
	5985		•			
	4337	•		•		
	5247	•		•		
SINGLE WC PANS	5248	•		•		
	5160	•		•		
	5648 5216	•		•		
	5216 6270	•		•		
	5384	•		•		
	4305	•		•		
	5030	•		•		
CHILDREN PRODUCT	6047		•			
	5810	•				
	5811	•				
SPECIAL	5812	•		•		
NEEDS	5813	•		•		
	5814		•			
	5815		•			

[•] Eczacıbaşı Building Materials Co. reserves the right to make technical modifications and alter colors without prior notice.



Flushers compatible with squatting pans

		EXPOSED			
	SQUATTING PAN PRODUCT CODE	310-1521	310-1540		
ADVITEVE	6814	•			
	5950-0054	•			
ARKITEKT	5951-0053		•		
	5951-0054	•			

[•] Eczacıbaşı Building Materials Co. reserves the right to make technical modifications and alter colors without prior notice.



Flushers compatible with urinals

		2-4 L FLUSHING				1 L FLUSHING			
		PRESS	PRESSURIZED PHOTOCELL		PRESSURIZED	PHOTOCELL			
		EXPOSED	CONCEALED	EXPOSED	XPOSED CONCEALED		EXPOSED	CONCEALED	
	URINAL CODE	310-2521	310-3310	310-23XX	310-21XX 310-29XX	310-22XX 310-28XX	311-2521	311-21XX 311-29XX	311-22XX 311-28XX
RETRO	5218B003-0199		•		•	•		•	•
	5218B003-6030		•		•	•		•	•
S20	5462BXXX-0198	•		•			•		
	5462BXXX-0199		•		•	•		•	•
	5461BXXX-0199		•		•	•		•	•
ARKİTEKT	6563B003-0198	•		•			•		
	6663B003-0199		•		•	•		•	•
	6201B003-0199		•		•	•		•	•
	6202B003-0198	•		•			•		
	4017B003-0309		•		•	•		•	•
	4017B003-6034		•		•	•		•	•

[•] Eczacıbaşı Building Materials Co. reserves the right to make technical modifications and alter colors without prior notice.



Special needs equipments compatible with products

		SPECIAL NEEDS EQUIPMENTS							
	PRODUCTE CODE	320-1010 320-3010 320-3011	320-1020 320-3012	320-1030 320-3013	320-1060 320-3014	320-1131	320-4020	320-4021	320-4022
WASHBASINS	6147	•	•			•			
	5291	•	•			•			
	5681	•	•				•		
	5684	•	•						•
	5289	•	•						
	5966	•	•			•		•	
	5293 / 5422			•	•				
	5421			•	•				
	5298			•	•				
	5810			•	•				
	5811			•	•				
WC PANS	5812			•	•				
WU PANS	5813			•	•				
	5814			•	•				
	5815			•	•				
	5816			•	•				
	5817			•	•				
	5818			•	•				

[•] Eczacıbaşı Building Materials Co. reserves the right to make technical modifications and alter colors without prior notice.